India March 21, 2024 - 12:50 AM

Neutral (no change)

Building Materials

Birla Opus: Channel check highlights

- Birla Opus has priced its products at par with other challenger brands and stepped up its aggression in dealer onboarding as well as focus on influencers.
- Our channel check shows that Birla Opus aims to aggressively add more contractors in key markets & stepped-up sampling activities at painter level.
- Retain cautious stance on the sector as Grasim can disrupt pricing discipline, necessitating higher ad spending by its peers, limiting margin expansion.

Products priced at c.5% discount to APNT but similar to other peers

 In the past, paint majors have largely kept pricing at a similar level, taking price hikes/cuts in tandem with the industry (Fig. 3). Birla Opus is launching products at a 5% discount to Asian Paints or APNT (like other incumbents) in most categories barring its luxury range, which is priced in tandem with the industry (APNT expected to cut prices by 3-5% in Apr 2024F). In addition, as a launch offer, it is also offering a 10% additional quantity in water-based products to its customers.

Building optimism at the dealer level

 Our channel check indicates that Birla Opus' sales representatives are promising a more conducive environment for its dealers – offering better transparency and a rewarding loyalty program. Additionally, its dealers can also avail financing via Aditya Birla Capital. At its launch event, it announced free tinting machines for dealers, which are 40% smaller in footprint compared to the incumbents' tinting machines.

Aggressive sampling initiatives at the painter level

 At its launch event, Birla Opus had announced that 300k influencers were onboarded to its influencer platform. Our channel check indicates that Birla Opus has stepped up aggression in the sampling of its products by launching a 1-litre pouch, which is given to painters/influencers for free to sample the product, which is aimed at increasing the offtake as well as testing its quality.

Targets a strong position in metro/tier 1-2 markets

 Our channel check indicates that Birla Opus will aim at garnering a strong market share in metros and tier 1-2 markets, where the incumbent, Asian Paints, has a strong share (c.70%, as per channel check). Rs100bn guidance for FY27F-end translates into a 10% market share (refer Fig. 5 & 6) which will be through gains from unorganized players and incumbents. Grasim raised Rs12.5bn from International Finance Corporation (IFC) by issuing non-convertible debentures or NCDs on 19 Mar 2024.

Retain our cautious stance on the industry

• The aggression by Birla Opus in pricing its products, dealer onboarding and sampling at the influencer level should lead to a gradual market share loss for the incumbents. While it would be premature to call out the success of Birla Opus, we believe the industry has become less attractive and hence, we reiterate our cautious stance on the sector, with a REDUCE rating on Asian Paints and Kansai Nerolac Paints and a HOLD rating on Berger Paints.

Figure 1: Dealer price list – summary			
Product SKU (Rs/10L)	Birla Opus	Asian Paints	Difference (%)
Enamel- Premium Category	1,918-2,439	2,018-2,567	5-6
Interior			
Luxury	4,743	4,743	0
Premium	2,475	2,605	5
Economy	606	592-617	2
Exterior			
Premium	2,430	2,557	5
Economy	1,140-1,483	1,200-1,561	5
Water Proofing	2,280	2,400	5
Wood Primer	1,635-1,722	1,721-1,812	5
Metal Primer	2,190-2,289	2,520-3,041	5-13
		SOURCE:	INCRED RESEARCH

Research Analyst(s)

Rohan KALLE T (91) 22 4161 1561 E rohan.kalle@incredresearch.com Nishant BAGRECHA T (91) 22 4161 1564 E nishant.bagrecha@incredresearch.com

Birla Opus: Channel check highlights

Birla Opus is pricing its products c.15% below that of Asian Paints \blacktriangleright

- In the past, paint majors have largely kept pricing at a similar level, taking price hikes/cuts in tandem with the industry (Fig. 3), which is largely led by APNT.
- Birla Opus is launching its products at a 5% discount to that of Asian Paints (but largely like other peers) in most categories barring its luxury range, which is priced in tandem with the industry (channel check indicates possibility of a c.3-5% cut in pricing by Asian Paints in Apr 2024F).
- In addition, as a launch offer, Birla Opus is also offering a 10% additional quantity in water-based products to its customers. The effective discount vs. the industry is around 15%.

Figure 2: Dealer price list			
Product	Asian Paints	Birla Opus	Difference (%)
Enamels			
Premium Category (Rs/10L)			
Sparkle Gloss White	2,180	2,052	-5.9%
Sparkle Gloss- Shades Group A	2,018	1,918	-5.0%
Sparkle Gloss- Shades Group B	2,254	2,142	-5.0%
Sparkle Stain- White	2,567	2,439	-5.0%
Sparkle Stain- Shades (Per ltr)	261	248	-5.0%
Interior coatings			
Luxury Category (Rs/10L)			
White	4,743	4,743	0.0%
Premium (Rs/10L)			
White	2,605	2,475	-5.0%
Economy (Rs/10kg)			
Distemper-Pastel/mid-tone	617	606	-1.8%
Distemper- White	592	606	2.4%
Exterior coatings			
Premium (Rs/10L)			
White	2,557	2,430	-5.0%
Economy (Rs/10L)			
White (power bright shine)	1,561	1,483	-5.0%
Tintable white (style power fit)	1,200	1,140	-5.0%
Waterproofing	· · · · · · · · · · · · · · · · · · ·		
Damp Proof- White (Rs/10L)	2,400	2,280	-5.0%
Crackseal (per kg)	287	273	-4.9%
		SOURCE	INCRED RESEARCH



Anecdotes from the industry

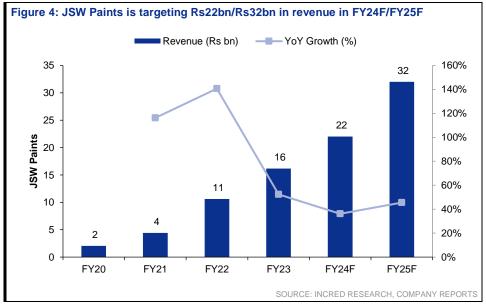
Asian Paints >

The following are the highlights from a TV interview with Mr. Amit Syngle, CEO & MD of Asian Paints in Feb 2024:

- Asian Paints is targeting Rs1,000bn in revenue over the next decade, led by product expansion and a higher focus on both mass and luxury segments.
- Services offerings are expected to reach 10% of sales in the future. Industrial business is expected to grow from 4-5% of sales currently to 7-8% of sales in the future.
- The focus on backward integration will remain strong. 12% of the total revenue currently comes from new and innovative products.
- The EBITDA margin is expected to remain in the 18-20% range in the future, with savings reinvested into brand-building initiatives.

JSW Paints >

- JSW Paints launched its products in 2019. By the end of FY20, it clocked Rs2bn in sales, which is expected to grow to Rs22bn by the end of FY24F, achieving EBITDA-level breakeven.
- The share of new products to revenue is currently at 15% for JSW Paints, which is expected to remain in the 10-15% range in the near term. 60-65% of JSW Paints' overall revenue comes from the decorative paint segment currently.
- JSW Paints aims to expand its new products and finishes across segments. The company expects the mix of decorative products to touch 75% gradually.
- The company currently operates two plants with a capacity of 210mLpa.
- Management is targeting Rs32bn/Rs50bn in revenue in FY25F/26F, respectively. Evey year it adds c.2,000 dealers to its network.



Asian Paints targets Rs1,000bn in revenue over the next decade.

JSW Paints has set a target of Rs32bn/Rs50bn in revenue by FY25F/FY26F, respectively. Birla Opus targets EBITDA-level breakeven at Rs100bn in sales over the next three years.

Birla Opus >

The 5D strategy outlined during the launch event on 22 Feb 2024:

- **Design:** 145 products across six categories (1,200 stock-keeping units or SKUs) have been planned, which includes waterproofing, enamel-based paints and wood finishes. Consumers will be offered 2,300+ tintable colours. Management believes the company's products will set new benchmarks. 95% of the contractors/painters ranked Birla Opus as No.1, as per management.
- **Develop:** All its six facilities have the best-in-class features with the latest, high-capacity machines. Storage and warehousing have also been automated. Its demand planning tool will capture data from 6,000 towns and integrate with manufacturing.
- **Distribution:** Starting from mid-March 2024, its products will be launched in Punjab, Tamil Nadu and Haryana, after which they will be extended pan-India. The paint products will be available in all markets with a population above 50k. Dealers will be given a free tinting machine (40% smaller footprint) which is connected via Internet of Things or IoT to Birla's manufacturing backend. The company's focus will be to improve the working capital efficiency for its dealers. The warehousing network is being bolstered (150 targeted). Financing options will be given via its financial arm Aditya Birla Capital. Dealers will be given a technologically superior experience via app, with things like analytics built in for them.
- Disrupt: For the influencer 300k painters and contractors have signed up. Now, it is the second-largest influencer network (even before launch); Udaan
 Partnership program which allows contractors to showcase work and drive more business; Loyalty program with instant redemption and better than industry rewards. Learning centres are also being established to educate the influencer network.
- **Delight:** Birla Opus is taking a series of industry first steps:1) Opus paint studios in 11 cities and Opus galleries across 300 markets. 2) Track-and-trace system to allow end-to-end traceability of its products. 3) Will set new standards in assurances Will offer an additional year of warranty on water-based enamels and wood-based products. 4) Digital experience with artificial intelligence or AI-enhanced tools to help select paints. 5) Paint craft services (company- operated) and 6) Extra 10% quantity in for most water-based paint products.
- Management is targeting breakeven at a revenue of Rs100bn within three years of operations.
- Manufacturing facilities have been planned so that the products can reach pan-India. Ludhiana, Panipat and Cheyyar plants have commenced operations. The fourth and fifth plant will start in 1Q/2Q-FY25F, respectively, and the last facility will be ready by the end of FY25F. The company also has the option to increase its capacity by 500mLpa at a lower cost in the future.

Figure 5: We expect unorga between FY23-FY27F	inized players to po	st slowe	er growth	Figure 6:losing 5.1% m lose 4.9% to make way for		nized p	layers
Decorative segment (Rs bn)	FY23	FY27F	CAGR (%)	Market share (%)	FY23	FY27F	Change (%)
Asian Paints (S)	269	420	12%	Asian Paints (S)	43%	42%	-1.4%
Berger Paints (S)	76	100	7%	Berger Paints (S)	12%	10%	-2.3%
Kansai Nerolac (S)	41	50	5%	Kansai Nerolac (S)	7%	5%	-1.6%
Akzo Nobel	23	29	6%	Akzo Nobel	4%	3%	-0.8%
Indigo Paints	10	14	9%	Indigo Paints	2%	1%	-0.2%
JSW*	10	30	33%	JSW	2%	3%	1.4%
Shalimaar Paints	5	8	14%	Shalimaar Paints	1%	1%	0.0%
Grasim	-	100		Grasim	0%	10%	10.0%
Organized players	433	751	15%	Organized players share	70%	75%	5.1%
Unorganized players	187	249	7%	Unorganized players share	30%	25%	-5.1%
Total Domestic Decorative Market	620	1,000	13%				
	SOURCE: INCRED RESEARC		NY REPORTS		SOURCE: INCRED RESEAR	CH, COMP	ANY REPORTS

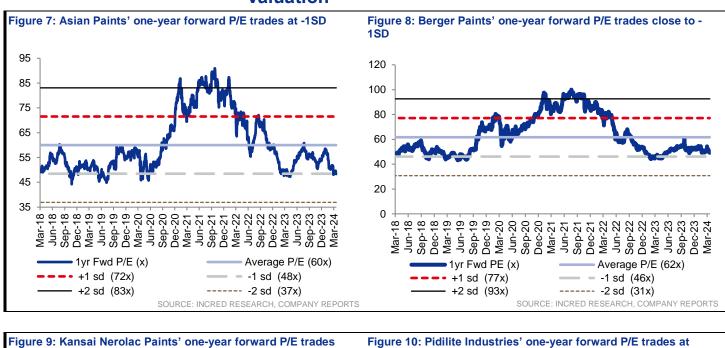
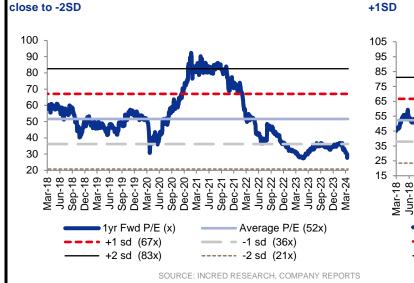
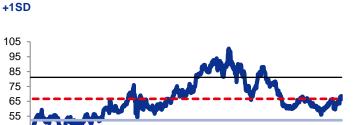


Figure 9: Kansai Nerolac Paints' one-year forward P/E trades





Jun-20 Sep-20 Dec-20 Mar-21

Jun-21

Dec-21 Jun-22

٨ar

----- -2 sd (23x)

Sep

Dec-22 Mar-23 Jun-23

Average P/E (52x)

Sep-23

-23

Var

Sep-22

- -1 sd (38x)

SOURCE: INCRED RESEARCH, COMPANY REPORTS

Sep-19 Dec-19 Mar-20

- +1 sd (67x)

- +2 sd (81x)

1yr Fwd PE (x)

٨ar

Valuation

DISCLAIMER

This report (including the views and opinions expressed therein, and the information comprised therein) has been prepared by Incred Research Services Private Ltd.(formerly known as Earnest Innovation Partners Private Limited) (hereinafter referred to as "IRSPL"). IRSPL is registered with SEBI as a Research Analyst vide Registration No. INH000011024. Pursuant to a trademark agreement, IRSPL has adopted "Incred Equities" as its trademark for use in this report.

The term "IRSPL" shall, unless the context otherwise requires, mean IRSPL and its affiliates, subsidiaries and related companies. This report is not directed or intended for distribution to or use by any person or entity resident in a state, country or any jurisdiction, where such distribution, publication, availability or use would be contrary to law, regulation or which would subject IRSPL and its affiliates/group companies to registration or licensing requirements within such jurisdictions.

This report is being supplied to you strictly on the basis that it will remain confidential. No part of this report may be (i) copied, photocopied, duplicated, stored or reproduced in any form by any means; or (ii) redistributed or passed on, directly or indirectly, to any other person in whole or in part, for any purpose without the prior written consent of IRSPL.

The information contained in this report is prepared from data believed to be correct and reliable at the time of issue of this report.

IRSPL is not required to issue regular reports on the subject matter of this report at any frequency and it may cease to do so or change the periodicity of reports at any time. IRSPL is not under any obligation to update this report in the event of a material change to the information contained in this report. IRSPL has not any and will not accept any, obligation to (i) check or ensure that the contents of this report remain current, reliable or relevant; (ii) ensure that the content of this report constitutes all the information a prospective investor may require; (iii) ensure the adequacy, accuracy, completeness, reliability or fairness of any views, opinions and information, and accordingly, IRSPL and its affiliates/group companies (and their respective directors, associates, connected persons and/or employees) shall not be liable in any manner whatsoever for any consequences (including but not limited to any direct, indirect or consequential losses, loss of profits and damages) of any reliance thereon or usage thereof.

Unless otherwise specified, this report is based upon reasonable sources. Such sources will, unless otherwise specified, for market data, be market data and prices available from the main stock exchange or market where the relevant security is listed, or, where appropriate, any other market. Information on the accounts and business of company(ies) will generally be based on published statements of the company(ies), information disseminated by regulatory information services, other publicly available information and information resulting from our research. Whilst every effort is made to ensure that statements of facts made in this report are accurate, all estimates, projections, forecasts, expressions of opinion and other subjective judgments contained in this report are based on assumptions considered to be reasonable as of the date of the document in which they are contained and must not be construed as a representation that the matters referred to therein will occur. Past performance is not a reliable indicator of future performance. The value of investments may go down as well as up and those investing may, depending on the investments in question, lose more than the initial investment. No report shall constitute an offer or an invitation by or on behalf of IRSPL and its affiliates/group companies to any person to buy or sell any investments.

The opinions expressed are based on information which are believed to be accurate and complete and obtained through reliable public or other nonconfidential sources at the time made. (Information barriers and other arrangements may be established where necessary to prevent conflicts of interests arising. However, the analyst(s) may receive compensation that is based on his/their coverage of company(ies) in the performance of his/their duties or the performance of his/their recommendations. In reviewing this report, an investor should be aware that any or all of the foregoing, among other things, may give rise to real or potential conflicts of interest. Additional information is, subject to the duties of confidentiality, available on request. The report is not a "prospectus" as defined under Indian Law, including the Companies Act, 2013, and is not, and shall not be, approved by, or filed or registered with, any Indian regulator, including any Registrar of Companies in India, SEBI, any Indian stock exchange, or the Reserve Bank of India. No offer, or invitation to offer, or solicitation of subscription with respect to any such securities listed or proposed to be listed in India is being made, or intended to be made, to the public, or to any member or section of the public in India, through or pursuant to this report.

The research analysts, strategists or economists principally responsible for the preparation of this research report are segregated from the other activities of IRSPL. Information barriers and other arrangements have been established, as required, to prevent any conflicts of interests.

The research analysts, strategists or economists principally responsible for the preparation of this research report are segregated from the other activities of IRSPL. Information barriers and other arrangements have been established, as required, to prevent any conflicts of interests.

IRSPL may have issued other reports (based on technical analysis, event specific, short term views etc.) that are inconsistent with and reach different conclusion from the information presented in this report.

Holding of Analysts/Relatives of Analysts, IRSPL and Associates of IRSPL in the covered securities, as on the date of publishing of this report

InCred Equities

Construction and Materials | India Building Materials | March 21, 2024

	Analyst/ Relative	Entity/ Associates
any financial interests in the company covered in this report (subject company) and nature of such financial interest	NO	NO
actual/beneficial ownership of 1% or more in securities of the subject company at the end of the month immediately preceding the date of publication of the research report or date of the public appearance;	NO	NO
any other material conflict of interest at the time of publication of the research report or at the time of public appearance	NO	NO
received any compensation from the subject company in the past twelve months for investment banking or merchant banking or brokerage services or investment advisory or depository or distribution from the subject company in the last twelve months for products/services other than investment banking or merchant banking or broker- age services or investment advisory or depository or distribution from the subject company in the last twelve months	NO	NO
managed or co-managed public offering of securities for the subject company in the last twelve months	NO	NO
received any compensation or other benefits from the subject company or third party in connection with the research report	NO	NO
served as an officer, director or employee of the subject company	NO	NO
been engaged in market making activity for the subject company	NO	NO

Analyst declaration

- The analyst responsible for the production of this report hereby certifies that the views expressed herein accurately and exclusively reflect his or her personal views and opinions about any and all of the issuers or securities analysed in this report and were prepared independently and autonomously in an unbiased manner.
- No part of the compensation of the analyst(s) was, is, or will be directly or indirectly related to the inclusion of specific recommendations(s) or view(s) in this report or based any specific investment banking transaction.
- The analyst(s) has(have) not had any serious disciplinary action taken against him/her(them).
- The analyst, strategist, or economist does not have any material conflict of interest at the time of publication of this report.
- The analyst(s) has(have) received compensation based upon various factors, including quality, accuracy and value of research, overall firm performance, client feedback and competitive factors.

IRSPL and/or its affiliates and/or its Directors/employees may own or have positions in securities of the company(ies) covered in this report or any securities related thereto and may from time to time add to or dispose of, or may be materially interested in, any such securities.

IRSPL and/or its affiliates and/or its Directors/employees may do and seek to do business with the company(ies) covered in this research report and may from time to time (a) buy/sell the securities covered in this report, from time to time and/or (b) act as market maker or have assumed an underwriting commitment in securities of such company(ies), and/or (c) may sell them to or buy them from customers on a principal basis and/or (d) may also perform or seek to perform significant investment banking, advisory, underwriting or placement services for or relating to such company(ies) and/or (e) solicit such investment, advisory or other services from any entity mentioned in thisreport and/or (f) act as a lender/borrower to such company and may earn brokerage or other compensation. However, Analysts are forbidden to acquire, on their own account or hold securities (physical or uncertificated, including derivatives) of companies in respect of which they are compiling and producing financial recommendations or in the result of which they play a key part.