

# India

### Neutral (no change)

### **Highlighted Companies**

Ajanta Pharma Ltd
ADD, TP Rs2800, Rs2995 close
A play on branded generics.

Aurobindo Pharma ADD, TP Rs1610, Rs1503 close Top-notch generics player.

Zydus Lifesciences
ADD, TP Rs1434, Rs1188 close
A play on the US generics market.

### **Summary Valuation Metrics**

Summary valuation metrics			
P/E (x)	Mar24-A	Mar25-F	Mar26-F
Ajanta Pharma Ltd	47.01	38.6	32.86
Aurobindo Pharma	27.76	21.99	17.91
Zydus Lifesciences	31.33	25.76	23.32
P/BV (x)	Mar24-A	Mar25-F	Mar26-F
Ajanta Pharma Ltd	10.76	10.59	9.26
Aurobindo Pharma	2.95	2.63	2.32
Zydus Lifesciences	6.06	5.06	4.26
Dividend Yield	Mar24-A	Mar25-F	Mar26-F
Ajanta Pharma Ltd	1.7%	1.67%	1.67%
Aurobindo Pharma	0.4%	0.47%	0.53%
Zydus Lifesciences	0.59%	0.59%	0.59%

### Research Analyst(s)



### **Praful BOHRA**

T (91) 22 4161 1552

E praful.bohra@incredresearch.com

### **Yogesh SONI**

T (91) 8850099267

E yogesh.soni@incredresearch.com

# **Pharmaceuticals**

# 1QFY25 results review

- 1QFY25 results/outlook were overall strong. Downgrades on Torrent Pharma (to HOLD) and Ipca Labs (to REDUCE) were more on the risk-reward ratio.
- Strong US business, and steady India & margin tailwinds should continue to drive the outperformance. The CDMO segment could be a dark horse.
- ADD ratings: Ajanta Pharma, Aurobindo Pharma, Divi's Labs, Lupin, and Zydus Lifesciences. REDUCE ratings: Gland Pharma, Laurus Labs, and Ipca Labs.

# Strong start to FY25

The 1QFY25 earnings report card was in line-to-better for our coverage universe, with only two misses and two downgrades. Our coverage companies' revenue grew by 11.7% YoY and 5% QoQ while the margins expanded by 240bp sequentially and YoY. Except for Gland Pharma and Laurus Laboratories (both REDUCE-rated), the performance of our coverage companies was in line or above our estimates. Our broader thesis on the coverage universe remains intact, with the US business largely holding up its strong momentum, reduced raw material prices leading to improved gross margin & sustenance of operating margin, and the domestic business recovery on the cards in FY25F.

# New launches & stable price erosion in US sustains positive outlook

During 1QFY25, our coverage universe's US revenue grew by 12.6% YoY (7.6% QoQ) led by new launches, stable price erosion as well as gRevlimid sales. While gMirabegron was a significant product launch in 1Q, benefitting Lupin and Zydus Lifesciences big time, the other US generics-driven companies witnessed gRevlimid-driven growth. We understand that gMirabegron may not see a typical generic competition post 180-day marketing exclusivity while gRevlimid should contribute higher than what it did in FY24. The price erosion during 1Q was in mid-high single digits and is believed to remain stable for the next three-to-four quarters due to continuance of drug shortage. Our coverage companies have given guidance of a high single-digit to double-digit growth in the US market for FY25F.

### Lower input costs – key lever for margin improvement

During 1QFY25, our coverage universe's gross margin and EBITDA margin witnessed healthy improvement (on an average 100bp YoY /50bp QoQ growth in gross margin and 100bp YoY/QoQ rise in the EBITDA margin), mostly led by benign raw material prices. Going ahead, raw material prices are expected to remain stable at the current levels which, we believe, should keep the gross and EBITDA margins buoyant at the current levels.

### Hits and misses

Post 1QFY25, we have two downgrades - Ipca Laboratories' rating to REDUCE (from ADD) and Torrent Pharma's rating to HOLD (from ADD) - due to adverse risk-reward ratios and valuations (Ipca Laboratories trading at +2SD). Enthused by the strong earnings as well as positive outlook, we continue to maintain our high-conviction ADD rating on Ajanta Pharma, Aurobindo Pharma, and Zydus Lifesciences. In the CDMO space, while we are optimistic on Divi's Laboratories due to a pick-up in the custom synthesis or CS business and order inflow due to the ongoing speculation regarding the Biosecure Act, we maintain our negative stance on Laurus Laboratories and Gland Pharma due to earnings miss & soft management commentary. We maintain our HOLD rating on Cipla, Dr. Reddy's Laboratories and Sun Pharmaceutical Industries due to the delay in key launches/lack of product visibility /moderate earnings, respectively. Conversely, we continue our ADD rating on Lupin on account of its strong US market growth backed by new launches & margin expansion.

### Sector outlook

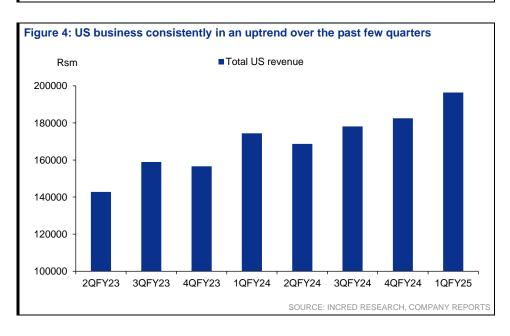
We remain broadly optimistic on the sector and expect the outperformance to largely continue, with the momentum sustaining in India/US markets as well as on the margins front. We prefer stocks having earnings momentum likely staying strong in the medium term. We remain bullish on Aurobindo Pharma, Ajanta Pharma, Lupin and Zydus Lifesciences, while Divi's Laboratories can be a dark horse with optionality from the Biosecure Act.



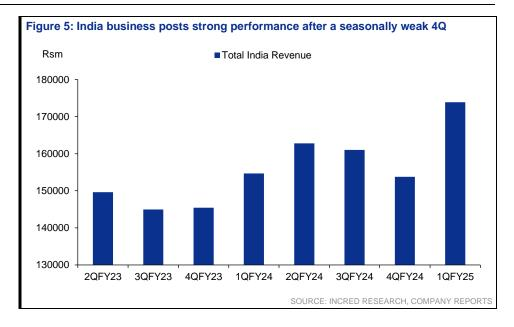
Company	Speaker	Comments
Ajanta Pharma	Mr Yogesh Agrawal - MD	"Price erosion is stable. It remains to be in high-single digits. There are no aggressive price erosions or any kind of things up there. So, for now, I think the market seems to have stabilized quite well."
Alkem Labs	Mr Vikas Gupta - CEO	"The US generics are seeing a single-digit price erosion, and the trend continues even for this quarter. So, we are seeing that kind of price erosion in our US businesses."
Aurobindo Pharma	Mr Yugandhar Puvvala - CEO Eugia Pharma	"The price erosion is in low single digits."
Cipla	Mr Ashish Adukia - Global CFO	"Going forward, I don't we don't think that it will be touching double digit."
Ipca Labs	Mr Ajit Kumar Jain - MD & CEO	"Erosions are now very limited. Price erosion was there, but now it's very, very limited. Now it's not maybe 2%, 3% here and there, but price erosion trend has stopped now."
Lupin	Ms Vinita Gupta - CEO	"It's (sic. base price erosion) a mid-single digit price erosion."
Torrent Pharma	Mr Sanjay Gupta - Executive Director	"So (sic. price erosion), similar to previous quarters, I would say mid-single digit type of price erosion continues and now we are able to compensate for it by increased market share and some small launches here and there."
		SOURCE: INCRED RESEARCH, COMPANY REPORT

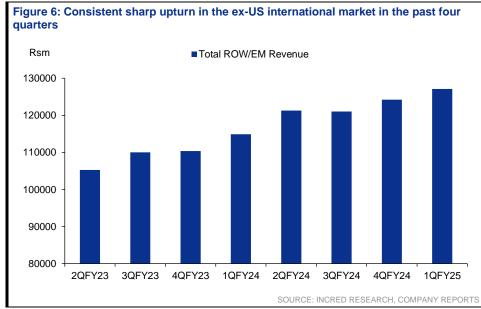
Figure 2: Benign raw material costs led to an improvement in gross margin, and they are likely to continue in medium term			
Company	Speaker	Comments	
Aurobindo Pharma	Mr. S. Subramanian - CFO	"The raw material costs continued to be at benign levels and are in line with the previous quarter, supporting our gross margins."	
Alkem Labs	Mr Vikas Gupta - CEO	"We are committed to maximizing our EBITDA margin by carefully managing our product mix, controlling costs and taking advantage of the favourable raw material pricing environment."  "So I see the API pricing remaining more or less stable now. So, I'm not foreseeing any significant change in the API environment."	
lpca Labs	Mr Ajit Kumar Jain - MD & CEO	"And I would say that input costs are also not moving up to that extent. There is a marginal improvement here and there in solvents and others, but by and large margin your material costs are also very stable."	
		SOURCE: INCRED RESEARCH, COMPANY REPORTS	

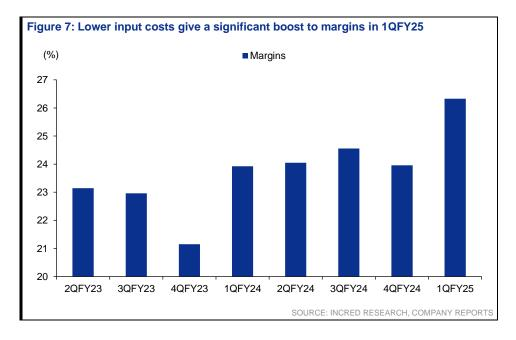
r iguiro di di documungini		A margin improvement due to lower			Changes	
	Gross Margin					
		YoY (bp)	QoQ (bp)		YoY (bp)	QoQ (bp)
Ajanta Pharma	76.6%	128	169	28.9%	228	245
Alkem Labs	64.5%	490	223	20.1%	696	638
Cipla	67.2%	258	50	25.6%	203	428
Divi's Labs	59.7%	-158	-111	29.4%	102	-237
Dr. Reddy's Labs	60.4%	170	183	27.7%	-262	228
Gland Pharma	59.7%	-278	-127	18.9%	-546	-447
Laurus Labs	55.1%	448	522	14.3%	22	-245
Lupin	68.8%	445	57	24.3%	1018	422
Torrent Pharma	75.7%	81	46	31.6%	109	-55
Ipca Labs	69.2%	171	299	18.8%	-61	293
Aurobindo Pharma	59.4%	544	-23	21.4%	460	-85
Zydus Lifesciences	74.4%	720	357	33.6%	413	411
Sun Pharmaceutical Industries	78.9%	195	-128	28.9%	103	311
			SOURC	E: INCRED RESEAR	CH, COMPAN	Y REPORTS













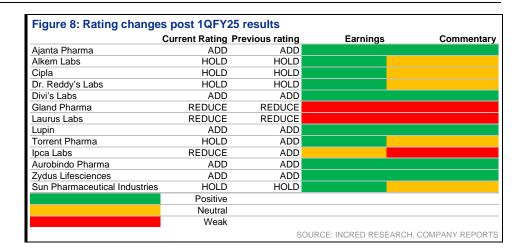


Figure 9: Earnings revision summary	y post 1QFY25 results	
	FY25F	FY26F
Ajanta Pharma	4.6%	8.1%
Alkem Labs	5.2%	3.4%
Cipla	3.9%	2.3%
Divi's Labs	-	-
Dr. Reddy's Labs	2.9%	0.8%
Gland Pharma	-	7.0%
Laurus Labs	-33.1%	-15.6%
Lupin	11.4%	15.0%
Torrent Pharma	-1.4%	-0.3%
Ipca Labs	-2.0%	1.0%
Aurobindo Pharma	-	-
Zydus Lifesciences	4.0%	9.0%
Sun Pharmaceutical Industries	-	-1.0%
	SOURCE: INCRED RESEARC	CH, COMPANY REPORTS



Healthcare | India Pharmaceuticals | August 18, 2024

### **DISCLAIMER**

This report (including the views and opinions expressed therein, and the information comprised therein) has been prepared by Incred Research Services Private Ltd. (formerly known as Earnest Innovation Partners Private Limited) (hereinafter referred to as "IRSPL"). IRSPL is registered with SEBI as a Research Analyst vide Registration No. INH000011024. Pursuant to a trademark agreement, IRSPL has adopted "Incred Equities" as its trademark for use in this report.

The term "IRSPL" shall, unless the context otherwise requires, mean IRSPL and its affiliates, subsidiaries and related companies. This report is not directed or intended for distribution to or use by any person or entity resident in a state, country or any jurisdiction, where such distribution, publication, availability or use would be contrary to law, regulation or which would subject IRSPL and its affiliates/group companies to registration or licensing requirements within such jurisdictions.

This report is being supplied to you strictly on the basis that it will remain confidential. No part of this report may be (i) copied, photocopied, duplicated, stored or reproduced in any form by any means; or (ii) redistributed or passed on, directly or indirectly, to any other person in whole or in part, for any purpose without the prior written consent of IRSPL.

The information contained in this report is prepared from data believed to be correct and reliable at the time of issue of this report.

IRSPL is not required to issue regular reports on the subject matter of this report at any frequency and it may cease to do so or change the periodicity of reports at any time. IRSPL is not under any obligation to update this report in the event of a material change to the information contained in this report. IRSPL has not any and will not accept any, obligation to (i) check or ensure that the contents of this report remain current, reliable or relevant; (ii) ensure that the content of this report constitutes all the information a prospective investor may require; (iii) ensure the adequacy, accuracy, completeness, reliability or fairness of any views, opinions and information, and accordingly, IRSPL and its affiliates/group companies (and their respective directors, associates, connected persons and/or employees) shall not be liable in any manner whatsoever for any consequences (including but not limited to any direct, indirect or consequential losses, loss of profits and damages) of any reliance thereon or usage thereof.

Unless otherwise specified, this report is based upon reasonable sources. Such sources will, unless otherwise specified, for market data, be market data and prices available from the main stock exchange or market where the relevant security is listed, or, where appropriate, any other market. Information on the accounts and business of company(ies) will generally be based on published statements of the company(ies), information disseminated by regulatory information services, other publicly available information and information resulting from our research. While every effort is made to ensure that statements of facts made in this report are accurate, all estimates, projections, forecasts, expressions of opinion and other subjective judgments contained in this report are based on assumptions considered to be reasonable as of the date of the document in which they are contained and must not be construed as a representation that the matters referred to therein will occur. Past performance is not a reliable indicator of future performance. The value of investments may go down as well as up and those investing may, depending on the investments in question, lose more than the initial investment. No report shall constitute an offer or an invitation by or on behalf of IRSPL and its affiliates/group companies to any person to buy or sell any investments.

The opinions expressed are based on information which is believed to be accurate and complete and obtained through reliable public or other non-confidential sources at the time made (information barriers and other arrangements may be established, where necessary, to prevent conflicts of interests arising. However, the analyst(s) may receive compensation that is based on his/their coverage of company(ies) in the performance of his/their duties or the performance of his/their recommendations. In reviewing this report, an investor should be aware that any or all of the foregoing, among other things, may give rise to real or potential conflicts of interest. Additional information is, subject to the duties of confidentiality, available on request. The report is not a "prospectus" as defined under Indian Law, including the Companies Act, 2013, and is not, and shall not be, approved by, or filed or registered with, any Indian regulator, including any Registrar of Companies in India, SEBI, any Indian stock exchange, or the Reserve Bank of India. No offer, or invitation to offer, or solicitation of subscription with respect to any such securities listed or proposed to be listed in India is being made, or intended to be made, to the public, or to any member or section of the public in India, through or pursuant to this report.

The research analysts, strategists or economists principally responsible for the preparation of this research report are segregated from the other activities of IRSPL. Information barriers and other arrangements have been established, as required, to prevent any conflicts of interests.

The research analysts, strategists or economists principally responsible for the preparation of this research report are segregated from the other activities of IRSPL. Information barriers and other arrangements have been established, as required, to prevent any conflicts of interests.

IRSPL may have issued other reports (based on technical analysis, event specific, short-term views, etc.) that are inconsistent with and reach a different conclusion from the information presented in this report.

Holding of Analysts/Relatives of Analysts, IRSPL and Associates of IRSPL in the covered securities, as on the date of publishing of this report

Research Analyst or his/her relative(s) or InCred Research Services Private Limited or our associate may have any financial interest in the subject company.

Research Analyst or his/her relatives or InCred Research Services Limited or our associates may have actual or beneficial ownership of 1% or more securities of the subject company(ies) at the end of the month immediately preceding the date of publication of the Research Report.

Research Analyst or his/her relative or InCred Research Services Private Limited or our associate entities may have any other material conflict of interest at the time of publication of the Research Report.





In the past 12 months, IRSPL or any of its associates may have:

- a) Received any compensation/other benefits from the subject company,
- b) Managed or co-managed public offering of securities for the subject company,
- c) Received compensation for investment banking or merchant banking or brokerage services from the subject company,
- d) Received compensation for products or services other than investment banking or merchant banking or brokerage services from the subject company

We or our associates may have received compensation or other benefits from the subject company(ies) or third party in connection with the research report.

Research Analyst may have served as director, officer, or employee in the subject company.

We or our research analyst may engage in market-making activity of the subject company.

### **Analyst declaration**

- The analyst responsible for the production of this report hereby certifies that the views expressed herein accurately and exclusively reflect his
  or her personal views and opinions about any and all of the issuers or securities analysed in this report and were prepared independently and
  autonomously in an unbiased manner.
- No part of the compensation of the analyst(s) was, is, or will be directly or indirectly related to the inclusion of specific recommendations(s) or view(s) in this report or based on any specific investment banking transaction.
- The analyst(s) has(have) not had any serious disciplinary action taken against him/her(them).
- The analyst, strategist, or economist does not have any material conflict of interest at the time of publication of this report.
- The analyst(s) has(have) received compensation based upon various factors, including quality, accuracy and value of research, overall firm
  performance, client feedback and competitive factors.

IRSPL and/or its affiliates and/or its Directors/employees may own or have positions in securities of the company(ies) covered in this report or any securities related thereto and may from time to time add to or dispose of, or may be materially interested in, any such securities.

IRSPL and/or its affiliates and/or its Directors/employees may do and seek to do business with the company(ies) covered in this research report and may from time to time (a) buy/sell the securities covered in this report, from time to time and/or (b) act as market maker or have assumed an underwriting commitment in securities of such company(ies), and/or (c) may sell them to or buy them from customers on a principal basis and/or (d) may also perform or seek to perform significant investment banking, advisory, underwriting or placement services for or relating to such company(ies) and/or (e) solicit such investment, advisory or other services from any entity mentioned in this report and/or (f) act as a lender/borrower to such company and may earn brokerage or other compensation. However, Analysts are forbidden to acquire, on their own account or hold securities (physical or uncertificated, including derivatives) of companies in respect of which they are compiling and producing financial recommendations or in the result of which they play a key part.

Recommendation	Framework
Stock Ratings	Definition:
Add	The stock's total return is expected to exceed 10% over the next 12 months.
Hold	The stock's total return is expected to be between 0% and positive 10% over the next 12 months.
Reduce	The stock's total return is expected to fall below 0% or more over the next 12 months.
	eturn of a stock is defined as the sum of the: (i) percentage difference between the target price and the current price and (ii) the forward net e stock. Stock price targets have an investment horizon of 12 months.
Sector Ratings	Definition:
Overweight	An Overweight rating means stocks in the sector have, on a market cap-weighted basis, a positive absolute recommendation.
Neutral	A Neutral rating means stocks in the sector have, on a market cap-weighted basis, a neutral absolute recommendation.
Underweight	An Underweight rating means stocks in the sector have, on a market cap-weighted basis, a negative absolute recommendation.
Country Ratings	Definition:
Overweight	An Overweight rating means investors should be positioned with an above-market weight in this country relative to benchmark.
Neutral	A Neutral rating means investors should be positioned with a neutral weight in this country relative to benchmark.
Underweight	An Underweight rating means investors should be positioned with a below-market weight in this country relative to benchmark.