



# India

# **HOLD** (no change)

Sell 7 Consensus ratings\*: Buy 15 Hold 7 Current price: Rs2.314 Rs2.315 Target price: Previous target: Rs2.200 Up/downside: 0.0% InCred Research / Consensus: -2.5% SIEM.NS Reuters: Bloombera: SIFM IN US\$11,147m Market cap: Rs823,920m US\$14.0m Average daily turnover: Rs1031.3m Current shares o/s: 356.1m Free float: 25.0% \*Source: Bloomberg

# Key changes in this note

Marginal tweak in FY22-24F PAT



		Source: B	loomberg
Price performance	1M	ЗМ	12M
Absolute (%)	(5.4)	3.4	39.4
Relative (%)	(8.2)	2.9	13.9

	,
Promoter	75.0
Life Insurance Corporation	6.5

# **Siemens Ltd**

# FY21 annual report highlights

- Siemens' automation/digitalisation push will provide medium-term growth opportunities, backed by strong industrial software portfolio built by the parent.
- Cost control measures supported margins, though imports remain high.
   Liabilities were supported by the Rs2bn held back from the C&S acquisition.
- We reiterate our Hold rating, with a higher TP of Rs2,315.

# Accelerated push to automation/ digitalisation

FY21 saw heightened interest in digitalisation and automation even from small and medium enterprises. The company also saw higher interest in areas such as waste heat recovery, lift irrigation, power evacuation, e-mobility, decarbonisation, and water management addressing business sustainability. FY21 sales (+31% yoy) was aided by 49%/6%/23% yoy growth in products/ service/ projects (two-year FY19-21 CAGR of 2%/10.5%/-6%) and formed 57%/14%/29% of FY21 sales. Domestic/ exports grew at 35%/20% yoy (two-year CAGR of -2%/9%). A clear shift towards the private sector was seen, with a higher share of product business, digital/software business, and services. Siemens AG (parent) intends to transition parts of its software business from largely upfront revenue recognition towards Software as a Service (SaaS) yielding predictable recurring revenues which could impact short growth/margins. Siemens AG spent >€10bn acquiring software companies over the last 15 years and built a strong industrial software portfolio (list attached). Siemens India's digitalisation level is not high now but could be a medium- to long-term opportunity.

# Cost control aided margins; imports remain high

Higher commodity prices and higher traded goods (+81% yoy; forming 30.2% of FY21 sales vs 22%/24% in FY20/FY19) impacted FY21 gross margin (-442bp yoy). Foreign exchange outgo stood at Rs49.8bn (+24% yoy); 38.5% of sales indicating continued higher imports. Net foreign exchange outgo was at 18.6% of FY21 sales vs 11% of sales in FY20. Operating leverage aided EBITDA margin (+122bp yoy) supported by cost control across sub-segments of other expense (-260bp yoy). Cost expenses which saw a high uptick were external software and other IT-related cost (+24% yoy; 1.7% of FY21 sales vs 1.9%/1.1% of sales in FY20/19), packing & forwarding (+95% yoy) and licence fees (+67% yoy; 0.7% of FY21 sales vs 0.6%/0.5% in FY20/19). Net working capital (ex-cash) on days of sales improved to 53 days in FY21 vs 75 in FY19/20. Current liabilities was aided by the Rs2bn held back from the C&S Electric sales consideration of Rs21.6bn for two years.

# **Reiterate Hold**

% held

Increase in private capex and focus on infrastructure should support growth going forward. We reiterate our Hold rating due to higher valuations (47x FY23F P/E) post factoring in strong PAT CAGR of 24% over FY21-24F and growth concerns for its energy segment (48% to FY21 EBIT). We tweak our earnings, roll forward earnings to Mar 2024F and raise our TP to Rs2,315 (42x). Delays in industrial pick-up and margin pressure are downside risks, while better-than-estimated pick-up in order inflows (OI) is an upside risk.

Financial Summary	Sep-20A	Sep-21A	Sep-22F	Sep-23F	Sep-24F
Revenue (Rsm)	96,606	134,226	164,537	189,365	212,763
Operating EBITDA (Rsm)	10,268	15,173	20,757	24,450	27,712
Net Profit (Rsm)	7,927	10,489	14,401	17,372	20,106
Core EPS (Rs)	22.3	29.5	40.5	48.8	56.5
Core EPS Growth	(30.2%)	32.3%	37.3%	20.6%	15.7%
FD Core P/E (x)	103.90	78.52	57.19	47.41	40.96
DPS (Rs)	7.0	7.0	10.0	12.0	14.0
Dividend Yield	0.30%	0.30%	0.43%	0.52%	0.61%
EV/EBITDA (x)	74.65	50.89	36.99	30.91	26.76
P/FCFE (x)	68.82	(72.46)	98.19	50.13	43.00
Net Gearing	(60.2%)	(49.8%)	(49.0%)	(53.4%)	(57.5%)
P/BV (x)	8.68	7.96	7.20	6.46	5.78
ROE	8.6%	10.6%	13.2%	14.4%	14.9%
% Change In Core EPS Estimates			(0.23%)	1.09%	0.31%
InCred Research/Consensus EPS (x)			1.02	1.03	0.98

### SOURCES: INCRED RESEARCH ESTIMATES, COMPANY REPORTS, PRICED AS AT 11 JAN 2022

## Analyst(s)

Major shareholders



### **Sachin MANIAR**

T (91) 22 4161 1545

E sachin.maniar@incredcapital.com

### **Abhishek JOSHI**

T (91) 22 4161 1559

E abhishek.joshi@incredcapital.com





# FY21 annual report highlights

# **Key points from Siemens FY21 annual report**

# Overall outlook

- The company has begun to see heightened interest from customers for digitalisation solutions to enable them to reduce their capital expenditure requirements, save cash and increase their productivity. FY21 saw continued growth in demand and interest for digital and automation solutions, which is a combination of pent-up and fresh demand. Cybersecurity, industrial security, building automation, virtual commissioning and remote services gained momentum in FY21. Demand is emerging from not only large corporates but also small and medium enterprises across verticals.
- The company is also seeing increased interest from customers in such areas as waste heat recovery (WHR), lift irrigation, power evacuation, emobility, decarbonisation, water management, battery storage and optimisation – many of which address the sustainability performance.

## Segmental highlights

# Digital Industries

**FY21 performance:** The company is seeing higher customer demand in key verticals such as pharmaceuticals, food and beverage, intralogistics and machine tools. Customer interest is increasing in digital application areas such as virtual commissioning, industrial security, and remote services. Increased customer offtake led to higher revenues, while improved profitability was led by cost control measures and productivity improvement.

**Key orders:** The company won orders from several companies for operational technology cybersecurity, utility digitalisation (energy management and KPI dashboard) for a pharmaceutical company, digital transformation consulting for an agribusiness company, computer numerical control solution for an aerospace company's robot-based machining and a device-managed Edge application for an FMCG company.

**Outlook:** The global pandemic has accelerated the push towards digitalisation and automation and momentum is expected to continue with an increasing number of small and medium enterprises investing in an integrated digital approach. Among the solutions that have proven benefits for the manufacturing industry are digital twin production, cloud-based digital services, data analytics solutions, remote factory acceptance tests, virtual commissioning as well as industrial security and diagnostics services.

### ENERGY

**FY21 performance:** Business remained resilient in FY21 mainly due to the generation and service business. Significant demand was witnessed for services such as modernisation, EPC integration and data analytics.

**Key orders** include orders from Cochin Shipyard Limited to implement advanced marine solutions for a fleet of 23 boats equipped with electric propulsion and battery integrated, Static Synchronous Compensator (STATCOM) order from Power Grid Corporation of India Limited (PGCIL) in Rajasthan, and a turbine modernisation order in the oil and gas segment.

**Outlook:** The Indian government's focus on 'Power for all' will require capacity expansion, grid stability (solutions like STATCOM) as well as new technologies around digitalisation, decentralisation and decarbonisation. Customers such as cement, steel, pharmaceuticals, fertiliser and chemicals are considering solutions such as waste heat recovery to improve efficiency and reduce carbon footprint.





# SMART INFRASTRUCTURE

The key segment highlights include the C&S Electric acquisition (bolstering Siemens' portfolio along with an exports opportunity to competitive international markets), tying up with Tata Power Delhi Distribution Limited for the deployment of Smart Metering Technology for over two lakh smart metres, bagging Data Centre projects across the government and private sectors, signing an MoU with Switch Mobility Automotive Limited to jointly address the needs of electric commercial vehicle customers and executing e-mobility projects in India.

**Outlook:** Urbanisation, building new infrastructure (led by National infrastructure pipeline [NIP]), production-linked incentives (PLI) will drive demand for industrial infrastructure. Also, key growth areas like data centres, pharmaceuticals, transportation and healthcare are expected to drive segment growth. The company expects growth in demand for technologies such as integrated building management systems, energy optimisation, smart grid, emobility, smart offices, sustainability services in tune with the new infrastructure, and modernisation of existing infrastructure.

## MOBILITY

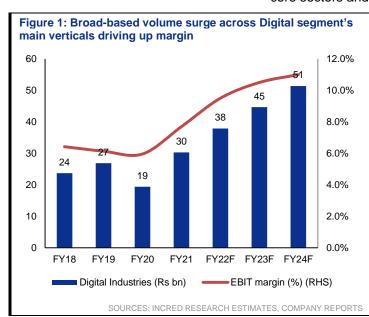
**Outlook:** The Indian Railways' focus on speed upgradation, safety, better passenger experience, cost, sustainability driving an enhanced rate of electrification, modern signalling, modernisation of rolling stocks as well as enhancing capacity and throughput are good for the segment. Traction continues in electrification and signalling, and metro rail projects, which the company expects to fuel growth in the segment.

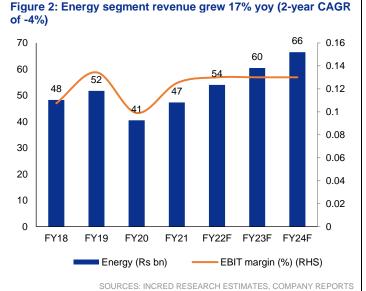
**Key orders include** electrification of more than 1,000km of Mainline Railways, signalling systems for the Dedicated Freight Corridor (DFC) and contracts for maintenance of Mumbai EMU from Central Railways, the Delhi Airport Metro Extension Line and the extension line of 20km for Rail Vikas Nigam Limited.

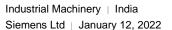
# • PORTFOLIO COMPANIES

The segment won orders for an integrated automation solution for cement plants and grinding units, medium voltage drives for lift irrigation project in Rayalaseema, Andhra Pradesh, and medium voltage motors for drinking water supply in Mussoorie, Uttarakhand.

**Outlook:** Demand for products related to Portfolio Companies is driven by energy-saving requirements in existing industrial fan or pump applications, while the large drive applications business depends on improved demand from core sectors and incentives to achieve self-sufficiency in manufacturing.

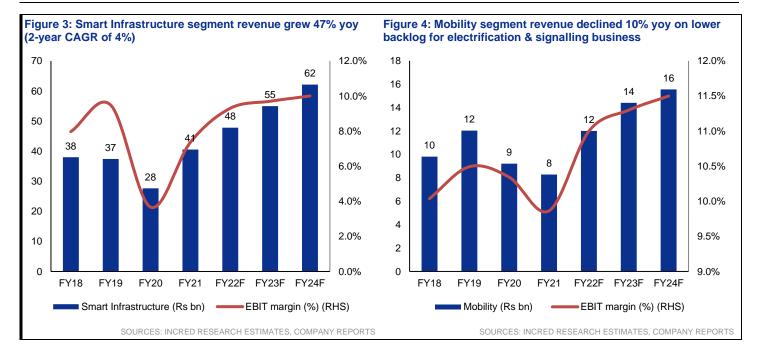








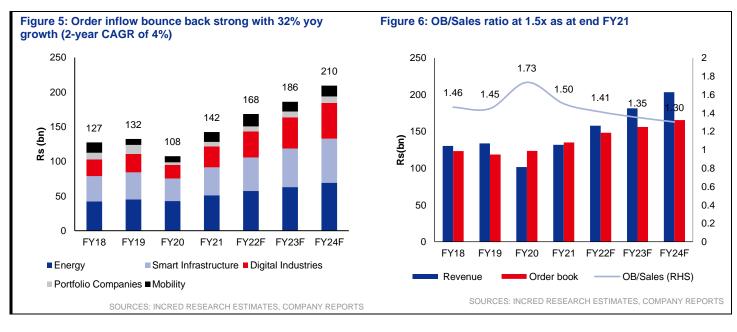
**InCred** Equities

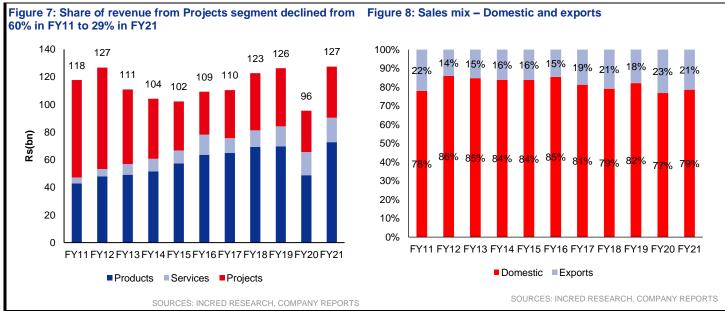


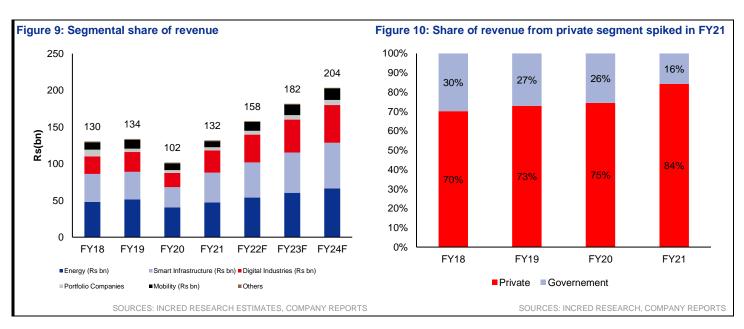
- Order inflows: The company's order growth was robust across all its businesses in FY21, while it was also observed that the momentum of digitalisation adoption had increased across most sectors. It won key large orders in the Energy segment WHR, STATCOM orders, e-ferries for the Cochin Shipyard; Smart Infrastructure (SI) data centres, e-commerce and hospitals, power distribution substation; Digital Industries (DI) operational technology (OT) Cybersecurity, Industrial Edge order from hydropower plant, digitalised gas-insulated switchgear (GIS), Internet of Things (IoT) solutions for clean water; Mobility Mainline railway electrification, DFC, and annual maintenance contract (AMC) order. Energy/ SI/DI/Mobility segments grew 19%/24%/52%/63% yoy in FY21 (FY19-21 CAGR of 6.5%/2%/6.4%/28%). As per the recent concall, orders are of short and medium cycle duration with execution timeline of under one year leading to a quick turnaround and a lot of these orders are scalable solutions.
- Sales: FY21 sales (+31% yoy) was aided by 49%/6%/23% yoy growth in products/ service/ projects (two-year CAGR of 2%/10.5%/-6%) and formed 57%/14%/29% of FY21 sales. Domestic/ exports grew at 35%/20% yoy (two-year CAGR of -2%/9%). Energy/ SI/DI/Mobility segments grew 17%/47%/56%/-10% yoy respectively in FY21 (two-year CAGR of -4%/ 4%/ 6%/-17%). According to management, there is a clear shift towards the private sector with a higher share of product business, digital/software business, services. The government will be primarily active in the transmission, distribution and mobility space segments.
- Other operating income: (-28% yoy) was impacted by lower export incentives. Other income (-29% yoy) was impacted by lower yields and cash balance (due to the C&S acquisition).



**InCred** Equities





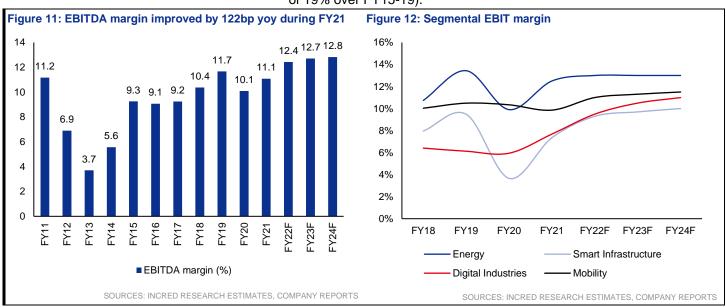






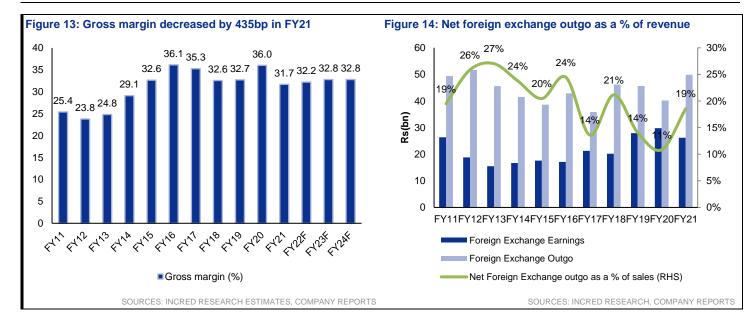
# Margins:

- Gross margin declined by 442bp yoy, impacted by higher commodity prices and higher traded goods. Gross margin increased by 81% yoy, forming 30.2% of FY21 sales vs 22% in FY20 and 24% in FY19.
- Operating leverage aided EBITDA margin, improving by 122bp yoy to 11.3%. Employee expense (+4% yoy) as a share of sales was at 12.6% (-323bp yoy) with the number of employees reducing by 681 (-7% yoy). Other expense as a share of sales stood at 8% (-260bp yoy) aided by yoy reduction in various cost parameters, mainly travel, legal, rates and taxes and provision writeback.
- Major cost expense which saw substantial uptick in other expense were external software licence fees and other IT-related costs (+24% yoy; 1.7% of FY21 sales vs 1.9%/1.1% of sales in FY20/19), packing and forwarding (+95% yoy) and licence fees (+67% yoy; 0.7% of FY21 sales vs 0.6%/0.5% of sales in FY20/19).
- FY21 EBIT margins for the Energy/ Digital Industries/ Smart Infrastructure/ Mobility segments were at 12.5%/7.7%/7.4%/9.9%, which were +260bp/+174bp/+369bp/-48bp yoy.
- Earlier, in the call, the company highlighted that it expected pricing actions to offset the raw material price impact. It did not expect any dilution in margins and expected the EBITDA margin trend to improve with the increase in the share of products, digital and automation, software, services as well as private sector share in overall revenues. The company did not expect any major change in localisation for new-age products.
- Net foreign exchange outgo: Foreign exchange earnings declined 12% yoy (vs export growth of 20% yoy) on a higher base (up 6.7% in FY20). Foreign exchange outgo stood at Rs49.8bn (+24% yoy) 38.5% of sales indicating continued higher imports. Net foreign exchange outgo stood at Rs23.7bn (18.6% of FY21 sales vs 11% of sales in FY20 and an average of 19% over FY15-19).





**InCred** Equities



C&S acquisition: Siemens acquired C&S Electric Limited in FY21 for Rs21bn on a cash-free / debt-free basis aimed at addressing the rising demand for low-voltage power distribution in India and for some export markets (competitive international markets). C&S's revenue for seven months stood at Rs5.9bn, while PAT margin was weak at 1.3% impacted by integration cost. Siemens sold and transferred its Mechanical Drives business to Flender Drives Private Limited for Rs3.76bn.

FY21 financials (Rs m)	C&S Electric	Siemens Rail Automation Pvt Ltd
Net Sales	5.932	1.130
PBT	163	356
PBT Margin	3%	32%
Provision for taxation	86	91
PAT	77	265
PAT Margin	1%	23%
Share capital	443	1
Reserves and Surplus	3,739	715
Total Assets	7,708	3,004
Total Liabilities	3,527	2,288
% of shareholding	99	100
	NOTE: C&S FINANCIALS A	RE FOR SEVEN MONTHS FROM 1 MAR-30 SEF
	SOURC	ES: INCRED RESEARCH, COMPANY REPORTS

Net working capital (ex-cash) on days of sales improved to 53 days in FY21 vs 75 in FY19/20, led by the improvement in debtor days (96 days of FY21 sales vs 121/111 days in FY20/19) and higher current liabilities (157 days of FY21 sales vs 181/143 in FY20/19). Current liabilities was aided by the Rs2bn held back from the C&S sales consideration of Rs21.6bn for two years.

	FY11	FY12	FY13	FY14	FY15	FY16	FY17	FY18	FY19	FY20	FY21	FY22F	FY23F	FY24F
Current Assets														
Inventory Days	52	56	55	64	64	33	33	34	31	42	43	42	42	42
Debtor Days	127	135	145	143	113	103	114	110	111	121	96	105	105	105
Loans & advances/other current assets	44	33	39	51	55	85	91	118	109	138	105	93	91	89
Current Liabilities														
Other current liabilities	139	143	138	155	133	133	144	143	143	181	157	148	148	148
Provisions days	55	49	53	52	58	37	34	33	34	45	34	34	34	34
NWC days (excl cash)	29	32	49	52	41	51	61	86	75	75	53	58	56	54

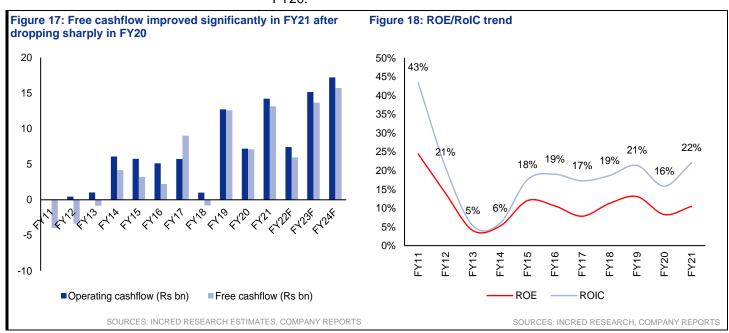
 Capex: Capex remained flattish at Rs1.4bn. The company further strengthened its manufacturing footprint in India by opening a medium-voltage switchgear factory in Goa. The state-of-the art factory will produce vacuum interrupters, the centerpiece of medium-voltage switch-gear components.
 Investment property: The company transferred Rs1bn from gross block to





investment property and derived a rental income of Rs22m (2% yield) and profitability before indirect expenses stood at Rs3m. Fair valuation of property stood at Rs3.9bn.

- Net cash from operations stood at Rs13.3bn in FY21 vs Rs6.7bn in FY20 led by the improvement in profitability and decline in working capital. Net cash was Rs48.5bn in FY21 vs Rs55.5bn in FY20 due to the investment of Rs19.6bn in C&S Electric, while booking gains of Rs3.7bn through sales of the mechanical drive business.
- Related-party transactions: Licence fees were up 43% yoy to Rs925m (0.73% of sales vs 0.68% of sales in FY20) as per related-party transactions (in other expense, licence fee expense stood at Rs927m in FY21 vs Rs555m in FY20). Purchase of goods & services from related parties stood at Rs40.7bn (+38% yoy) and formed 32% of FY21 vs 31% in FY20. Loans/ intercorporate deposits outstanding stood at Rs8.08bn in FY21 vs Rs7.7bn in FY20.



# Siemens AG's major trend across segments, FY22 expectations

## FY22 expectations

- The company expects a favourable FY22, but with some deceleration compared to FY21. The company expects the Siemens Group to achieve mid single-digit revenue growth and increase EPS to a range of €8.70 to €9.10, from €8.32 in FY21.
- The company expects to see extended customer delivery times, high levels of order backlog and component shortages at least in the 1HFY22. Headwinds from cost inflation regarding materials, transport, and labor shortages will continue. Yet, the company is confident of containing the bottom line impact through adequate pricing measures over FY22.

### R&D

- Almost 50% of R&D investment is allocated to software and IoT and Siemens plans to intensify this to accelerate new applications, extend leading market positions, and drive gross margin.
- Siemens AG continued to focus on the following technologies: additive manufacturing, autonomous robotics, blockchain applications, connected (e-)mobility, connectivity and edge devices, cyber security, data analytics and artificial intelligence, distributed energy systems, energy storage, future of automation, materials, power electronics, simulation and digital twin production, and software systems and processes.





- Acquisitions: The company continued to strengthen its business with targeted acquisitions.
  - C&S: Provider of electrical and electronic equipment for infrastructure, power generation, transmission and distribution in India as a supplier of low-voltage power distribution and electrical installation technology.
  - Varian: Global leader in cancer care, with solutions especially in radiation oncology and related digital solutions and applications.
  - Supplyframe: Digital Industries acquired Supplyframe, a marketplace for the global electronics value chain, with which Digital Industries intends to significantly strengthen digital marketing and accelerate sales of its offerings to small and medium-sized companies.
  - Sqills: In Oct 2021, Mobility acquired SQCAP B.V. (Sqills), Netherlands, a provider of cloud-based inventory management, reservation, and ticketing software for public transport operators, which enhances Mobility's existing offerings for increasing the availability, capacity and utilisation of public transportation.

# Segmental highlights

# Digital Industries:

- o From FY22, Digital Industries intends to transition parts of its software business, particularly product lifecycle management (PLM), from largely upfront revenue recognition towards Software as a Service (SaaS), which yields more predictable recurring revenue and offers growth opportunities by opening access to new customers, especially small and medium-sized companies. During the transition, Digital Industries expects revenue growth rates and profit margin development in the software business to be impacted.
- Digital Industries sees three trends influencing its business 1) Producers modernising their production capacities to increase production flexibility and reduce time to market, 2) complement producers core products with vertical solutions and service offerings, and 3) trend from globalisation to regionalisation to support local economic development.
- Digital Industries expects its primary markets to show clear growth in FY22, with somewhat diminished momentum compared to FY21. Investment demand for automation and digitalisation driven by labour shortages transformation towards more sustainability and focus on resilience of industrial value chains are intact. Higher commodity prices and cost inflation are likely to compensate with a further price increase.

# Smart Infrastructure:

- Smart Infrastructure benefits from a number of favorable trends urbanisation, demographic change, climate change (need for decarbonisation), and digitalisation (need for smarter and more human-centric buildings). To further strengthen the resilience of its portfolio, Smart Infrastructure aims at increasing the share of service revenue.
- The company expects end markets served by Smart Infrastructure to grow slightly faster in FY22 yoy. Demand from the pharmaceutical industry, data centers and utilities are expected to be main growth drivers, while growth rates of the non-residential construction markets are expected to come in below the average growth of markets served by Smart Infrastructure.
- Siemens expects momentum to continue for data centers, short-cycle electrical product business to continue and solutions business to pick up further in the late-cycle buildings market. The electrification market is on a solid growth trajectory with accelerating renewables integration and higher electricity consumption.
- On a geographic basis, Asia and Australia are expected to continue to be its fastest-growing regions. Growth in the Europe, Commonwealth of Independent States (CIS), Africa and Middle East regions is expected to accelerate and markets in the Americas region are expected to return to growth.





 Smart Infrastructure's supply chains have proven to be resilient, so that major interruptions could be avoided and delivery ability was maintained.

### Mobility

- Consolidation: In Jan 2021, Alstom SA of France announced the acquisition of Bombardier Transportation. In Aug 2021, Hitachi Ltd., Japan, announced an agreement with Hitachi Rail to acquire the Ground Transportation Systems business of Thales. Market consolidation may lead to increased competitive pressure within the rail supply industry and to fewer sourcing options for rail customers.
- The main trends driving Mobility's markets are urbanisation and the need to reduce emissions, particularly from transportation. Furthermore, improving availability, connectivity, and sustainability of rail infrastructures increasingly require digital solutions, which provide growth opportunities.

# Portfolio Companies

- Unrealised potential within these businesses requires adjustment in their approach using defined measures, including internal re-organisation, digitalisation, cost improvements, and optimising procurement, production and service activities.
- After achieving certain threshold performance targets, businesses may be transferred to one of Siemens industrial businesses, combined with an external business from the same industry, sold or placed into an external private equity partnership. In Mar 2021 Siemens sold Flender GmbH, Germany, to Carlyle Group Inc., U.S.

# Siemens AG Digital growth strategy ➤

- Combining the real and the digital worlds is the foundation of Siemens' growth strategy as it used profound domain knowhow to develop digital applications for specific industries.
- To accomplish this, the company is rapidly driving its technology portfolio: software and automation solutions and a leading IoT platform, plus core technologies in areas such as artificial intelligence (AI), digital twins, 5G, industrial edge and cybersecurity.
- Siemens expects its FY20 digital revenue of €5.3bn to grow at a CAGR of ~10% over the business cycle until 2025.

# Transforming the business model to software-as-a-service (SaaS):

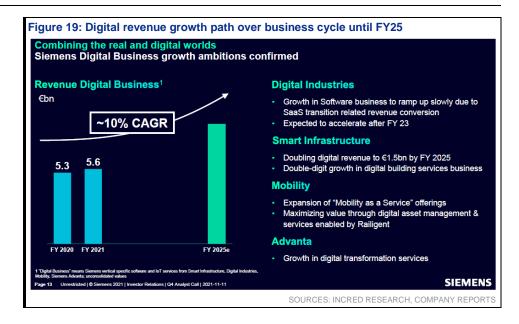
Starting in FY22, Digital Industries will begin a fundamental business model transformation as it transitions a significant part of its software business to Software as a Service (SaaS) and – in addition to the established performance indicators – begins reporting annual recurring revenue (ARR). DI Software plans to introduce new SaaS offerings that will offer greater accessibility, effortless collaboration and unlimited scalability to help customers accelerate digital transformation. For Siemens, the SaaS transition will lead to more resilient and predictable revenue for DI and drive growth by opening access to new vertical.

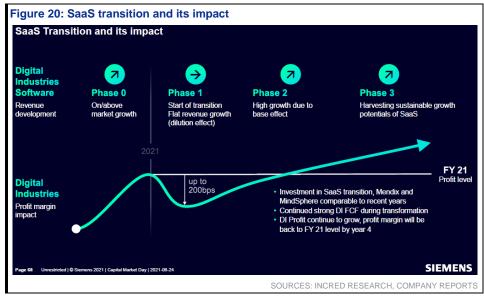
# Multiple software company acquisitions

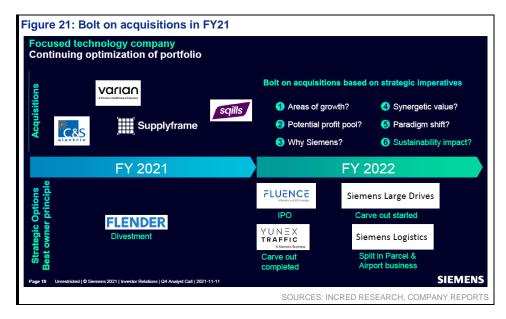
Siemens' addressable markets for Smart Infrastructure, Digital Industries, Mobility and Siemens Healthineers amount to ~€440bn, with growth rates of 4% to 5%. Siemens wants to grow its addressable market by entering adjacent markets with attractive growth rates that are worth about €120bn. Siemens is unlocking these markets through organic growth and targeted bolt-on acquisitions, such as Supply Frame. Over the past years, Siemens has built a strong industrial software portfolio and invested more than €10bn in software companies as it has added complementary capabilities to what was already a strong portfolio by acquiring LMS, Mentor Graphics, Mendix, etc





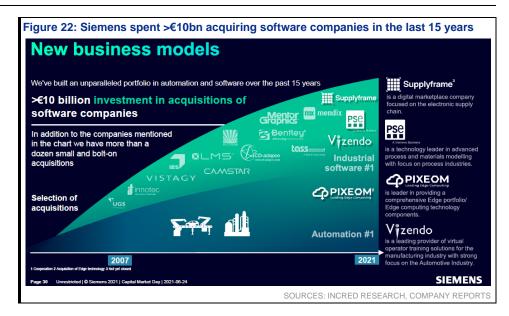












_	23: Siemens AG acquisition	•
Year	Company Name	Description
2021	Eco Domus	The EcoDomus twin software is helping Siemens Smart Infrastructure expand its digital building portfolio, including its cloud-based building operations twin software and its flagship building management platform Desigo CC.
2021	RazorSecure	RazorSecure specialises in providing rail cybersecurity solutions and continuously monitors the behaviour of individual systems and traffic across the full network in real time.
2021	Wattsense	Wattsense, a French start-up, offers plug-and-play IoT management systems for small and mid-size buildings. It enables the adoption of energy management practices in facilities with little or no building management system technology. Lowering entry barriers while keeping capital expenditures low, multi-protocol devices can be onboarded easily before being connected to the cloud and operated in a Software as a Service (SaaS) model.
2021	Squills	Squills is a leading SaaS provider of cloud-based inventory management, reservation, and ticketing software to public transport operators around the world. Together with Hacon, eos.uptrade, Bytemark and Padam Mobility, Sqills will become part of an interconnected software portfolio where a wide variety of services for public transport will be brought together.
2021	Railterm	Railterm will help Siemens grow its Canadian business and allow Siemens Mobility to expand its existing portfolio with on-the- ground track and signalling, electrification and communications systems.
2021	Supplyframe	Supplyframe is a marketplace for the global electronics value chain, with which Siemens's Digital Industries intends to significantly strengthen digital marketing and accelerate sales of its offerings to small- and medium-sized companies.
2021	Padam Mobility	Padam Mobility provides Al-powered platforms and applications for on-demand and paratransit services. The leading SaaS organisation helps transit operators to provide more efficient transportation in both urban and rural areas. This acquisition enhances Siemens Mobility's intelligent infrastructure portfolio focused on intermodal transportation.
2020	Macquarie Green Investment Group	Macquarie's Green Investment Group (GIG), Siemens Smart Infrastructure and Siemens Financial Services (SFS) formed Calibrant Energy (Calibrant), a joint venture that offers onsite energy solutions that seek to deliver immediate cost savings, cost certainty, resilience and low-cost energy grid augmentation.
2020	Avatar Integrated Systems Inc	Avatar is a leading developer of place and route software for integrated circuit (IC) design which helps engineers optimise power, performance, and area (PPA) for complex chips with fewer resources. Siemens plans to add Avatar's technology to the Xcelerator portfolio as part of Mentor's IC suite of software, capitalising on the growing segment of place and route.
2020	C&S Electric	C&S Electric, a leading provider of electrical and electronic equipment for infrastructure, power generation, transmission and distribution, will strengthen Siemens' position as a key supplier of low-voltage power distribution and electrical installation technology in India and support the export of electrification solutions to fast-developing markets.
2020	UltraSoc	UltraSoC enables a unified data-driven infrastructure that can enhance product quality, safety and cybersecurity, and the creation of a comprehensive solution to help semiconductor industry customers overcome key pain points including manufacturing defects, software and hardware bugs, device early-failure and wear-out, functional safety, and malicious attacks. It provides access not just design-for-test, but a comprehensive 'Design for Lifecycle Management' solution for system-on-chips including functional safety, security and optimisation. UltraSoC can complement Tessent to create a truly unique offering in the market.
2019	Process Systems Enterprise	Process Systems Enterprise (PSE) is a supplier of software and services for advanced process modelling. Advanced models are used within digital R&D, design and operations in the process industries to help make fast, safe and more efficient decisions through rapid and effective exploration of the decision space. PSE offers model-based solutions that span the entire process lifecycle via a unified and integrated set of tools.
2019	Russelectric	Russelectric is a leading US manufacturer of power control systems. These combined efforts will allow Siemens to fulfil needs across critical markets like data centres, public infrastructure, and healthcare.
2018	J2 Innovations	J2 Innovations (J2) is a leading software framework provider for building automation and IoT. The company has been a successful player in the Internet-of-Things (IoT) software business with its FIN (Fluid INtegration) Framework technology.
2018	Aimsun	Aimsun develops software that simulates future traffic flows in the planning phase of construction projects. In daily traffic management, Aimsun has developed a software solution that uses real-time data to help to optimise traffic flows and predict as well as prevent congestion before it occurs. In combination with the acquisition of HaCon, the company is expanding its strong position in rail and road automation technology
2018	Mendix	Mendix is a pioneer and leader in cloud native low code application development with its platform. With the acquisition of Mendix, Siemens continues to add to its comprehensive Digital Enterprise and MindSphere IoT portfolio, with cloud domain expertise, cloud agnostic platform solutions and highly skilled people.
2018	LMS International NV, Belgium	LMS International NV, Belgium, is a leading provider of mechatronic simulation solutions. Siemens intends to expand and complement the industry sector's product lifecycle management portfolio with mechatronic simulation and testing software.
2017	TASS International	TASS International is a global provider of simulation software, plus engineering and test services aimed primarily at the automotive industry, and focussed on autonomous driving, integrated safety, advanced driver assistance systems (ADAS), and tyre modelling. It strengthens Siemens' PLM software portfolio, and adds to its position as the leading supplier of systems-driven product development offerings for the global automotive industry.
2017	Mentor Graphics Corporation, USA	Mentor Graphics Corporation is a world leader in electronic hardware and software design solutions, providing products, consulting services and award-winning support for the world's most successful electronic, semiconductor and systems companies.

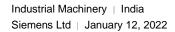




2016	CD-Adapco	CD-Adapco is a global engineering simulation company with software solutions covering a wide range of engineering disciplines including Fluid Dynamics (CFD), Solid Mechanics (CSM), heat transfer, particle dynamics, reactant flow, electrochemistry, acoustics and rheology.
2016	Bentley Systems	Siemens and Bentley Systems have formalised a strategic alliance agreement to drive new business value by accelerating digitalisation in order to advance infrastructure project delivery and asset performance in complementary business areas. Siemens and Bentley Systems will initially invest at least EUR50m in developing joint solutions to enlarge their respective offerings for infrastructure and industry for the benefit of the end customers.
2015	Polarion Software	Polarion Software is developer of the first browser-based application lifecycle management (ALM) enterprise solution. Polarion is a leader in the ALM market, leveraging an open architecture, exhibiting state-of-art source code management and supporting the needs of open source development.
2015	Dresser-Rand, USA	With its comprehensive portfolio of compressors, steam turbines, gas turbines and engines, Dresser-Rand is a leading supplier to oil & gas, process, power and other industries in the related energy infrastructure markets worldwide. The acquisition complements Siemens' existing offerings, notably for the global oil & gas industry and for distributed power generation.
2014	Camstar Systems Inc	Camstar's enterprise Manufacturing Execution Systems (MES) portfolio delivers scalable, flexible, enterprise-wide solutions for centralised or distributed multi-site manufacturing environments. The Camstar portfolio includes next-generation, high-performance analytics to gain insight into the operations of complex and global processes. Camstar's solutions will further accelerate Siemens' integration of PLM with the Manufacturing Operations Management (MOM) domain.
2014	Rolls Royce Energy Gas Turbine	Rolls-Royce Energy's gas turbine and compressor business is a leading provider of aero-derivative gas turbines. Siemens' acquisition of the Rolls-Royce Energy aero-derivative gas turbine and compressor business strengthens its position in the growing oil and gas industry and in decentralised power generation.
2013	Invensys Rail, GroBbritannien	Invensys Rail is a leading software-based rail signalling and control company. The acquisition will expand Siemens' presence in the growing global rail automation market.
2012	Connectors and Measurements Division of Expro Holdings UK	The acquired business engineers and manufactures subsea components such as cable connectors, sensors and measuring devices. With this acquisition Siemens aimed for strategically expanding its portfolio in the attractive future market for subsea power grids.
2012	IBS AG	IBS AG is a supplier of software solutions for industrial quality and production management, Siemens complements its offering of industrial automation solutions.
2012	Rugged Com Inc, Canada	RuggedCom is a leading provider of communications and networking solutions for harsh industrial environments.
2011	NEM B.V. und NEM Energy Services B.V.	The Dutch sister companies NEM B.V. and Nem Energy Services B.V. (NES) are two specialists in heat recovery steam generators for combined-cycle (gas and steam) power plants (CCPP), key components in the construction of a combined-cycle power plant. This purchase enables Siemens to expand its capacities and enhance its expertise over the long term.
2011	Vistagy Inc	Supplier of specialised engineering software and services with the emphasis on designing and manufacturing structures made of advanced composite materials.
2008	Innotec Gmbh	Innotec GmbH (Schwelm, Germany) is one of the leading software vendors of lifecycle management systems. At the heart of Innotec's services is the lifecycle engineering system Comos, an integrated corporate solution for plant lifecycle asset information management. The company's customers in the process industry and those in the discrete manufacturing industry will be able to significantly reduce the time-to-market with coordinated Siemens technology.
2007	UGS Corp	UGS Corp. is a leading global provider of product lifecycle management (PLM) software and services.
		SOURCES: INCRED RESEARCH, COMPANY REPORTS



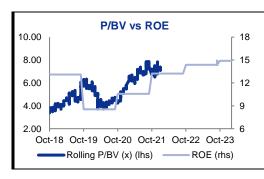
Company	Bloomberg	Recom.	Price	TP	Mkt cap`		P/E (x)		F	P/BV (x)		EV/	EBITD/	\ (x)	Divid	end Yie	ld (%)
Company	Ticker	Recoil.	Rs	Rs	(US\$ m)	FY22F	FY23F	FY24F	FY22F	FY23F	FY24F	FY22F	FY23F	FY24F	FY22F	FY23F	FY24F
ABB India	ABB IN	Reduce	2,281	1,620	6,527	102	76	62	11.0	9.9	8.7	69	53	42	0.3	0.3	0.3
<b>Bharat Heavy Electricals</b>	BHEL IN	Reduce	63	38	2,943	-43	59	29	0.8	0.8	0.8	-55	27	16	0.0	0.8	1.7
Cummins India	KKC IN	Add	922	1,000	3,564	32	27	23	5.3	4.8	4.4	29	23	20	1.8	2.0	2.1
Larsen & Toubro	LT IN	Add	1,953	2,160	37,050	31	26	22	3.4	3.1	2.8	21	18	16	1.8	1.1	1.1
Siemens India	SIEM IN	Hold	2,186	2,315	11,131	75	54	45	7.5	6.8	6.1	48	35	30	0.3	0.5	0.5
Thermax	TMX IN	Hold	1,921	1,610	3,091	61	43	38	6.2	5.5	5.0	41	29	26	0.4	0.5	0.6
Voltas	VOLT IN	Hold	1,254	1,265	5,601	60	45	39	7.5	6.7	5.9	50	37	31	0.4	0.6	0.6
KEC International	KECI IN	Add	483	520	1,677	22	16	13	2.7	2.3	2.0	11	8	7	0.8	1.3	1.6
Bharat Electronics	BHE IN	Add	211	235	6,937	21	19	17	4.2	3.8	3.4	15	14	13	2.1	2.3	2.6
Bharat Dynamics	BDL IN	Hold	400	325	988	17	11	9	2.5	2.2	1.9	9	6	5	2.4	3.7	4.5
Hindustan Aeronautics	HNAL IN	Add	1,296	1,530	5,853	12	11	10	2.4	2.1	1.8	6	6	5	2.6	2.7	3.1







# **BY THE NUMBERS**





(Rs mn)	Sep-20A	Sep-21A	Sep-22F	Sep-23F	Sep-24F
Total Net Revenues	99,697	136,380	166,692	191,606	215,094
Gross Profit	36,073	43,263	53,675	62,847	70,551
Operating EBITDA	10,268	15,173	20,757	24,450	27,712
Depreciation And Amortisation	(2,521)	(3,005)	(3,358)	(3,397)	(3,497)
Operating EBIT	7,747	12,168	17,399	21,052	24,214
Financial Income/(Expense)	(295)	(246)	(246)	(226)	(206)
Pretax Income/(Loss) from Assoc.					
Non-Operating Income/(Expense)	3,149	2,265	2,365	2,719	3,243
Profit Before Tax (pre-EI)	10,601	14,187	19,518	23,545	27,251
Exceptional Items					
Pre-tax Profit	10,601	14,187	19,518	23,545	27,251
Taxation	(2,674)	(3,698)	(5,117)	(6,173)	(7,145)
Exceptional Income - post-tax					
Profit After Tax	7,927	10,489	14,401	17,372	20,106
Minority Interests					
Preferred Dividends					
FX Gain/(Loss) - post tax					
Other Adjustments - post-tax					
Net Profit	7,927	10,489	14,401	17,372	20,106
Recurring Net Profit	7,927	10,489	14,401	17,372	20,106
Fully Diluted Recurring Net Profit	7,927	10,489	14,401	17,372	20,106

Cash Flow					
(Rs mn)	Sep-20A	Sep-21A	Sep-22F	Sep-23F	Sep-24F
EBITDA	10,268	15,173	20,757	24,450	27,712
Cash Flow from Invt. & Assoc.	88	(115)	(1,239)	(904)	(461)
Change In Working Capital	(1,095)	2,339	(8,150)	(3,066)	(3,156)
(Incr)/Decr in Total Provisions	354	(184)			
Other Non-Cash (Income)/Expense	2,521	3,005	3,358	3,397	3,497
Other Operating Cashflow	(1,935)	(2,262)	(2,119)	(2,493)	(3,037)
Net Interest (Paid)/Received					
Tax Paid	(3,004)	(3,735)	(5,117)	(6,173)	(7,145)
Cashflow From Operations	7,197	14,221	7,490	15,211	17,411
Capex	(180)	(1,177)	(1,466)	(1,500)	(1,500)
Disposals Of FAs/subsidiaries	78	3,862			
Acq. Of Subsidiaries/investments	(3,938)	(17,382)			
Other Investing Cashflow	8,811	(9,196)	2,365	2,719	3,243
Cash Flow From Investing	4,771	(23,893)	899	1,219	1,743
Debt Raised/(repaid)		(1,695)			
Proceeds From Issue Of Shares					
Shares Repurchased					
Dividends Paid	(3,005)	(2,493)	(3,560)	(4,272)	(4,984)
Preferred Dividends					
Other Financing Cashflow	(855)	(830)	(246)	(226)	(206)
Cash Flow From Financing	(3,860)	(5,018)	(3,806)	(4,498)	(5,190)
Total Cash Generated	8,108	(14,690)	4,582	11,932	13,964
Free Cashflow To Equity	11,968	(11,367)	8,388	16,430	19,154
Free Cashflow To Firm	11,968	(9,672)	8,388	16,430	19,154

SOURCES: INCRED RESEARCH, COMPANY REPORTS





# BY THE NUMBERS...cont'd

Balance Sheet					
(Rs mn)	Sep-20A	Sep-21A	Sep-22F	Sep-23F	Sep-24F
Total Cash And Equivalents	57,096	51,591	56,046	68,110	82,066
Total Debtors	32,226	37,738	47,333	54,475	61,206
Inventories	11,152	17,969	20,285	23,346	26,231
Total Other Current Assets	38,725	39,407	42,915	48,339	53,718
Total Current Assets	139,199	146,705	166,579	194,270	223,221
Fixed Assets	10,954	20,666	18,774	16,877	14,880
Total Investments	3,938				
Intangible Assets		11,732	11,732	11,732	11,732
Total Other Non-Current Assets	2,524	473	473	473	473
Total Non-current Assets	17,416	32,871	30,979	29,082	27,085
Short-term Debt					
Current Portion of Long-Term Debt					
Total Creditors	49,683	62,899	67,618	77,821	87,437
Other Current Liabilities	12,012	13,081	15,631	17,990	20,213
Total Current Liabilities	61,695	75,980	83,249	95,811	107,649
Total Long-term Debt		25	25	25	25
Hybrid Debt - Debt Component					
Total Other Non-Current Liabilities					
Total Non-current Liabilities		25	25	25	25
Total Provisions					
Total Liabilities	61,695	76,005	83,274	95,836	107,674
Shareholders Equity	94,920	103,490	114,331	127,431	142,553
Minority Interests		81	81	81	81
Total Equity	94,920	103,571	114,412	127,512	142,634

Key Ratios					
	Sep-20A	Sep-21A	Sep-22F	Sep-23F	Sep-24F
Revenue Growth	(24.1%)	38.9%	22.6%	15.1%	12.4%
Operating EBITDA Growth	(32.7%)	47.8%	36.8%	17.8%	13.3%
Operating EBITDA Margin	10.6%	11.3%	12.6%	12.9%	13.0%
Net Cash Per Share (Rs)	160.38	144.85	157.36	191.25	230.45
BVPS (Rs)	266.63	290.70	321.15	357.95	400.43
Gross Interest Cover	26.26	49.46	70.73	93.15	117.55
Effective Tax Rate	25.2%	26.1%	26.2%	26.2%	26.2%
Net Dividend Payout Ratio	31.4%	23.8%	24.7%	24.6%	24.8%
Accounts Receivables Days	130.09	93.62	93.14	96.97	98.15
Inventory Days	64.11	57.07	61.77	61.84	62.60
Accounts Payables Days	289.68	220.65	210.76	206.14	208.65
ROIC (%)	14.2%	26.7%	24.9%	26.8%	29.9%
ROCE (%)	8.4%	12.3%	16.0%	17.4%	17.9%
Return On Average Assets	5.3%	6.3%	7.7%	8.3%	8.6%

Key Drivers					
	Sep-20A	Sep-21A	Sep-22F	Sep-23F	Sep-24F
Revenues	99,465	129,631	155,203	178,447	200,019
yoy growth (%)	(24)	30	20	15	12
EBIT	7,399	12,312	16,761	19,965	22,832
EBIT margins (%)	7	9	11	11	11
Order inflow	107,518	142,343	168,398	186,246	209,517
yoy growth (%)	(19)	32	18	11	12
Order backlog	123,596	135,200	148,395	156,195	165,692
yoy growth (%)	4	9	10	5	6

SOURCES: INCRED RESEARCH, COMPANY REPORTS



report please contact your usual CGS-CIMB representative.

Industrial Machinery | India Siemens Ltd | January 12, 2022



## **DISCLAIMER**

This report (including the views and opinions expressed therein, and the information comprised therein) has been prepared for and is distributed by CGS-CIMB, Incred Research Services Private Limited (formerly known as by Earnest Innovation Partners Private Limited (hereinafter referred to as "IRSPL") pursuant to an arrangement between IRSPL and CGS-CIMB. IRSPL is not an affiliate of CGS-CIMB. IRSPL is held 76% by InCred Capital Wealth Portfolio Managers Private Limited and 24% by EIP Holdings Private Limited. IRSPL is registered with SEBI as a Research Analyst vide Registration No. INH000007793. Pursuant to a trademark agreement, IRSPL has adopted "InCred Equities" as its trademark for use in this report. The term "IRSPL" shall, unless the context otherwise requires, mean IRSPL and its affiliates, subsidiaries and related companies. The term "CGS-CIMB" shall denote, where appropriate, the relevant entity distributing or disseminating the report in the particular jurisdiction referenced below, or, in every other case except as otherwise stated herein, CGS-CIMB Securities International Pte. Ltd. and its affiliates, subsidiaries and related corporations This report is not directed to, or intended for distribution to or use by, any person or entity who is a citizen or resident of or located in any locality, state, country or other jurisdiction where such distribution, publication, availability or use would be contrary to law or regulation and remains subject to the "Restrictions on Distribution" set out below. If your status has changed or the distribution restrictions set out below impact your ability to receive this

By accepting this report, the recipient hereof represents and warrants that he is entitled to receive such report in accordance with the restrictions set forth below and agrees to be bound by the limitations contained herein (including the "Restrictions on Distributions" set out below). Any failure to comply with these limitations may constitute a violation of law and limit our ability to provide reports to you.

This report is being supplied to you strictly on the basis that it will remain confidential. No part of this report may be (i) copied, photocopied, duplicated, stored or reproduced in any form by any means; or (ii) redistributed or passed on, directly or indirectly, to any other person in whole or in part, for any purpose without the prior written consent of IRSPL or CGS-CIMB.

The information contained in this report is prepared from data believed to be correct and reliable at the time of issue of this report.

Under the terms of the agreement between IRSPL and CGS-CIMB, IRSPL is not required to issue regular reports on the subject matter of this report at any frequency and it may cease to do so or change the periodicity of reports at any time. Neither IRSPL nor CGS-CIMB is under any obligation to update this report in the event of a material change to the information contained in this report. Neither IRSPL nor CGS-CIMB has any and will accept any, obligation to (i) check or ensure that the contents of this report remain current, reliable or relevant; (ii) ensure that the content of this report constitutes all the information a prospective investor may require; (iii) ensure the adequacy, accuracy, completeness, reliability or fairness of any views, opinions and information, and accordingly, IRSPL and its affiliates/group companies and/or CGS-CIMB, its affiliates and related persons including China Galaxy International Financial Holdings Limited ("CGIFHL") and CIMB Group Sdn. Bhd. ("CIMBG") and their respective related corporations (and their respective directors, associates, connected persons and/or employees) shall not be liable in any manner whatsoever for any consequences (including but not limited to any direct, indirect or consequential losses, loss of profits and damages) of any reliance thereon or usage thereof. In particular, CGS-CIMB disclaims all responsibility and liability for the views and opinions set out in this report.

Unless otherwise specified, this report is based upon reasonable sources. Such sources will, unless otherwise specified, for market data, be market data and prices available from the main stock exchange or market where the relevant security is listed, or, where appropriate, any other market. Information on the accounts and business of company(ies) will generally be based on published statements of the company(ies), information disseminated by regulatory information services, other publicly available information and information resulting from our research. Whilst every effort is made to ensure that statements of facts made in this report are accurate, all estimates, projections, forecasts, expressions of opinion and other subjective judgments contained in this report are based on assumptions considered to be reasonable as of the date of the document in which they are contained and must not be construed as a representation that the matters referred to therein will occur. Past performance is not a reliable indicator of future performance. The value of investments may go down as well as up and those investing may, depending on the investments in question, lose more than the initial investment. No report shall constitute an offer or an invitation by or on behalf of IRSPL and its affiliates/group companies and/or CGS-CIMB or their respective affiliates (including CGIFHL, CIMBG and their respective related corporations) or IRSPL and its affiliates/group companies, to any person to buy or sell any investments.

By IRSPL producing this report for CGS-CIMB, IRSPL has confirmed to CGS-CIMB that the opinions expressed are based on information it believes to be accurate and complete and obtained through reliable public or other non-confidential sources at the time made. (Information barriers and other arrangements may be established where necessary to prevent conflicts of interests arising. However, the analyst(s) may receive compensation that is based on his/their coverage of company(ies) in the performance of his/their duties or the performance of his/their recommendations. In reviewing this report, an investor should be aware that any or all of the foregoing, among other things, may give rise to real or potential conflicts of interest. Additional information is, subject to the duties of confidentiality, available on request.

The report is not a "prospectus" as defined under Indian Law, including the Companies Act, 2013, and is not, and shall not be, approved by, or filed or registered with, any Indian regulator, including any Registrar of Companies in India, SEBI, any Indian stock exchange, or the Reserve Bank of India. No offer, or invitation to offer, or solicitation of subscription with respect to any such securities listed or proposed to be listed in India is being made, or intended to be made, to the public, or to any member or section of the public in India, through or pursuant to this report

The research analysts, strategists or economists principally responsible for the preparation of this research report are segregated from the other activities of IRSPL. Information barriers and other arrangements have been established, as required, to prevent any conflicts of interests.

IRSPL may have issued other reports (based on technical analysis, event specific, short term views etc.) that are inconsistent with and reach different conclusion from the information presented in this report.

Holding of Analysts/Relatives of Analysts, IRSPL and Associates of IRSPL in the covered securities, as on the date of publishing of this report





	Analyst/ Relative	Entity/ Associates
any financial interests in the company covered in this report (subject company) and nature of such financial interest	NO	NO
actual/beneficial ownership of 1% or more in securities of the subject company at the end of the month immediately preceding the date of publication of the research report or date of the public appearance;	NO	NO
any other material conflict of interest at the time of publication of the research report or at the time of public appearance	NO	NO
received any compensation from the subject company in the past twelve months for investment banking or merchant banking or brokerage services or investment advisory or depository or distribution from the subject company in the last twelve months for products/services other than investment banking or merchant banking or broker- age services or investment advisory or depository or distribution from the subject company in the last twelve months	NO	NO
managed or co-managed public offering of securities for the subject company in the last twelve months	NO	NO
received any compensation or other benefits from the subject company or third party in connection with the research report	NO	NO
served as an officer, director or employee of the subject company	NO	NO
been engaged in market making activity for the subject company	NO	NO

# Analyst declaration

- The analyst responsible for the production of this report hereby certifies that the views expressed herein accurately and exclusively reflect his or her personal views and opinions about any and all of the issuers or securities analysed in this report and were prepared independently and autonomously in an unbiased manner.
- No part of the compensation of the analyst(s) was, is, or will be directly or indirectly related to the inclusion of specific recommendations(s) or view(s) in this report or based any specific investment banking transaction.
- The analyst(s) has(have) not had any serious disciplinary action taken against him/her(them).
- The analyst, strategist, or economist does not have any material conflict of interest at the time of publication of this report.
- The analyst(s) has(have) received compensation based upon various factors, including quality, accuracy and value of research, overall firm performance, client feedback and competitive factors.

## **CGS-CIMB DISCLOSURES**

Country	CGS-CIMB Entity	Regulated by
Hong Kong	CGS-CIMB Securities (Hong Kong) Limited	Securities and Futures Commission Hong Kong
India	CGS-CIMB Securities (India) Private Limited	Securities and Exchange Board of India (SEBI)
Indonesia	PT CGS-CIMB Sekuritas Indonesia	Financial Services Authority of Indonesia
Malaysia	CGS-CIMB Securities Sdn. Bhd.	Securities Commission Malaysia
Singapore	CGS-CIMB Securities (Singapore) Pte. Ltd.	Monetary Authority of Singapore
South Korea	CGS-CIMB Securities (Hong Kong) Limited, Korea Branch	Financial Services Commission and Financial Supervisory Service
Thailand	CGS-CIMB Securities (Thailand) Co. Ltd.	Securities and Exchange Commission Thailand

# Other Significant Financial Interests:

As of the end of 31st December 2021 immediately preceding the date of this report CGS-CIMB does not:

- (i) have a proprietary position in the securities (which may include but not be limited to shares, warrants, call warrants and/or any other derivatives) in the company(ies) covered in this report except for the following:
  - (a) Nil
- (ii) act as market maker or have assumed an underwriting commitment in securities of the company(ies) covered in this report except for the following:

  (a) Nil
- (iii) perform or seek to perform significant investment banking, advisory, underwriting or placement services for or relating to the company(ies) covered in this report and/or solicit such investment, advisory or other services from the company(ies) covered in this report except for the following:
- (a) Nil





CGS-CIMB, its affiliates, related corporations (including CGIFHL, CIMBG and their respective related corporations) and/or their respective directors, associates, connected parties and/or employees and/or IRSPL and/or its affiliates and/or its Directors/employees may own or have positions in securities of the company(ies) covered in this report or any securities related thereto and may from time to time add to or dispose of, or may be materially interested in, any such securities.

CGS-CIMB, its affiliates and related corporations (including CGIFHL, CIMBG and their respective related corporations) and/or IRSPL and/or its affiliates and/or its Directors/employees may do and seek to do business with the company(ies) covered in this research report and may from time to time (a) buy/sell the securities covered in this report, from time to time and/or (b) act as market maker or have assumed an underwriting commitment in securities of such company(ies), and/or (c) may sell them to or buy them from customers on a principal basis and/or (d) may also perform or seek to perform significant investment banking, advisory, underwriting or placement services for or relating to such company(ies) and/or (e) solicit such investment, advisory or other services from any entity mentioned in this report and/or (f) act as a lender/borrower to such company and may earn brokerage or other compensation. However, Analysts are forbidden to acquire, on their own account or hold securities (physical or uncertificated, including derivatives) of companies in respect of which they are compiling and producing financial recommendations or in the result of which they play a key part

This report does not purport to contain all the information that a prospective investor may require. Neither CGS-CIMB nor any of its affiliates (including CGIFHL, CIMBG and their related corporations) make any guarantee, representation or warranty, express or implied, as to the adequacy, accuracy, completeness, reliability or fairness of any such information and opinion contained in this report. Neither CGS-CIMB nor any of its affiliates nor their related persons (including CGIFHL, CIMBG and their related corporations) shall be liable in any manner whatsoever for any consequences (including but not limited to any direct, indirect or consequential losses, loss of profits and damages) of any reliance thereon or usage thereof.

This report is general in nature and has been prepared for information purposes only. It is intended for circulation amongst CGS-CIMB's and its affiliates' (including CGIFHL's, CIMBG's and their respective related corporations') clients generally and does not have regard to the specific investment objectives, financial situation and the particular needs of any specific person who may receive this report. The information and opinions in this report are not and should not be construed or considered as an offer, recommendation or solicitation to buy or sell the subject securities, related investments or other financial instruments or any derivative instrument, or any rights pertaining thereto.

Investors are advised to make their own independent evaluation of the information contained in this report, consider their own individual investment objectives, financial situation and particular needs and consult their own professional and financial advisers as to the legal, business, financial, tax and other aspects before participating in any transaction in respect of the securities of company(ies) covered in this report. The securities of such company(ies) may not be eligible for sale in all jurisdictions or to all categories of investors.

The report is not a "prospectus" as defined under Indian Law, including the Companies Act, 2013, and is not, and shall not be, approved by, or filed or registered with, any Indian regulator, including any Registrar of Companies in India, SEBI, any Indian stock exchange, or the Reserve Bank of India. No offer, or invitation to offer, or solicitation of subscription with respect to any such securities listed or proposed to be listed in India is being made, or intended to be made, to the public, or to any member or section of the public in India, through or pursuant to this report

### Restrictions on Distributions

Australia: Despite anything in this report to the contrary, this research is prepared for and provided in Australia by CGS-CIMB Securities (Singapore) Pte. Ltd. and CGS-CIMB Securities (Hong Kong) Limited. This research is only available in Australia to persons who are "wholesale clients" (within the meaning of the Corporations Act 2001 (Cth) and is supplied solely for the use of such wholesale clients and shall not be distributed or passed on to any other person. You represent and warrant that if you are in Australia, you are a "wholesale client". This research is of a general nature only and has been prepared without taking into account the objectives, financial situation or needs of the individual recipient. CGS-CIMB Securities (Singapore) Pte. Ltd. and CGS-CIMB Securities (Hong Kong) Limited do not hold, and are not required to hold an Australian financial services license. CGS-CIMB Securities (Singapore) Pte. Ltd. and CGS-CIMB Securities (Hong Kong) Limited rely on "passporting" exemptions for entities appropriately licensed by the Monetary Authority of Singapore (under ASIC Class Order 03/1102) and the Securities and Futures Commission in Hong Kong (under ASIC Class Order 03/1103).

**Canada**: This report has not been prepared in accordance with the disclosure requirements of Dealer Member Rule 3400 – Research Restrictions and Disclosure Requirements of the Investment Industry Regulatory Organization of Canada. For any research report distributed by CIBC, further disclosures related to CIBC conflicts of interest can be found at https://researchcentral.cibcwm.com.

China: For the purpose of this report, the People's Republic of China ("PRC") does not include the Hong Kong Special Administrative Region, the Macau Special Administrative Region or Taiwan. The distributor of this report has not been approved or licensed by the China Securities Regulatory Commission or any other relevant regulatory authority or governmental agency in the PRC. This report contains only marketing information. The distribution of this report is not an offer to buy or sell to any person within or outside PRC or a solicitation to any person within or outside of PRC to buy or sell any instruments described herein. This report is being issued outside the PRC to a limited number of institutional investors and may not be provided to any person other than the original recipient and may not be reproduced or used for any other purpose.

**France**: Only qualified investors within the meaning of French law shall have access to this report. This report shall not be considered as an offer to subscribe to, or used in connection with, any offer for subscription or sale or marketing or direct or indirect distribution of financial instruments and it is not intended as a solicitation for the purchase of any financial instrument.

**Germany**: This report is only directed at persons who are professional investors as defined in sec 31a(2) of the German Securities Trading Act (WpHG). This publication constitutes research of a non-binding nature on the market situation and the investment instruments cited here at the time of the publication of the information.

The current prices/yields in this issue are based upon closing prices from Bloomberg as of the day preceding publication. Please note that neither the German Federal Financial Supervisory Agency (BaFin), nor any other supervisory authority exercises any control over the content of this report.

Hong Kong: This report is prepared for and distributed in Hong Kong by CGS-CIMB Securities (Hong Kong) Limited ("CHK") which is licensed in Hong Kong by the Securities and Futures Commission for Type 1 (dealing in securities) and Type 4 (advising on securities) activities. Any investors wishing to purchase or otherwise deal in the securities covered in this report should contact the Head of Sales at CHK. The views and opinions in this report are our own as of the date hereof and are subject to change. If the Financial Services and Markets Act of the United Kingdom or the rules of the Financial Conduct Authority apply to a recipient, our obligations owed to such recipient therein are unaffected. CHK has no obligation to update its





opinion or the information in this report.

This publication is strictly confidential and is for private circulation only to clients of CHK.

India: This report is prepared by IRSPL for and distributed in India by IRSPL or CGS-CIMB Securities (India) Private Limited ("CGS-CIMB India"), as the case may be. CGS-CIMB India is a subsidiary of CGS-CIMB Securities International Pte. Ltd. which is in turn is a 50:50 joint venture company of CGIFHL and CIMBG. The details of the members of the group of companies of CGS-CIMB can be found at www.cgs-cimb.com, CGIFHL at www.chinastock.com.hk/en/ACG/ContactUs/index.aspx and CIMBG at www.cimb.com/en/who-we-are.html. CGS-CIMB India is registered with the National Stock Exchange of India Limited and BSE Limited as a trading and clearing member (under the Securities and Exchange Board of India (Stock Brokers and Sub-Brokers) Regulations, 1992. . CGS-CIMB India is registered with SEBI (SEBI Registration Number: INZ000209135) as a Research Analyst (INH000000669) pursuant to the SEBI (Research Analysts) Regulations, 2014 ("Regulations").

By IRSPL producing this report for CGS-CIMB, IRSPL has confirmed to CGS-CIMB that the research analysts, strategists or economists principally responsible for the preparation of this report are segregated from the other activities of IRSPL and they have received compensation based upon various factors, including quality, accuracy and value of research, firm profitability or revenues, client feedback and competitive factors. Research analysts', strategists' or economists' compensation is not linked to investment banking or capital markets transactions performed or proposed to be performed by IRSPL, CGS-CIMB India or its affiliates.

This report does not take into account the particular investment objectives, financial situations, or needs of the recipients. It is not intended for and does not deal with prohibitions on investment due to law/jurisdiction issues etc. which may exist for certain persons/entities. Recipients should rely on their own investigations and take their own professional advice before investment.

CGS-CIMB India does not have actual / beneficial ownership of 1% or more securities of the subject company in this report, at the end of the month immediately preceding the date of publication of this report. However, since affiliates of CGS-CIMB India are engaged in the financial services business, they might have in their normal course of business financial interests or actual / beneficial ownership of one per cent or more in various companies including the subject company in this report.

CGS-CIMB India or its associates, may: (a) from time to time, have long or short position in, and buy or sell the securities of the subject company in this report; or (b) be engaged in any other transaction involving such securities and earn brokerage or other compensation or act as a market maker in the financial instruments of the subject company in this report or act as an advisor or lender/borrower to such company or may have any other potential conflict of interests with respect to any recommendation and other related information and opinions.

CGS-CIMB India and associates have not received any compensation for investment banking, merchant banking or brokerage services from the subject company mentioned in the report in the past 12 months.

CGS-CIMB India and associates have not managed or co-managed public offering of securities for the subject company mentioned in the report in the past 12 months.

Indonesia: This report is prepared for and distributed in Indonesia by PT CGS-CIMB Sekuritas Indonesia ("CGS-CIMB Indonesia"). The views and opinions in this report is prepared from data believed to be correct and reliable at the time of issue of this report and are subject to change. CGS-CIMB Indonesia has no obligation to update the opinion or the information in this report. This report is for private circulation only to clients of CGS-CIMB Indonesia. Neither this report nor any copy hereof may be distributed in Indonesia or to any Indonesian citizens wherever they are domiciled or to Indonesian residents except in compliance with applicable Indonesian capital market laws and regulations.

This report is not an offer of securities in Indonesia. The securities referred to in this report have not been registered with the Financial Services Authority (Otoritas Jasa Keuangan) pursuant to relevant capital market laws and regulations, and may not be offered or sold within the territory of the Republic of Indonesia or to Indonesian citizens through a public offering or in circumstances which constitute an offer within the meaning of the Indonesian capital market law and regulations.

**Ireland**: CGS-CIMB is not an investment firm authorised in the Republic of Ireland and no part of this document should be construed as CGS-CIMB acting as, or otherwise claiming or representing to be, an investment firm authorised in the Republic of Ireland.

Malaysia: This report is prepared for and distributed in Malaysia by CGS-CIMB Securities Sdn. Bhd. ("CGS-CIMB Malaysia") solely for the benefit of and for the exclusive use of our clients. Recipients of this report are to contact CGS-CIMB Malaysia, at Level 29, Menara Bumiputra-Commerce, No. 11, Jalan Raja Laut, 50350 Kuala Lumpur, Malaysia, in respect of any matters arising from or in connection with this report. CGS-CIMB Malaysia has no obligation to update, revise or reaffirm the opinion or the information in this report after the date of this report.

**New Zealand**: In New Zealand, this report is for distribution only to persons who are wholesale clients pursuant to section 5C of the Financial Advisers Act 2008.

**Singapore:** This report is prepared for and distributed in Singapore by CGS-CIMB Securities (Singapore) Pte Ltd ("CGS-CIMB Singapore"). CGS-CIMB Singapore is a capital markets services licensee under the Securities and Futures Act (Chapter 289). Accordingly, it is exempted from the requirement to hold a financial adviser's licence under the Financial Advisers Act, Cap 110 ("FAA") for advising on investment products, by issuing or promulgating research analyses or reports, whether in electronic, print or other form. CGS-CIMB Singapore is subject to the applicable rules under the FAA unless it is able to avail itself to any prescribed exemptions.

Recipients of this report are to contact CGS-CIMB Singapore, 50 Raffles Place, #16-02 Singapore Land Tower, Singapore in respect of any matters arising from, or in connection with this report. CGS-CIMB Singapore has no obligation to update the opinion or the information in this report. This publication is strictly confidential and is for private circulation only. If you have not been sent this report by CGS-CIMB Singapore directly, you may not rely, use or disclose to anyone else this report or its contents.

If the recipient of this report is not an accredited investor, expert investor or institutional investor, CGS-CIMB Singapore accepts legal responsibility for the contents of the report without any disclaimer limiting or otherwise curtailing such legal responsibility. If the recipient is an accredited investor, expert investor or institutional investor, the recipient is deemed to acknowledge that CGS-CIMB Singapore is exempt from certain requirements under the FAA and its attendant regulations, and as such, is exempt from complying with the following:

- (a) Section 25 of the FAA (obligation to disclose product information);
- (b) Section 27 of the FAA (duty not to make recommendation with respect to any investment product without having a reasonable basis where you may be reasonably expected to rely on the recommendation):





- (c) MAS Notice on Information to Clients and Product Information Disclosure [Notice No. FAA-N03];
- (d) MAS Notice on Recommendation on Investment Products [Notice No. FAA-N16];
- (e) Section 36 of the FAA (obligation on disclosure of interest in specified products); and
- (f) any other laws, regulations, notices, directive, guidelines, circulars and practice notes which relates to the above, to the extent permitted by applicable laws, as may be amended from time to time, and any other laws, regulations, notices, directive, guidelines, circulars, and practice notes as we may notify you from time to time. In addition, the recipient who is an accredited investor, expert investor or institutional investor acknowledges that as CGS-CIMB Singapore is exempt from Section 27 of the FAA, the recipient will also not be able to file a civil claim against CGS-CIMB Singapore for any loss or damage arising from the recipient's reliance on any recommendation made by CGS-CIMB Singapore which would otherwise be a right that is available to the recipient under Section 27 of the FAA.

CGS-CIMB Singapore, its affiliates and related corporations, their directors, associates, connected parties and/or employees may own or have positions in specified products of the company(ies) covered in this report or any specified products related thereto and may from time to time add to or dispose of, or may be materially interested in, any such specified products. Further, CGS-CIMB Singapore, its affiliates and its related corporations do and seek to do business with the company(ies) covered in this report and may from time to time act as market maker or have assumed an underwriting commitment in specified products of such company(ies), may sell them to or buy them from customers on a principal basis and may also perform or seek to perform significant investment banking, advisory, underwriting or placement services for or relating to such company(ies) as well as solicit such investment, advisory or other services from any entity mentioned in this report.

As of CGS-CIMB Singapore does not have a proprietary position in the recommended specified products in this report.

CGS-CIMB Singapore makes a market on the specified products.

CGS-CIMB Singapore does not make a market on other specified products mentioned in the report.

**South Korea:** This report is prepared for and distributed in South Korea by CGS-CIMB Securities (Hong Kong) Limited, Korea Branch ("CGS-CIMB Korea") which is licensed as a cash equity broker, and regulated by the Financial Services Commission and Financial Supervisory Service of Korea. In South Korea, this report is for distribution only to professional investors under Article 9(5) of the Financial Investment Services and Capital Market Act of Korea ("FSCMA").

**Spain**: This document is a research report and it is addressed to institutional investors only. The research report is of a general nature and not personalised and does not constitute investment advice so, as the case may be, the recipient must seek proper advice before adopting any investment decision. This document does not constitute a public offering of securities.

CGS-CIMB is not registered with the Spanish Comision Nacional del Mercado de Valores to provide investment services.

**Sweden**: This report contains only marketing information and has not been approved by the Swedish Financial Supervisory Authority. The distribution of this report is not an offer to sell to any person in Sweden or a solicitation to any person in Sweden to buy any instruments described herein and may not be forwarded to the public in Sweden.

**Switzerland**: This report has not been prepared in accordance with the recognized self-regulatory minimal standards for research reports of banks issued by the Swiss Bankers' Association (Directives on the Independence of Financial Research).

**Thailand**: This report is prepared for and distributed in Thailand by CGS-CIMB Securities (Thailand) Co. Ltd. ("CGS-CIMB Thailand") based upon sources believed to be reliable (but their accuracy, completeness or correctness is not guaranteed). The statements or expressions of opinion herein were arrived at after due and careful consideration for use as information for investment. Such opinions are subject to change without notice and CGS-CIMB Thailand has no obligation to update its opinion or the information in this report.

CGS-CIMB Thailand may act or acts as Market Maker, and issuer and offerer of Derivative Warrants and Structured Note which may have the following securities as its underlying securities. Investors should carefully read and study the details of the derivative warrants in the prospectus before making investment decisions.

AAV, ACE, ADVANC, AEONTS, AMATA, AOT, AP, BAM, BANPU, BBL, BCH, BCP, BCPG, BDMS, BEC, BEM, BGRIM, BH, BJC, BTS, CBG, CENTEL, CHG, CK, CKP, COM7, CPALL, CPF, CPN, CRC, DELTA, DOHOME, DTAC, EA, EGCO, ESSO, GLOBAL, GPSC, GULF, GUNKUL, HANA, HMPRO, ICHI, INTUCH, IRPC, IVL, JAS, JMART, JMT, KBANK, KCE, KKP, KTB, KTC, LH, MAJOR, MEGA, MINT, MTC, NRF, OR, ORI, OSP, PLANB, PRM, PSL, PTG, PTL, PTT, PTTEP, PTTGC, QH, RATCH, RBF, RS, SAWAD, SCB, SCC, SCGP, SINGER, SPALI, SPRC, STA, STEC, STGT, SUPER, SYNEX, TASCO, TCAP, THANI, TISCO, TKN, TOP, TQM, TRUE, TTB, TU, TVO, VGI, WHA

# **Corporate Governance Report:**

The disclosure of the survey result of the Thai Institute of Directors Association ("IOD") regarding corporate governance is made pursuant to the policy of the Office of the Securities and Exchange Commission. The survey of the IOD is based on the information of a company listed on the Stock Exchange of Thailand and the Market for Alternative Investment disclosed to the public and able to be accessed by a general public investor. The result, therefore, is from the perspective of a third party. It is not an evaluation of operation and is not based on inside information.

The survey result is as of the date appearing in the Corporate Governance Report of Thai Listed Companies. As a result, the survey result may be changed after that date. CGS-CIMB Thailand does not confirm nor certify the accuracy of such survey result.

Score Range:	90 - 100	80 – 89	70 - 79	Below 70	No Survey Result
Description:	Excellent	Very Good	Good	N/A	N/A





**United Arab Emirates**: The distributor of this report has not been approved or licensed by the UAE Central Bank or any other relevant licensing authorities or governmental agencies in the United Arab Emirates. This report is strictly private and confidential and has not been reviewed by, deposited or registered with UAE Central Bank or any other licensing authority or governmental agencies in the United Arab Emirates. This report is being issued outside the United Arab Emirates to a limited number of institutional investors and must not be provided to any person other than the original recipient and may not be reproduced or used for any other purpose. Further, the information contained in this report is not intended to lead to the sale of investments under any subscription agreement or the conclusion of any other contract of whatsoever nature within the territory of the United Arab Emirates.

United Kingdom and European Economic Area (EEA): In the United Kingdom and European Economic Area, this material is prepared for and being distributed by CGS-CIMB Securities (UK) Limited ("CGS-CIMB UK"). CGS-CIMB UK is authorized and regulated by the Financial Conduct Authority and its registered office is at 27 Knightsbridge, London, SW1X7YB. The material distributed by CGS-CIMB UK has been prepared in accordance with CGS-CIMB's policies for managing conflicts of interest arising as a result of publication and distribution of this material. This material is for distribution only to, and is solely directed at, selected persons on the basis that those persons: (a) are eligible counterparties and professional clients of CGS-CIMB UK; (b) have professional experience in matters relating to investments falling within Article 19(5) of the Financial Services and Markets Act 2000 (Financial Promotion) Order 2005 (as amended, the "Order"), (c) fall within Article 49(2)(a) to (d) ("high net worth companies, unincorporated associations etc") of the Order; (d) are outside the United Kingdom subject to relevant regulation in each jurisdiction, material(all such persons together being referred to as "relevant persons"). This material is directed only at relevant persons and must not be acted on or relied on by persons who are not relevant persons. Any investment or investment activity to which this material relates is available only to relevant persons and will be engaged in only with relevant persons.

This material is categorised as non-independent for the purposes of CGS-CIMB UK and therefore does not provide an impartial or objective assessment of the subject matter and does not constitute independent research. Consequently, this material has not been prepared in accordance with legal requirements designed to promote the independence of research and will not be subject to any prohibition on dealing ahead of the dissemination of research. Therefore, this material is considered a marketing communication.

United States: This report is prepared for and distributed in the United States of America by CGS-CIMB Securities (USA) Inc, a U.S. registered broker-dealer and an affiliate of CGS-CIMB Securities Sdn. Bhd., CGS-CIMB Securities (Singapore) Pte Ltd, PT CGS-CIMB Sekuritias Indonesia, CGS-CIMB Securities (Thailand) Co. Ltd, CGS-CIMB Securities (Hong Kong) Limited and CGS-CIMB Securities (India) Private Limited, and is distributed solely to persons who qualify as "U.S. Institutional Investors" as defined in Rule 15a-6 under the Securities and Exchange Act of 1934. This communication is only for Institutional Investors whose ordinary business activities involve investing in shares, bonds, and associated securities and/or derivative securities and who have professional experience in such investments. Any person who is not a U.S. Institutional Investor or Major Institutional Investor must not rely on this communication. The delivery of this report to any person in the United States of America is not a recommendation to effect any transactions in the securities discussed herein, or an endorsement of any opinion expressed herein. CGS-CIMB Securities (USA) Inc, is a FINRA/SIPC member and takes responsibility for the content of this report. For further information or to place an order in any of the above-mentioned securities please contact a registered representative of CGS-CIMB Securities (USA) Inc.

CGS-CIMB Securities (USA) Inc. has managed or co-managed a public offering of securities in the past 12 months.

CGS-CIMB Securities (USA) Inc. has not managed or co-managed a public offering of any of the securities mentioned in the past 12 months.

CGS-CIMB Securities (USA) Inc. has received compensation for investment banking services in the past 12 months.

CGS-CIMB Securities (USA) Inc. has not received compensation for investment banking services from any of the company mentioned in the past 12 months.

CGS-CIMB Securities (USA) Inc. expects to receive or intend to seek compensation for investment banking services within the next 3 months.

CGS-CIMB Securities (USA) Inc. neither expects to receive nor intends to seek compensation for investment banking services from any of the company mentioned within the next 3 months.

As of the end of the month immediately preceding the date of publication of this report, CGS-CIMB Securities (USA) Inc. beneficially owns 1% or more of any class of common equity securities.

United States Third-Party Disclaimer: If this report is distributed in the United States of America by Raymond James & Associates, Inc ("RJA"), this report is third-party research prepared for and distributed in the United States of America by RJA pursuant to an arrangement between RJA and CGS-CIMB Securities International Pte. Ltd. ("CGS-CIMB"). CGS-CIMB is not an affiliate of RJA. This report is distributed solely to persons who qualify as "U.S. Institutional Investors" or as "Major U.S. Institutional Investors" as defined in Rule 15a-6 under the Securities and Exchange Act of 1934, as amended. This communication is only for U.S. Institutional Investors or Major U.S. Institutional Investor whose ordinary business activities involve investing in shares, bonds, and associated securities and/or derivative securities and who have professional experience in such investments. Any person who is not a U.S. Institutional Investor or Major U.S. Institutional Investor must not rely on this communication. The delivery of this report to any person in the U.S. is not a recommendation to effect any transactions in the securities discussed herein, or an endorsement of any opinion expressed herein. If you are receiving this report in the U.S from RJA, a FINRA/SIPC member, it takes responsibility for the content of this report. For further information or to place an order in any of the above-mentioned securities please contact a registered representative of CGS-CIMB Securities (USA) Inc. or RJA. <a href="https://raymondjames.com/InternationalEquityDisclosures">https://raymondjames.com/InternationalEquityDisclosures</a>

**Other jurisdictions:** In any other jurisdictions, except if otherwise restricted by laws or regulations, this report is only for distribution to professional, institutional, or sophisticated investors as defined in the laws and regulations of such jurisdictions.





Corporate Governance Report of Thai Listed Companies (CGR). CG Rating by the Thai Institute of Directors Association (Thai IOD) in 2021, Anti-Corruption 2021

ADVANC - Excellent, Certified, AMATA - Excellent, Certified, ANAN - Excellent, n/a, AOT - Excellent, n/a, AP - Excellent, Certified, ASP - Excellent, n/a, AWC - Excellent, Declared, AU - Good, n/a, BAM - Very Good, Certified, BAY - Excellent, Certified, BBL - Excellent, Certified, BCH - Very Good, Certified, BCP - Excellent, Certified, BCPG - Excellent, Certified, BDMS - Excellent, n/a, BEAUTY - Good, n/a, BEM - Excellent, n/a BH -Good, n/a, BJC - Very Good, n/a, BLA - Very Good, Certified, BTS - Excellent, Certified, CBG - Very Good, n/a, CCET - n/a, n/a, CENTEL -Excellent, Certified, CHAYO - Very Good, n/a, CHG - Very Good, n/a, CK - Excellent, n/a, COM7 - Excellent, Certified, CPALL - Excellent, Certified, CPF - Excellent, Certified, CPN - Excellent, Certified, CPNREIT - n/a, n/a, CRC - Excellent, Declared, DELTA - Excellent, Certified, DDD - Excellent, n/a, DIF - n/a, n/a, DOHOME - Very Good, Declared, DREIT - n/a, n/a, DTAC - Excellent, Certified, ECL - Excellent, Certified, EGCO - Excellent, Certified, EPG - Excellent, Certified, ERW - Very Good, Certified, GFPT - Excellent, Certified, GGC - Excellent, Certified, GLOBAL - Excellent, n/a, HANA - Excellent, Certified, HMPRO - Excellent, Certified, HUMAN - Good, n/a, ICHI - Excellent, Certified, III - Excellent, Declared, INTUCH -Excellent, Certified, IRPC - Excellent, Certified, ITD - Very Good, n/a, IVL - Excellent, Certified, JASIF - n/a, n/a, JKN - n/a, Certified, JMT - Very Good, n/a, KBANK - Excellent, Certified, KCE - Excellent, Certified, KEX - Very Good, Declared, KKP - Excellent, Certified, KSL - Excellent, Certified, KTB - Excellent, Certified, KTC - Excellent, Certified, LH - Excellent, n/a, LPN - Excellent, Certified, M - Very Good, Certified, MAKRO - Excellent, Certified, MC - Excellent, Certified, MEGA - Very Good, n/a, MINT - Excellent, Certified, MTC - Excellent, Certified, NETBAY - Very Good, n/a, NRF - Very Good, Declared, OR - Excellent, n/a, ORI - Excellent, Certified, OSP - Excellent, n/a, PLANB - Excellent, Certified, PRINC - Very Good, Certified, PR9 - Excellent, Declared, PSH - Excellent, Certified, PTT - Excellent, Certified, PTTEP - Excellent, n/a, PTTGC - Excellent, Certified, QH Excellent, Certified, RAM - n/a, n/a, RBF - Very Good, n/a, RS - Excellent, Declared, RSP - Good, n/a, S - Excellent, n/a, SAK - Very Good, Declared, SAPPE - Very Good, Certified, SAWAD - Very Good, n/a, SCB - Excellent, Certified, SCC - Excellent, Certified, SCGP - Excellent, Declared, SECURE - n/a, n/a, SHR - Excellent, n/a, SIRI - Excellent, Certified, SPA - Very Good, n/a, SPALI - Excellent, Certified, SPRC - Excellent, Certified, SSP - Good, Certified, STEC - Excellent, n/a, SVI - Excellent, Certified, SYNEX - Very Good, Certified, TCAP - Excellent, Certified, THANI - Excellent, Certified, TIDLOR - n/a, Certified TISCO - Excellent, Certified, TKN - Very Good, n/a, TOP - Excellent, Certified, TRUE - Excellent, Certified, TTB - Excellent, Certified, TU - Excellent, Certified, TVO - Excellent, Certified, VGI - Excellent, Certified, WHA - Excellent, Certified, WHART - n/a, n/a, WICE - Excellent, Certified, WORK - Good, n/a.

- CG Score 2021 from Thai Institute of Directors Association (IOD)
- Companies participating in Thailand's Private Sector Collective Áction Coalition Against Corruption programme (Thai CAC) under Thai Institute of Directors (as of August 5, 2021) are categorised into: companies that have declared their intention to join CAC, and companies certified by CAC.

Recommendation Fra	mework
Stock Ratings	Definition:
Add	The stock's total return is expected to exceed 10% over the next 12 months.
Hold	The stock's total return is expected to be between 0% and positive 10% over the next 12 months.
Reduce	The stock's total return is expected to fall below 0% or more over the next 12 months.
	rn of a stock is defined as the sum of the: (i) percentage difference between the target price and the current price and (ii) the forward net tock. Stock price targets have an investment horizon of 12 months.
Sector Ratings	Definition:
Overweight	An Overweight rating means stocks in the sector have, on a market cap-weighted basis, a positive absolute recommendation.
Neutral	A Neutral rating means stocks in the sector have, on a market cap-weighted basis, a neutral absolute recommendation.
Underweight	An Underweight rating means stocks in the sector have, on a market cap-weighted basis, a negative absolute recommendation.
Country Ratings	Definition:
Overweight	An Overweight rating means investors should be positioned with an above-market weight in this country relative to benchmark.
Neutral	A Neutral rating means investors should be positioned with a neutral weight in this country relative to benchmark.
Underweight	An Underweight rating means investors should be positioned with a below-market weight in this country relative to benchmark.