

India

### Underweight (no change)

### **Chemicals - Overall**

### Urea shortage=+ve ammonia & ammonium nitrate

- The global urea market is facing tight supply due to factors like China's export decline, increased demand in India & Europe, and European plant shutdowns.
- Rising urea spreads in the Middle East, but limited capacity, will lead to a rise in urea prices, forcing European urea plants to restart on imported ammonia.
- The interplay between urea and ammonia will lead to higher ammonia as well as urea prices. Nitric acid and ammonium nitrate prices will also rise.

#### Rising urea demand & spreads over NH3 lead to higher NH3 prices

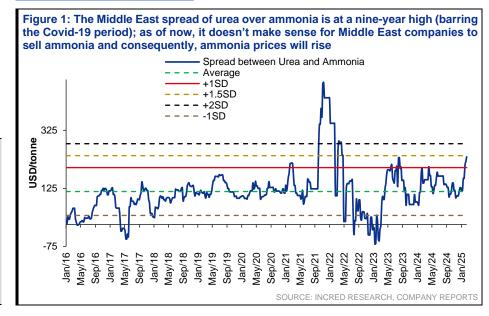
The global urea and ammonia markets are undergoing significant changes due to various geopolitical and economic factors. China has ceased urea exports, leading to tight supplies and higher prices globally. The reduction in China's exports is compounded by the rise in both Indian and European demand. Please note that Europe was a traditional importer of urea from Russia; however, due to geopolitical problems it has imposed heavy tariffs on Russian imports. High gas prices and energy costs in Europe mean that the production cost of urea (without carbon taxes) exceeds US\$525/t. As a result, demand for urea from the Middle East is rising, which has led to the FOB urea spreads over ammonia reaching a nine-year high (barring the brief, chaotic post-Covid pandemic period) at US\$220/t. This high urea spread will lead to more urea exports from the Middle East. Consequently, spot NH3 shipments are likely to decrease, forcing a rise in the prices of ammonia.

#### The current scenario will lead Europe to restart its urea plants

Apart from Europe, the rest of the world is operating its urea plants at around 90% of their capacity, while European capacity utilization is nearly 40%-45%. Producing ammonia and then urea is not viable for Europe as they can always import ammonia at a cheaper rate rather than producing it at a higher cost. Importing ammonia from the Middle East is more cost-effective for Europe than paying extremely high spreads on urea. Moreover, the Middle East's urea capacity may not be able to fully cater to European demand, and so Europe's imports of ammonia will increase, leading to a rise in Middle East ammonia prices.

#### Prices of ammonia, urea and ammonium nitrate will rise

The interplay of geopolitical tensions, energy shortage, and market shift is reshaping the fertilizer industry, potentially leading to higher input costs for industries reliant on ammonium nitrate, such as mining and construction. These price fluctuations and supply challenges are likely to persist, creating both opportunities and risks for companies in the sector. We believe ammonia, urea as well as ammonium nitrate prices will rise in the coming quarters. Please see our recently published report: (IN: Chemicals - Overall - Urea, NH3 and NH4NO3 prices to rise).



#### Research Analyst(s)



T (91) 22 4161 1562 E satish.kumar@incredresearch.com

**Abbas PUNJANI** 

T (91) 22 4161 1598

E abbas.punjani@incredresearch.com



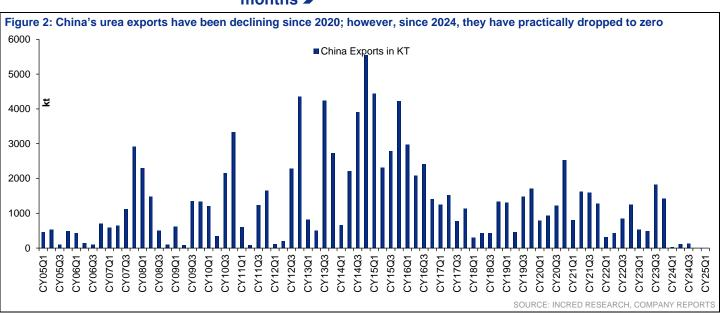
# Urea shortage=+ve ammonia & ammonium nitrate

The changing dynamics, including China refraining from urea exports, Europe imposing tariff barriers on Russian imports and shutting down its ammonia/urea plants, and the destruction of much of Ukraine's urea capacity, are reshaping the market. At the same time, both Indian and European demand is rising. These events indicate that ammonia-exporting nations will face pressure to produce urea, as urea spreads over ammonia are touching multi-year highs (excluding the Covid-era peak). As a result, many ammonia-exporting countries will shift to selling urea. Most ammonia-producing nations also have significant urea production capacity, allowing them to capitalize on the rising spreads. The coming few quarters will remain strong for both ammonia and urea. Consequently, ammonium nitrate prices will rise, and at the same time, higher ammonia prices will exert upward pressure on the cost of fertilizer and industrial explosives. This could lead to increased input costs for industries reliant on ammonium nitrate, such as mining and construction. Given the tight supply situation and strong demand, price volatility in ammonia and urea markets, in our view, is likely to persist in the coming quarters.

### China has stopped exporting urea

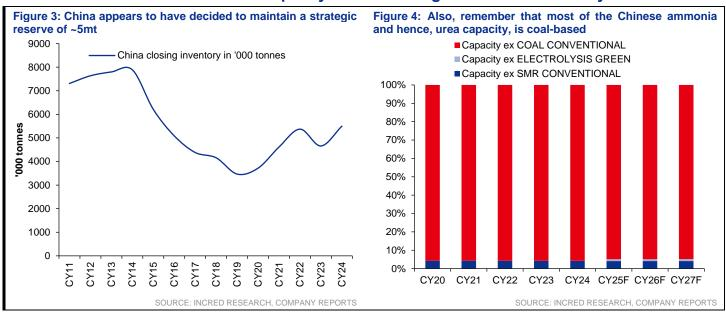
China implemented a ban on urea exports, which was expected to continue, at least until May 2024; however, China has not started exporting even after May 2024. This policy has significantly impacted the global urea market, leading to tight supplies and influencing prices. For instance, Petronas Chemicals Group Berhad reported that urea prices are anticipated to remain stable, supported by India's planting season and China's ongoing export ban. The reduction in China's urea exports has also affected various industries worldwide. In 2021, South Korea experienced a shortage of diesel exhaust fluid, a product derived from urea, due to China's export restrictions. As of Feb 2025, there have been no official announcements indicating a change in China's urea export policy. The continuation of this ban is likely to keep influencing global urea supply and pricing dynamics.

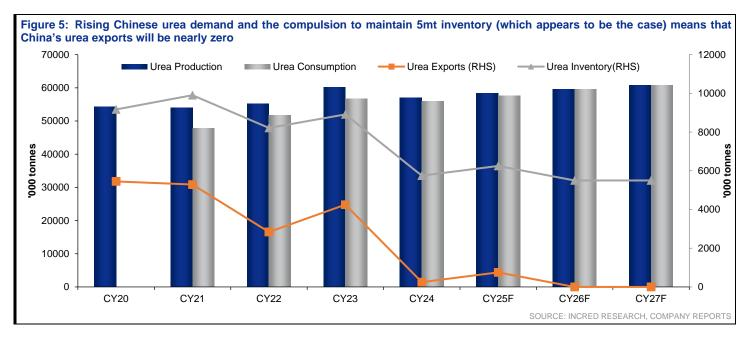
### China's urea exports have declined to zero in the past few months ▶





### Chinese urea demand is increasing and they appear to have a new policy of maintaining a minimum inventory▶



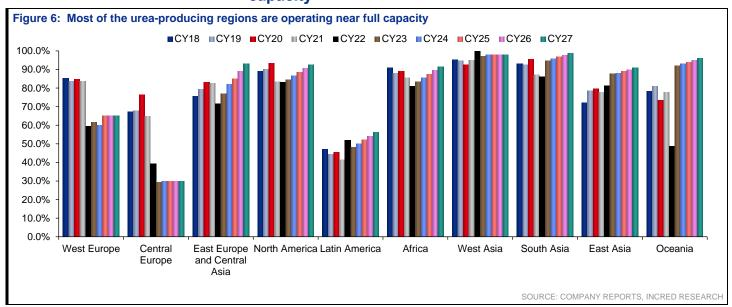


# Europe is in a precarious position and may need to operate its urea plants with imported ammonia

Europe has shut down many urea plants as operating with high-cost gas has become unviable. However, now Europe will face a unique challenge: with China exiting the export market, urea will be in short supply globally. The world will be running near full capacity in terms of urea production, leaving Europe as one of the few regions with surplus capacity.



### Globally, most urea-producing regions are operating near full capacity



# It's ironical that Europe, which needs urea the most, is imposing taxes on imports from Russia ➤

Figure 7: Europe is imposing higher duties on Russian urea imports; ironically, this move will hurt Europe more than Russia

Time Period

From 1 Jul 2025 until 30 Jun 2026

From 1 Jul 2026 until 30 Jun 2027

From 1 Jul 2027 until 30 Jun 2028

From 1 Jul 2027 until 30 Jun 2028

From 1 Jul 2028

6.5% ad valorem +80
6.5% ad valorem +80
From 1 Jul 2028

6.5% ad valorem +80
SOURCE: INCRED RESEARCH

Figure 8: Germany and Poland have the highest dependence on urea imported from Russia			
Importing country	Imports 2023 (tonne)	Russian imports (%)	
France	1,671,913	15	
Poland	1,160,717	30	
Spain	997,551	10	
United Kingdom	977,229	13	
Germany	921,321	37	
SOURCE: INCRED RESEARCH, COMPANY REPORTS			

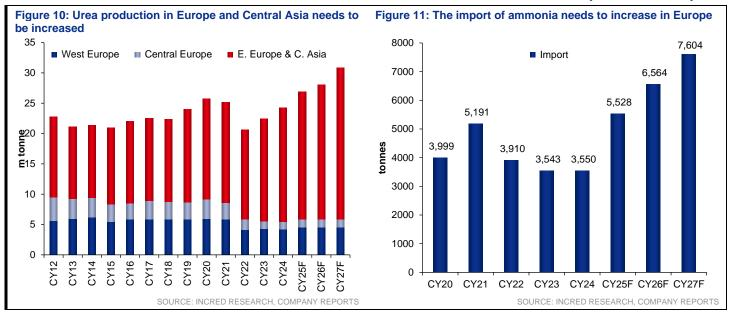
### At current gas prices, urea manufacturing in Europe is simply not viable **>**

It needs 20mmBtu of natural gas per tonne of urea and the overhead costs can range between US\$150-200 in Europe. At current spot natural gas prices, it doesn't make sense to make urea in Europe. May be importing ammonia and converting it to urea is a much better choice for Europe.

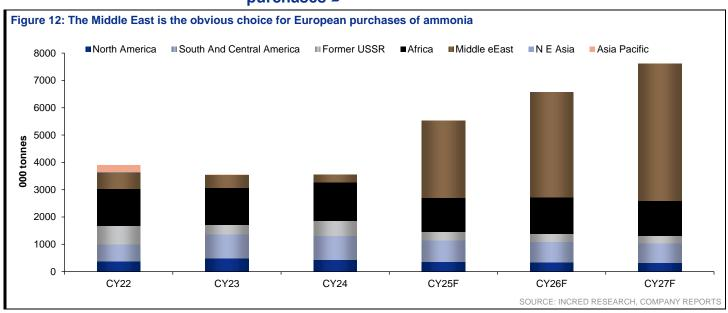
Figure 9: The minimum manufacturing cost (without carbon tax) in Europe is ~US\$515/t			
	Value	Units	
TTF prices	15	US\$/mmBtu	
Ammonia	36	mmBtu/t	
Gas costs for NH3	540	US\$/t	
NH3 per tonne of urea	0.58	NH3/t	
NH3 gas costs	313.2	US\$/t	
Overheads	200	US\$/t	
Overall cost	513.2	US\$/t	
	SOURCE: INCRED RESEARCH, COMPANY REPORTS		



### Europe has closed much of its ammonia capacity; therefore, there needs to be an increase in ammonia imports to Europe ➤

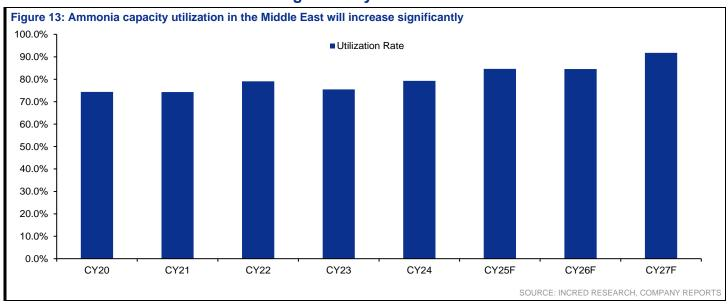


# The Middle East is the obvious choice for European ammonia purchases ➤

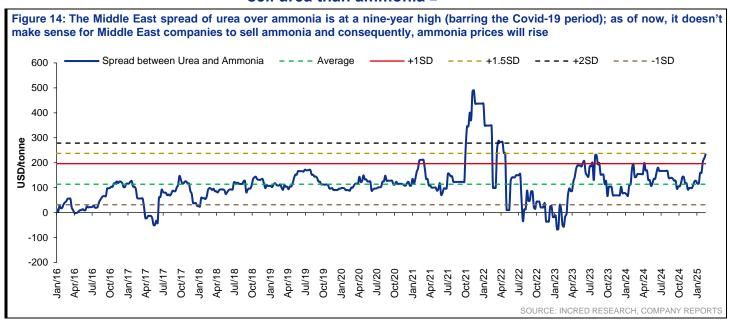




# As a result, ammonia capacity utilization in the Middle East will rise significantly ▶



## As of now, it makes more sense for Middle East companies to sell urea than ammonia ▶





Chemicals | India Chemicals - Overall | February 20, 2025

#### **DISCLAIMER**

This report (including the views and opinions expressed therein, and the information comprised therein) has been prepared by Incred Research Services Private Ltd. (formerly known as Earnest Innovation Partners Private Limited) (hereinafter referred to as "IRSPL"). IRSPL is registered with SEBI as a Research Analyst vide Registration No. INH000011024. Pursuant to a trademark agreement, IRSPL has adopted "Incred Equities" as its trademark for use in this report.

The term "IRSPL" shall, unless the context otherwise requires, mean IRSPL and its affiliates, subsidiaries and related companies. This report is not directed or intended for distribution to or use by any person or entity resident in a state, country or any jurisdiction, where such distribution, publication, availability or use would be contrary to law, regulation or which would subject IRSPL and its affiliates/group companies to registration or licensing requirements within such jurisdictions.

This report is being supplied to you strictly on the basis that it will remain confidential. No part of this report may be (i) copied, photocopied, duplicated, stored or reproduced in any form by any means; or (ii) redistributed or passed on, directly or indirectly, to any other person in whole or in part, for any purpose without the prior written consent of IRSPL.

The information contained in this report is prepared from data believed to be correct and reliable at the time of issue of this report.

IRSPL is not required to issue regular reports on the subject matter of this report at any frequency and it may cease to do so or change the periodicity of reports at any time. IRSPL is not under any obligation to update this report in the event of a material change to the information contained in this report. IRSPL has not any and will not accept any, obligation to (i) check or ensure that the contents of this report remain current, reliable or relevant; (ii) ensure that the content of this report constitutes all the information a prospective investor may require; (iii) ensure the adequacy, accuracy, completeness, reliability or fairness of any views, opinions and information, and accordingly, IRSPL and its affiliates/group companies (and their respective directors, associates, connected persons and/or employees) shall not be liable in any manner whatsoever for any consequences (including but not limited to any direct, indirect or consequential losses, loss of profits and damages) of any reliance thereon or usage thereof.

Unless otherwise specified, this report is based upon reasonable sources. Such sources will, unless otherwise specified, for market data, be market data and prices available from the main stock exchange or market where the relevant security is listed, or, where appropriate, any other market. Information on the accounts and business of company(ies) will generally be based on published statements of the company(ies), information disseminated by regulatory information services, other publicly available information and information resulting from our research. While every effort is made to ensure that statements of facts made in this report are accurate, all estimates, projections, forecasts, expressions of opinion and other subjective judgments contained in this report are based on assumptions considered to be reasonable as of the date of the document in which they are contained and must not be construed as a representation that the matters referred to therein will occur. Past performance is not a reliable indicator of future performance. The value of investments may go down as well as up and those investing may, depending on the investments in question, lose more than the initial investment. No report shall constitute an offer or an invitation by or on behalf of IRSPL and its affiliates/group companies to any person to buy or sell any investments.

The opinions expressed are based on information which is believed to be accurate and complete and obtained through reliable public or other non-confidential sources at the time made (information barriers and other arrangements may be established, where necessary, to prevent conflicts of interests arising. However, the analyst(s) may receive compensation that is based on his/their coverage of company(ies) in the performance of his/their duties or the performance of his/their recommendations. In reviewing this report, an investor should be aware that any or all of the foregoing, among other things, may give rise to real or potential conflicts of interest. Additional information is, subject to the duties of confidentiality, available on request. The report is not a "prospectus" as defined under Indian Law, including the Companies Act, 2013, and is not, and shall not be, approved by, or filed or registered with, any Indian regulator, including any Registrar of Companies in India, SEBI, any Indian stock exchange, or the Reserve Bank of India. No offer, or invitation to offer, or solicitation of subscription with respect to any such securities listed or proposed to be listed in India is being made, or intended to be made, to the public, or to any member or section of the public in India, through or pursuant to this report.

The research analysts, strategists or economists principally responsible for the preparation of this research report are segregated from the other activities of IRSPL. Information barriers and other arrangements have been established, as required, to prevent any conflicts of interests.

The research analysts, strategists or economists principally responsible for the preparation of this research report are segregated from the other activities of IRSPL. Information barriers and other arrangements have been established, as required, to prevent any conflicts of interests.

IRSPL may have issued other reports (based on technical analysis, event specific, short-term views, etc.) that are inconsistent with and reach a different conclusion from the information presented in this report.

Holding of Analysts/Relatives of Analysts, IRSPL and Associates of IRSPL in the covered securities, as on the date of publishing of this report

Research Analyst or his/her relative(s) or InCred Research Services Private Limited or our associate may have any financial interest in the subject company.

Research Analyst or his/her relatives or InCred Research Services Limited or our associates may have actual or beneficial ownership of 1% or more securities of the subject company(ies) at the end of the month immediately preceding the date of publication of the Research Report.

Research Analyst or his/her relative or InCred Research Services Private Limited or our associate entities may have any other material conflict of interest at the time of publication of the Research Report.





In the past 12 months, IRSPL or any of its associates may have:

- Received any compensation/other benefits from the subject company,
- b) Managed or co-managed public offering of securities for the subject company,
- c) Received compensation for investment banking or merchant banking or brokerage services from the subject company,
- d) Received compensation for products or services other than investment banking or merchant banking or brokerage services from the subject company

We or our associates may have received compensation or other benefits from the subject company(ies) or third party in connection with the research report.

Research Analyst may have served as director, officer, or employee in the subject company.

We or our research analyst may engage in market-making activity of the subject company.

#### Analyst declaration

- The analyst responsible for the production of this report hereby certifies that the views expressed herein accurately and exclusively reflect his
  or her personal views and opinions about any and all of the issuers or securities analysed in this report and were prepared independently and
  autonomously in an unbiased manner.
- No part of the compensation of the analyst(s) was, is, or will be directly or indirectly related to the inclusion of specific recommendations(s) or view(s) in this report or based on any specific investment banking transaction.
- The analyst(s) has(have) not had any serious disciplinary action taken against him/her(them).
- The analyst, strategist, or economist does not have any material conflict of interest at the time of publication of this report.
- The analyst(s) has(have) received compensation based upon various factors, including quality, accuracy and value of research, overall firm performance, client feedback and competitive factors.

IRSPL and/or its affiliates and/or its Directors/employees may own or have positions in securities of the company(ies) covered in this report or any securities related thereto and may from time to time add to or dispose of, or may be materially interested in, any such securities.

IRSPL and/or its affiliates and/or its Directors/employees may do and seek to do business with the company(ies) covered in this research report and may from time to time (a) buy/sell the securities covered in this report, from time to time and/or (b) act as market maker or have assumed an underwriting commitment in securities of such company(ies), and/or (c) may sell them to or buy them from customers on a principal basis and/or (d) may also perform or seek to perform significant investment banking, advisory, underwriting or placement services for or relating to such company(ies) and/or (e) solicit such investment, advisory or other services from any entity mentioned in this report and/or (f) act as a lender/borrower to such company and may earn brokerage or other compensation. However, Analysts are forbidden to acquire, on their own account or hold securities (physical or uncertificated, including derivatives) of companies in respect of which they are compiling and producing financial recommendations or in the result of which they play a key part.

Registration granted by SEBI, membership of a SEBI recognized supervisory body (if any) and certification from NISM in no way guarantee performance of the intermediary or provide any assurance of returns to investors.

#### InCred Research Services Private Limited

#### Research Analyst SEBI Registration Number: INH000011024

Registered Office: Unit No 1203, 12th Floor, B Wing, The Capital, C-70, G Block, BKC, Bandra (E), Mumbai – 400051

Phone: +91-22-6844-6100

Corporate Office: 05th floor, Laxmi Towers, Plot No. C-25, G Block, Bandra - Kurla Complex, Bandra (East), Mumbai - 400051

Phone: +91-22-4161-1500

Name of the Compliance Officer: Mr. Yogesh Kadam

Email ID: U, Phone No: +91-22-41611539

For any queries or grievances, you may contact the Grievance Officer.

Name of the Grievance Officer: Mr. Rajarshi Maitra

Phone no. +91-022-41611546

Email ID: rajarshi.maitra@incredresearch.com

CIN: U74999MH2016PTC287535



Chemicals | India

Chemicals - Overall | February 20, 2025

#### Recommendation Framework

Stock Ratings Definition

Add The stock's total return is expected to exceed 10% over the next 12 months.

Hold The stock's total return is expected to be between 0% and positive 10% over the next 12 months.

Reduce The stock's total return is expected to fall below 0% or more over the next 12 months.

The total expected return of a stock is defined as the sum of the: (i) percentage difference between the target price and the current price and (ii) the forward net dividend yields of the stock. Stock price targets have an investment horizon of 12 months.

Sector Ratings Definition:

Overweight An Overweight rating means stocks in the sector have, on a market cap-weighted basis, a positive absolute recommendation.

Neutral A Neutral rating means stocks in the sector have, on a market cap-weighted basis, a neutral absolute recommendation.

Underweight An Underweight rating means stocks in the sector have, on a market cap-weighted basis, a negative absolute recommendation.

Country Ratings Definition

Overweight An Overweight rating means investors should be positioned with an above-market weight in this country relative to benchmark.

Neutral A Neutral rating means investors should be positioned with a neutral weight in this country relative to benchmark.

Underweight An Underweight rating means investors should be positioned with a below-market weight in this country relative to benchmark.