India February 03, 2025 - 7:40 AM

Overweight (no change)

Cement

Prices went up marginally in Jan 2025

- Our channel check indicates that in Jan 2025, cement prices were up by ~1% m-o-m. Govt capex is expected to better in the coming months.
- Dealers feel that cement prices are likely to increase further, with demand now being stable & government capex expected to be back to the normal level.
- We feel that cement prices at these levels, along with strong demand in 4QFY25F, should contribute to a further recovery in EBITDA/t going ahead.

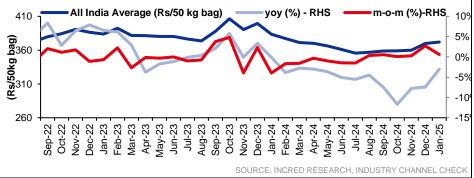
Prices up marginally; demand hinting ~7% yoy growth in 4QFY25F

- As per our channel check, the average pan-India cement price was up by Rs2-3/bag moment in Jan 2025 at Rs373/bag, up by ~1% moment, after an around 3% rise witnessed in Dec 2024. Spot average pan-India price is up by ~1.5% vs. 3QFY25 average price, but still down ~3-4% on a y-o-y basis. As per experts, non-trade cement prices, after witnessing a steep hike across markets last month, remained unchanged in Jan 2025 with price hike attempts not sustaining. Industry is planning a price hike of Rs10-15/bag across regions in Feb 2025F as demand is seen better going ahead. However, absorption of the hike is a key thing to watch out for.
- Demand continued to show improvement, with a revival in all construction-related activities apart from the seasonality. Government capex, after being off track, may show a significant uptick in the last two months of the current fiscal, as per channel check. Northern, central & western regions witnessed better demand in 3QFY25. Channels expect the demand to be strong and 4QFY25F to be the best quarter of FY25F amid increased spending by government projects and also housing projects driving growth.

Region-wise channel check

- East: As per dealers, demand was relatively better due to seasonal demand making a comeback. The average price in the region rose by Rs2/bag. A price hike of ~Rs4-5/bag is expected in Feb 2025F.
- **South:** Demand has been better since the Pongal festival; however, prices were flat mo-m as the region faces a demand crunch. Telangana, where the demand is yet to pick up since elections, was expected to lead revival of demand in the region.
- North: The region saw the highest price hike of Rs4-5/bag during the month amid strong demand and the regional players' focus on profitability. The average price is in the range of Rs400/bag and a price hike of Rs5-10/bag is expected in Feb 2025F.
- West: Demand is better as government projects have picked up steam post assembly elections in Maharashtra and strong real estate demand in the region. Gujarat demand was average as compared to last year. An avg. price hike of Rs2-3/bag was taken, with a further hike likely in Jan 2025F. The avg. price is now in the range of Rs383-403/bag.
- Central: The region's demand was relatively stable m-o-m and is expected to improve in the coming months with a revival due to the PMAY rural scheme. An average price hike of Rs2-3/bag was witnessed during the month. Channels expect a price hike of Rs5-10/bag in 4QFY25F. The average spot price is Rs353/bag.

Figure 1: All-India cement average price was up by ~1% m-o-m in Jan 2025 and ~2% QTD vs. 3Q average prices



Research Analyst(s)

Nishant BAGRECHA T (91) 22 4161 1564 E nishant.bagrecha@incredresearch.com Saurabh SINGH

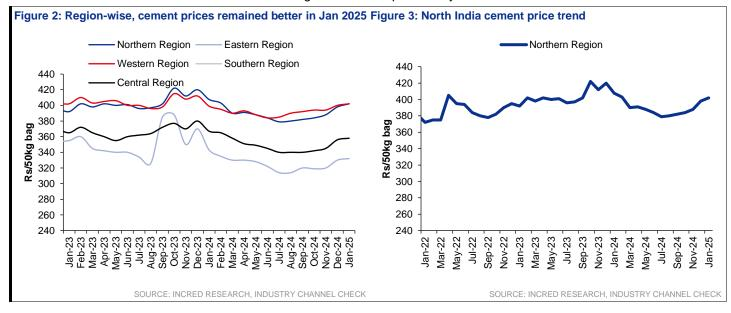
T (91) 2241611558 E saurabh.singh@incredresearch.com Rohan KALLE T (91) 22 4161 1561

E rohan.kalle@incredresearch.com

Prices went up marginally in Jan 2025

Other highlights from our channel check >

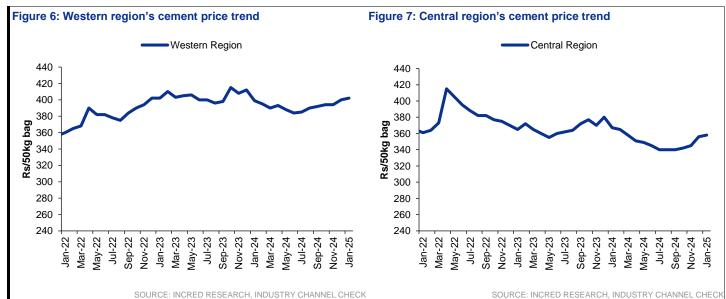
- The non-trade segment witnesses a steeper hike: As per experts, the nontrade segment's cement price discount has reduced in comparison to the trade segment. Most players are now avoiding selling at lower prices to gain market share and are chasing profitability in the rest of FY25F. The non-trade segment's price hike also supports the trade segment's prices, which partly collapsed during the year due to excess supply from the non-trade segment.
- Price hike may be attempted in 4QFY25F: Channels expect a further price hike in 4QFY25F to cover up on the profitability front, from the low levels currently, despite being the best season. A price hike of Rs10-15/bag is likely across regions in 4QFY25F based on the improving demand scenario and increase in government spending. A positive for the cement industry is that large players are now focusing on profitability and as per experts, even if price hikes are not fully implemented, cement prices are likely to remain stable at current levels, avoiding the fall witnessed in Apr–Sep 2024.
- **Profitability to improve in 4QFY25F:** Cement players have reported significant improvement in profitability on a q-o-q basis in 3QFY25, with a price hike being implemented only in the second half of the quarter. Demand is likely to make a comeback and prices maintaining their current levels will be decent enough to drive the profitability in 4QFY25F.



InCred Equities

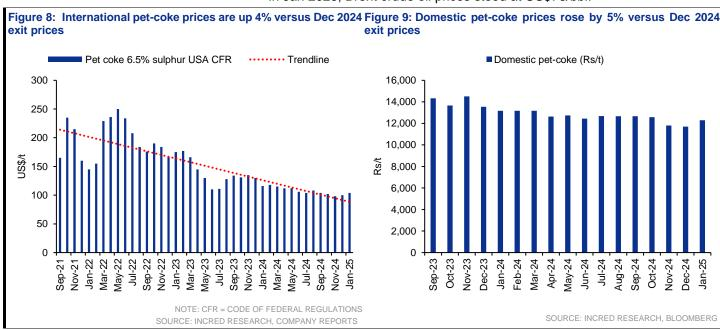
Construction and Materials | India Cement | February 03, 2025

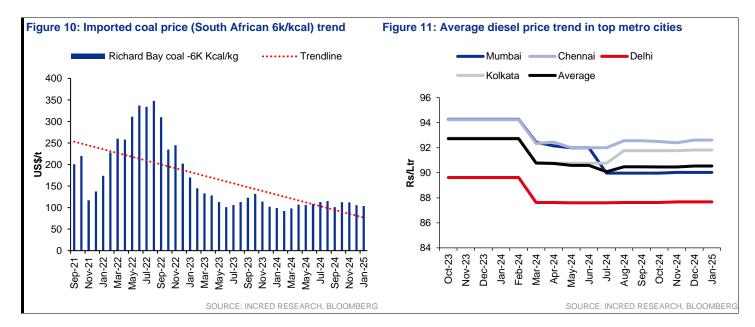




Major input cost trend >

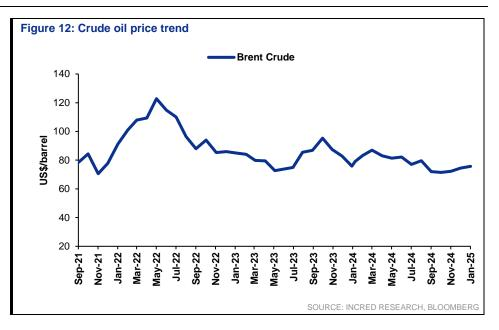
• Fuel prices continue to remain beneficial: After staying stable in CY24, fuel costs marginally increased vs. Dec 2024 exit levels but still remain favourable. In Jan 2025, Brent crude oil prices stood at US\$76/bbl.

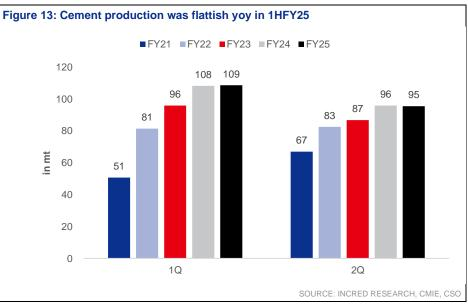


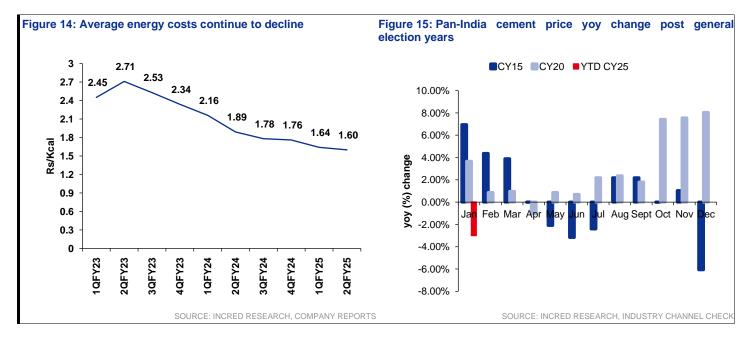


InCred Equities

Construction and Materials | India Cement | February 03, 2025







Construction and Materials | India

Cement | February 03, 2025

Figure 16: Incred cement coverage peer comparison

Company	Bloomberg Ticker	Rating	Closing Price (Rs)			Market cap.	EV/EBITDA (x)		()	P/BV (x)			RoE (%)			P/E (x)			EV/T (US\$)		
						(US\$ m)	FY24	FY25F	FY26F	FY24	FY25F	FY26F	FY24	FY25F	FY26F	FY24	FY25F	FY26F	FY24	FY25F	FY26F
UltraTech Cement	UTCEM IN	ADD	11,259	12,900	15%	37,566	25.7	27.1	21.0	5.5	5.1	4.7	12.4%	9.9%	12.5%	46.0	53.3	39.0	146.2	177.6	189.4
ACC	ACC IN	ADD	2,001	2,400	20%	4,343	11.4	14.9	10.8	2.3	2.1	2.0	14.1%	7.6%	10.1%	16.1	29.1	20.4	110.0	104.2	96.8
Ambuja Cements	ACEM IN	ADD	502	630	26%	14,276	28.1	33.5	26.3	2.8	2.4	2.3	7.2%	5.6%	6.4%	43.8	45.2	36.5	172.5	175.6	201.6
Shree Cement	SRCM IN	HOLD	27,364	27,600	1%	11,410	20.6	25.2	20.2	4.7	4.5	4.3	12.2%	4.4%	6.9%	40.5	105.5	64.0	199.3	183.5	162.0
The Ramco Cements	TRCL IN	HOLD	897	870	-3%	2,449	17.4	16.3	13.9	3.1	3.0	2.8	5.7%	6.0%	8.1%	56.4	51.0	35.5	141.7	136.4	128.8
JK Cement	JKCE IN	HOLD	4,725	4,900	4%	4,219	20.1	21.7	18.0	6.9	6.3	5.6	15.8%	12.6%	15.1%	46.6	52.4	39.2	204.2	190.4	155.2
Birla Corporation	BCORP IN	ADD	1,168	1,490	28%	1,039	8.8	11.8	9.1	1.4	1.4	1.4	6.5%	2.4%	5.6%	23.2	59.5	24.8	75.8	76.4	71.6
HeidelbergCement	HEIM IN	HOLD	221	166	-25%	579	13.9	11.3	9.7	3.3	3.2	3.1	11.4%	14.9%	16.9%	28.8	21.8	18.6	84.6	83.7	81.8
Dalmia Bharat	DALBHARA IN	ADD	1,827	2,000	9%	3,961	13.3	15.1	12.2	2.1	2.1	2.0	5.2%	4.0%	5.7%	42.2	52.4	35.7	94.8	90.6	78.9
JK Lakshmi Cement	JKLC IN	ADD	812	955	18%	1,104	10.5	9.9	8.7	3.0	2.6	2.2	15.5%	16.3%	17.0%	20.5	17.0	14.0	80.5	78.8	72.4
Orient Cement	ORCMNT IN	REDUCE	340	320	-6%	805	15.9	13.8	12.0	4.1	3.8	3.5	10.4%	12.0%	13.5%	40.5	32.5	26.8	100.2	97.8	100.9
Mean							17.0	18.7	15.0	3.5	3.3	3.0	10.6%	8.4%	10.4%	36.4	48.7	32.8	131.0	129.7	123.8
Median							15.7	15.7	13.0	3.1	2.8	2.5	11.8%	6.8%	9.1%	41.4	51.7	35.6	125.8	120.3	112.8
Minimum							8.8	9.9	8.7	1.4	1.4	1.4	5.2%	2.4%	5.6%	16.1	17.0	14.0	75.8	76.4	71.6
Maximum							28.1	33.5	26.3	6.9	6.3	5.6	15.8%	16.3%	17.0%	56.4	105.5	64.0	204.2	190.4	201.6
											SOU	RCE: INCR	ED RESEA	RCH ESTIN	MATES, COM	MPANY RE	PORTS, BL	OOMBERG	. PRICES A	AS ON 02 ^{NI}	^D FEB 2025

DISCLAIMER

This report (including the views and opinions expressed therein, and the information comprised therein) has been prepared by Incred Research Services Private Ltd. (formerly known as Earnest Innovation Partners Private Limited) (hereinafter referred to as "IRSPL"). IRSPL is registered with SEBI as a Research Analyst vide Registration No. INH000011024. Pursuant to a trademark agreement, IRSPL has adopted "Incred Equities" as its trademark for use in this report.

The term "IRSPL" shall, unless the context otherwise requires, mean IRSPL and its affiliates, subsidiaries and related companies. This report is not directed or intended for distribution to or use by any person or entity resident in a state, country or any jurisdiction, where such distribution, publication, availability or use would be contrary to law, regulation or which would subject IRSPL and its affiliates/group companies to registration or licensing requirements within such jurisdictions.

This report is being supplied to you strictly on the basis that it will remain confidential. No part of this report may be (i) copied, photocopied, duplicated, stored or reproduced in any form by any means; or (ii) redistributed or passed on, directly or indirectly, to any other person in whole or in part, for any purpose without the prior written consent of IRSPL.

The information contained in this report is prepared from data believed to be correct and reliable at the time of issue of this report.

IRSPL is not required to issue regular reports on the subject matter of this report at any frequency and it may cease to do so or change the periodicity of reports at any time. IRSPL is not under any obligation to update this report in the event of a material change to the information contained in this report. IRSPL has not any and will not accept any, obligation to (i) check or ensure that the contents of this report remain current, reliable or relevant; (ii) ensure that the content of this report constitutes all the information a prospective investor may require; (iii) ensure the adequacy, accuracy, completeness, reliability or fairness of any views, opinions and information, and accordingly, IRSPL and its affiliates/group companies (and their respective directors, associates, connected persons and/or employees) shall not be liable in any manner whatsoever for any consequences (including but not limited to any direct, indirect or consequential losses, loss of profits and damages) of any reliance thereon or usage thereof.

Unless otherwise specified, this report is based upon reasonable sources. Such sources will, unless otherwise specified, for market data, be market data and prices available from the main stock exchange or market where the relevant security is listed, or, where appropriate, any other market. Information on the accounts and business of company(ies) will generally be based on published statements of the company(ies), information disseminated by regulatory information services, other publicly available information and information resulting from our research. While every effort is made to ensure that statements of facts made in this report are accurate, all estimates, projections, forecasts, expressions of opinion and other subjective judgments contained in this report are based on assumptions considered to be reasonable as of the date of the document in which they are contained and must not be construed as a representation that the matters referred to therein will occur. Past performance is not a reliable indicator of future performance. The value of investments may go down as well as up and those investing may, depending on the investments in question, lose more than the initial investment. No report shall constitute an offer or an invitation by or on behalf of IRSPL and its affiliates/group companies to any person to buy or sell any investments.

The opinions expressed are based on information which is believed to be accurate and complete and obtained through reliable public or other nonconfidential sources at the time made (information barriers and other arrangements may be established, where necessary, to prevent conflicts of interests arising. However, the analyst(s) may receive compensation that is based on his/their coverage of company(ies) in the performance of his/their duties or the performance of his/their recommendations. In reviewing this report, an investor should be aware that any or all of the foregoing, among other things, may give rise to real or potential conflicts of interest. Additional information is, subject to the duties of confidentiality, available on request. The report is not a "prospectus" as defined under Indian Law, including the Companies Act, 2013, and is not, and shall not be, approved by, or filed or registered with, any Indian regulator, including any Registrar of Companies in India, SEBI, any Indian stock exchange, or the Reserve Bank of India. No offer, or invitation to offer, or solicitation of subscription with respect to any such securities listed or proposed to be listed in India is being made, or intended to be made, to the public, or to any member or section of the public in India, through or pursuant to this report.

The research analysts, strategists or economists principally responsible for the preparation of this research report are segregated from the other activities of IRSPL. Information barriers and other arrangements have been established, as required, to prevent any conflicts of interests.

The research analysts, strategists or economists principally responsible for the preparation of this research report are segregated from the other activities of IRSPL. Information barriers and other arrangements have been established, as required, to prevent any conflicts of interests.

IRSPL may have issued other reports (based on technical analysis, event specific, short-term views, etc.) that are inconsistent with and reach a different conclusion from the information presented in this report.

Holding of Analysts/Relatives of Analysts, IRSPL and Associates of IRSPL in the covered securities, as on the date of publishing of this report

Research Analyst or his/her relative(s) or InCred Research Services Private Limited or our associate may have any financial interest in the subject company.

Research Analyst or his/her relatives or InCred Research Services Limited or our associates may have actual or beneficial ownership of 1% or more securities of the subject company(ies) at the end of the month immediately preceding the date of publication of the Research Report.

Research Analyst or his/her relative or InCred Research Services Private Limited or our associate entities may have any other material conflict of interest at the time of publication of the Research Report.

InCred Equities

In the past 12 months, IRSPL or any of its associates may have:

- a) Received any compensation/other benefits from the subject company,
- b) Managed or co-managed public offering of securities for the subject company,
- c) Received compensation for investment banking or merchant banking or brokerage services from the subject company,
- d) Received compensation for products or services other than investment banking or merchant banking or brokerage services from the subject company

We or our associates may have received compensation or other benefits from the subject company(ies) or third party in connection with the research report.

Research Analyst may have served as director, officer, or employee in the subject company.

We or our research analyst may engage in market-making activity of the subject company.

Analyst declaration

- The analyst responsible for the production of this report hereby certifies that the views expressed herein accurately and exclusively reflect his
 or her personal views and opinions about any and all of the issuers or securities analysed in this report and were prepared independently and
 autonomously in an unbiased manner.
- No part of the compensation of the analyst(s) was, is, or will be directly or indirectly related to the inclusion of specific recommendations(s) or view(s) in this report or based on any specific investment banking transaction.
- The analyst(s) has(have) not had any serious disciplinary action taken against him/her(them).
- The analyst, strategist, or economist does not have any material conflict of interest at the time of publication of this report.
- The analyst(s) has(have) received compensation based upon various factors, including quality, accuracy and value of research, overall firm performance, client feedback and competitive factors.

IRSPL and/or its affiliates and/or its Directors/employees may own or have positions in securities of the company(ies) covered in this report or any securities related thereto and may from time to time add to or dispose of, or may be materially interested in, any such securities.

IRSPL and/or its affiliates and/or its Directors/employees may do and seek to do business with the company(ies) covered in this research report and may from time to time (a) buy/sell the securities covered in this report, from time to time and/or (b) act as market maker or have assumed an underwriting commitment in securities of such company(ies), and/or (c) may sell them to or buy them from customers on a principal basis and/or (d) may also perform or seek to perform significant investment banking, advisory, underwriting or placement services for or relating to such company(ies) and/or (e) solicit such investment, advisory or other services from any entity mentioned in this report and/or (f) act as a lender/borrower to such company and may earn brokerage or other compensation. However, Analysts are forbidden to acquire, on their own account or hold securities (physical or uncertificated, including derivatives) of companies in respect of which they are compiling and producing financial recommendations or in the result of which they play a key part.

InCred Research Services Private Limited

Research Analyst SEBI Registration Number: INH000011024

Registered Office: Unit No 1203, 12th Floor, B Wing, The Capital, C-70, G Block, BKC, Bandra (E), Mumbai – 400051 Phone: +91-22-6844-6100 Corporate Office: 05th floor, Laxmi Towers, Plot No. C-25, G Block, Bandra – Kurla Complex, Bandra (East), Mumbai – 400051 Phone: +91-22-4161-1500 Name of the Compliance Officer: Mr. Yogesh Kadam Email ID: compliance@incredresearch.com, Phone No: +91-22-41611539 For any queries or grievances, you may contact the Grievance Officer. Name of the Grievance Officer: Mr. Rajarshi Maitra Phone no. +91-022-41611546 Email ID: rajarshi.maitra@incredresearch.com CIN: U74999MH2016PTC287535

Recommendation	Framework						
Stock Ratings	Definition:						
Add	The stock's total return is expected to exceed 10% over the next 12 months.						
Hold	The stock's total return is expected to be between 0% and positive 10% over the next 12 months.						
Reduce	The stock's total return is expected to fall below 0% or more over the next 12 months.						
	return of a stock is defined as the sum of the: (i) percentage difference between the target price and the current price and (ii) the forward net be stock. Stock price targets have an investment horizon of 12 months.						
Sector Ratings	Definition:						
Overweight	An Overweight rating means stocks in the sector have, on a market cap-weighted basis, a positive absolute recommendation.						
Neutral	A Neutral rating means stocks in the sector have, on a market cap-weighted basis, a neutral absolute recommendation.						
Underweight	An Underweight rating means stocks in the sector have, on a market cap-weighted basis, a negative absolute recommendation.						
Country Ratings	Definition:						
Overweight	An Overweight rating means investors should be positioned with an above-market weight in this country relative to benchmark.						
Neutral	A Neutral rating means investors should be positioned with a neutral weight in this country relative to benchmark.						
Underweight	An Underweight rating means investors should be positioned with a below-market weight in this country relative to benchmark.						