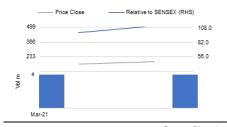




India

REDUCE (Initiating coverage)

Consensus ratings*:	Buy 0	Hold 0	Sell 0
Current price:			Rs175
Target price:	_		Rs110
Previous target:			NA
Up/downside:			-37.1%
EIP Research / Conse	ensus:		-45.0%
Reuters:			
Bloomberg:		LXC	HEM IN
Market cap:		U	S\$629m
		Rs4	16,154m
Average daily turnove	r:	U	IS\$0.0m
			Rs0.0m
Current shares o/s:			263.7m
Free float:			24.2%
*Source: Bloomberg			



		Source. Di	oomberg
Price performance	1M	ЗМ	12M
Absolute (%)	0.0	0.0	0.0
Relative (%)	0.0	0.0	0.0

% held
75.8
1.6
1.0

Laxmi Organic Industries Ltd

Valuations pencil in leap of faith

- Laxmi Organic is primarily an acetyl, ketene and diketene manufacturer.
 Acetyls formed 55% of revenue, SI 30%, and rest from other products in FY20.
- We think acetyls and specialty intermediates (SI) will remain Laxmi Organic's mainstay in the medium term. Fluorochemicals is at best an option value.
- We forecast revenue CAGR of 11% and PAT CAGR of 14% over FY21F-23F.
 We value the stock at 20x FY23F EPS to arrive at a TP of Rs110.

Robust, but commodity-grade, business; initiate with Reduce

Given Laxmi Organic's capacity utilisation and future growth plans, acetyls (primarily ethyl acetate) will remain the main driver for revenue, in our view. The company is building a fluorochemicals capacity, which is a very competitive field with many established players. At best, this business can provide an option value. Rising acetic acid prices represent headwinds for the acetyl business. We believe the ketene and diketene businesses are attractive but cannot drive the bulk of growth. We believe headwinds to margins will become apparent from 1QFY22F. We initiate coverage with a Reduce rating and TP of Rs110.

Acetyls & SI to remain mainstay, fluorochemicals is an option value

We believe acetyls and specialty intermediates (SIs include ketene, diketene and its derivatives) will remain Laxmi Organic's backbone in the medium term. Including Yellowstone Chemicals Private Limited (YCPL), Laxmi Organic has spare capacities of 46.5kt in acetyls and 31kt in specialty intermediates (SIs) as on FY20. According to the company, it will commission the fluorochemicals plant only in 4QFY22, and, hence, we believe any revenue addition can come only in FY23F.

We value stock at 20x FY23F EPS, in line with peer valuation

We forecast revenue CAGR of 11% and PAT CAGR of 14% over FY21F-23F. We expect EPS growth to decline after significant growth in FY19-21F (EPS CAGR of 23.4% and revenue CAGR of 3.7% during FY19-21F). Going forward acetyl and SI volume growth will likely determine Laxmi Organic's revenue growth. While investors are confident of Laxmi Organic's leadership in SI, we believe in the near to medium term its revenue will be driven by acetyls (specifically ethyl acetate). Hence, we value the stock at 20x FY23F EPS, in line with its peers; and initiate coverage on Laxmi Organic with a Reduce rating and TP of Rs110 as its RoE is below its peer average of 17%. Risks: 1) The upside risk to our call emanates from the fluorochemicals business. In our view, SRF took a decade to get this business right. If Laxmi Organic does so in a couple of years, it could trade at higher multiples, in our view. 2) A rapid crude price fall will likely lead to acetic acid prices falling. Eventually this would lead to a fall in ethyl acetate prices. We believe Laxmi could make higher EBITDA margins for a quarter or so, which could lead to higher EPS estimates and, hence, higher stock prices.

Analyst(s)



Satish KUMAR
T (91) 9004603998
E satish.kumar@incredcapital.com
Shaily RUPARELIA
T (91) 22 4161 1556
E shaily.ruparelia@incredcapital.com

Financial Summary	Mar-19A	Mar-20A	Mar-21F	Mar-22F	Mar-23F
Revenue (Rsm)	15,685	15,341	16,875	18,563	20,790
Operating EBITDA (Rsm)	1,533	1,135	1,964	2,109	2,368
Net Profit (Rsm)	724	702	965	1,259	1,402
Core EPS (Rs)	4.8	2.0	3.9	4.8	5.3
Core EPS Growth	(65.5%)	(58.2%)	95.8%	21.0%	11.4%
FD Core P/E (x)	36.30	59.25	44.34	36.65	32.91
DPS (Rs)	0.0	0.0	0.0	0.0	0.0
Dividend Yield	0.00%	0.00%	0.00%	0.00%	0.00%
EV/EBITDA (x)	30.73	41.35	20.43	19.09	17.02
P/FCFE (x)	115.03	33.79	43.08	(45.93)	(2,099.00)
Net Gearing	21.0%	18.5%	(53.2%)	(46.9%)	(41.8%)
P/BV (x)	9.74	9.23	4.06	3.66	3.28
ROE	17.5%	10.9%	12.3%	10.5%	10.5%
% Change In Core EPS Estimates					
EIP Research/Consensus EPS (x)			0.00	0.00	0.00

SOURCES: EIP RESEARCH ESTIMATES, COMPANY REPORTS, PRICED AS AT 29 MAR 2021



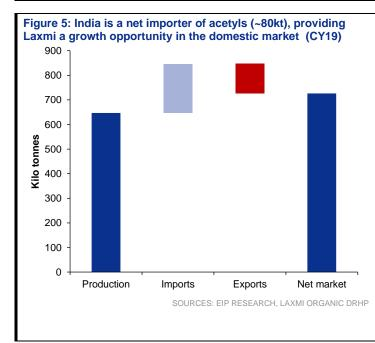


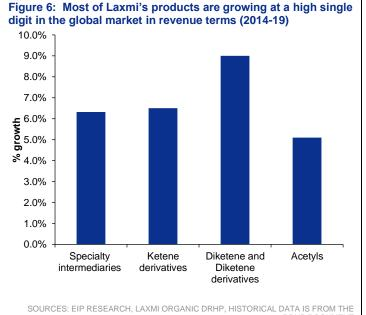
Figure 1: Laxmi Organic is primarily an ethyl acetate (almost 55% of overall capacity) 180 160 Ethyl acetate and other acetyl capcity 140 includes YCPL 120 kilo tonnes 60 40 20 0 Ethyl Acetate Other Acetyl Speciality intermediate SOURCES: EIP RESEARCH, LAXMI ORGANIC DRAFT RED HERRING PROSPECTUS

Figure 2: Current spare capacity (i.e., future growth opportunity) is highest in ethyl acetate 35 ■ Growth opportunity 30 25 kilo tonnes 20 15 10 5 0 **Ethyl Acetate** Other Acetyl Speciality intermediate SOURCES: EIP RESEARCH, LAXMI ORGANIC DRHP

Figure 3: ~55% of revenue comes from ethyl acetate and other acetyl derivatives. Ketene/ diketene account for 30% of Laxmi Organic's revenue ■ Specialty Intermediates Others ■ Acetyl Intermediates 100% 90% 80% 70% 60% 50% 40% 30% 20% 10% 0% FY18 FY19 H1 FY21 FY20 SOURCES: EIP RESEARCH, LAXMI ORGANIC DRHP

Figure 4: Indian ethyl acetate market is competitive with many players (CY19/FY20) 180 140% Capacity Utiisation 160 120% 140 100% 120 kilo tonnes 00 00 100 80% % 60% 60 40% 40 20% 20 0% 0 GNFC Laxmi +YCPL Godavari Dhampur Jubilant ᅙ SOURCES: EIP RESEARCH, LAXMI ORGANIC DRHP









Laxmi Organic Industries Ltd | March 30, 2021

Figure 7: Operational profit depends on ethyl acetate spreads over ethanol and acetic acid (till Dec 2020) LHS: Ethyl Acetate Spread - RHS:Laxmi EBITDA 1,600 12 1,400 10 1,200 **, kg** 8 1,000 🖺 800 6 600 4 400 2 200 0 FY19 FY20 FY21 till Dec 2020 SOURCES: EIP RESEARCH, COMPANY REPORTS, CORPINESS GLOBAL PRIVATE LIMITED

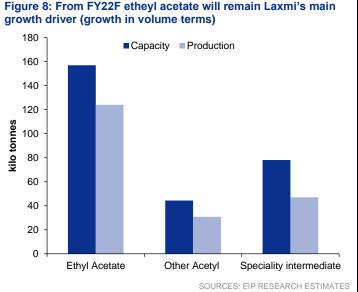
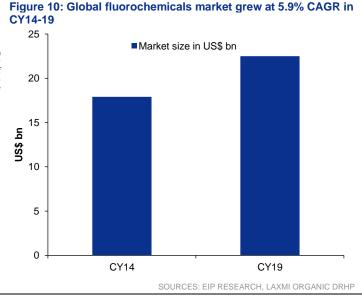


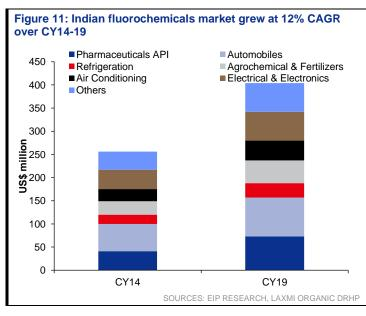
Figure 9: Laxmi Organic's fluorochemicals earnings will be hard to forecast

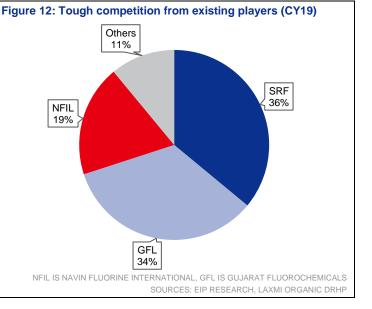
Our ability to establish our presence in the fluorospecialty chemicals business

Our future growth is dependent on our ability to manage and execute our expansion into the high-margin fluorospecialty chemicals business. We acquired certain plant, equipment and patents of Miteni in June 2019 which included more than 100 products, 14 patents as well as sophisticated technology. We are in the process of setting up a manufacturing facility for fluorospecialty chemicals at Lote, Parshuram, Maharashtra which is proposed to commence commercial operations in the fourth quarter of Fiscal 2022. Please also refer to "Objects of the Offer" on page 95 for further details.

SOURCES: EIP RESEARCH, LAXMI ORGANIC DRHP









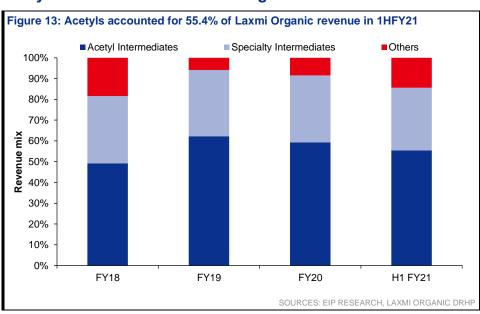


Valuations pencil in leap of faith

Laxmi Organic primarily manufactures acetyls, ketenes and diketenes. 55% of its revenue came from acetyls, 30% from ketenes/ diketenes and the rest from traded goods in FY20. Given Laxmi Organic's capacity utilisation (more than 85%) and future growth plan, acetyls (primarily ethyl acetate) will remain the main revenue driver. The company is building capacity in fluorochemicals — a competitive field with many established players. At best, this business can provide an option value. Rising acetic acid prices are headwinds for the acetyl business. We believe the ketene and diketene businesses are attractive but cannot drive much growth. Headwinds to margins will likely become apparent from 1QFY22F. We initiate coverage on Laxmi Organic with a Reduce rating.

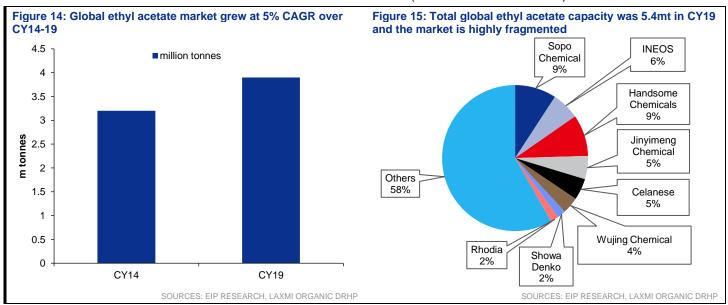
Business analysis: Acetyls

Acetyls form the bulk of Laxmi Organic's business ▶



Ethyl acetate is a major acetyl molecule >

Against the global capacity of 5.4m tonnes in CY19 (Source: DRHP), global ethyl acetate demand was 3.9mt (5% CAGR over CY14-19).





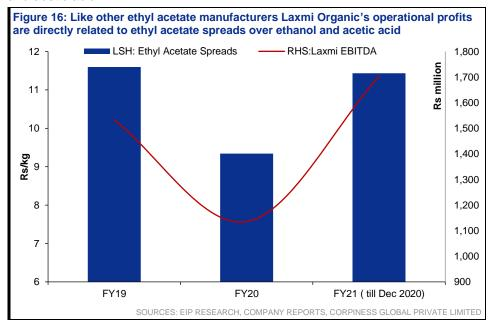


Commodity ethyl acetate manufacturers typically survive on spreads over input materials ➤

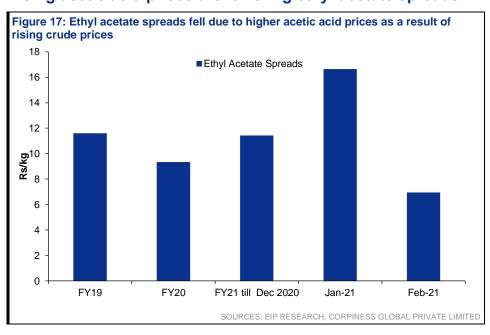
Ethyl acetate is synthesised in industry mainly via the classic Fischer esterification reaction of ethanol and acetic acid. This mixture converts to about 65% yield of ester at room temperature:

CH₃CO₂H + CH₃CH₂OH → CH₃CO₂CH₂CH₃ + H₂O

All manufacturers buy acetic acid and ethanol to manufacture ethyl acetate. Hence, their operational profits depend on the spread of ethyl acetate over ethanol and acetic acid.



Rising acetic acid prices are lowering ethyl acetate spreads >

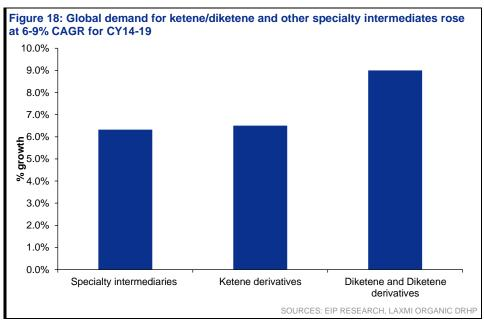






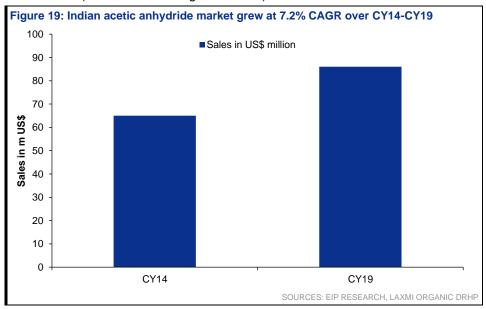
Business analysis: Ketene/diketene and specialty intermediates

Global demand for ketene/diketene and specialty intermediates rose by 6-9% CAGR for CY14-19 ➤



Acetic anhydrie is one of the principal ketene derivatives >

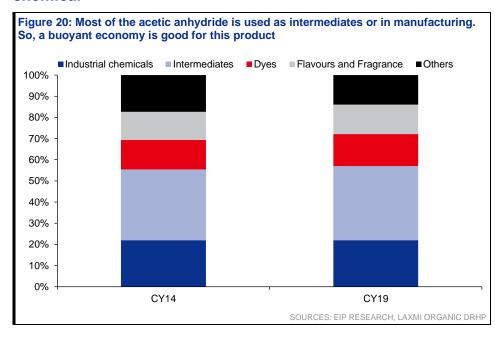
The global acetic anhydride market reached a volume of 2.5m-2.8mt and a value of US\$2.5bn-3bn in 2019 (Source: DRHP). Major global producers of acetic anhydride include Jubilant Life Sciences, Celanese Corporation, DuPont, Sasol Ltd and SABIC, among others. The Indian acetic anhydride market was worth US\$86m in CY19 and the growth rate in value terms for the last five years was 7.2% CAGR (Source: Laxmi Organic DRHP).



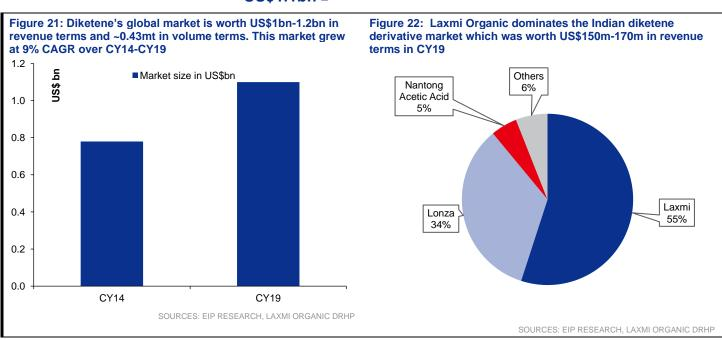




In India acetic anhydride is used primarily as an intermediate chemical >



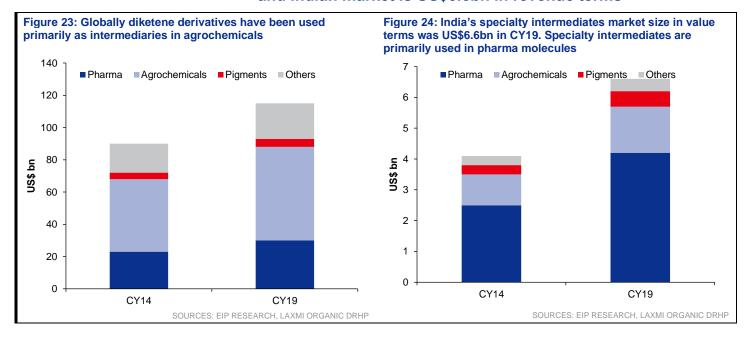
Global diketene and diketene derivative market is quite small at US\$1.1bn ➤



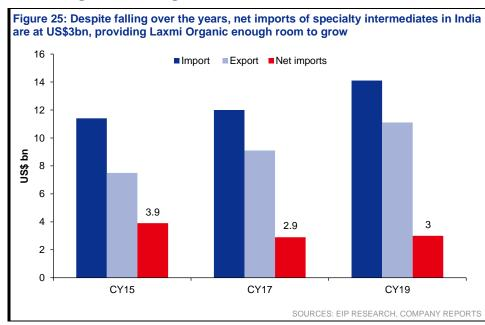




Global specialty intermediates derivative market is US\$115bn and Indian market is US\$6.6bn in revenue terms ➤



India is still a net importer of specialty intermediates, hence Laxmi Organic could grow in the domestic market ➤



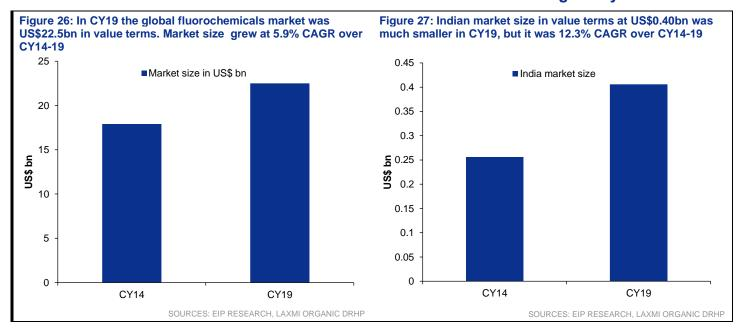
Business analysis: Fluorochemicals an option value, at best

Laxmi Organic is venturing into fluorochemicals, which remains an option value for the company as of now, in our view. According to Laxmi Organic's DRHP, the plant will be commissioned in 4QFY22. We do not expect any significant revenue addition till FY24F.

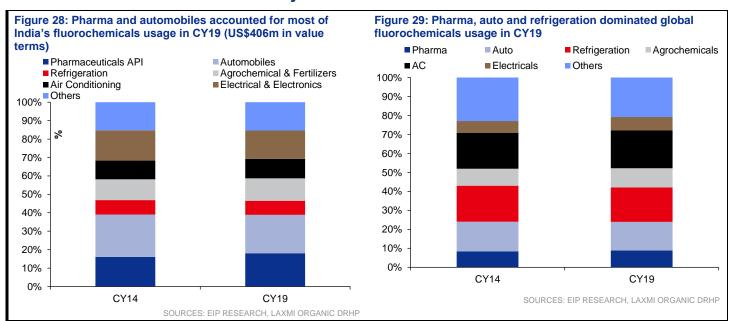




Fluorochemicals is an attractive market globally and in India



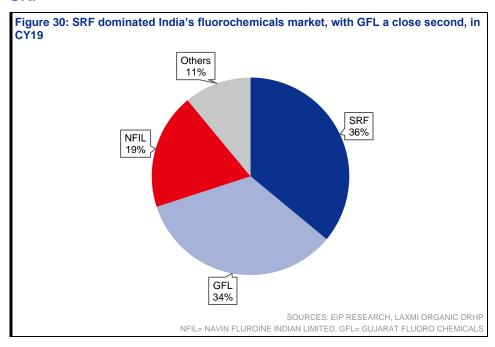
Globally and in India, pharma, automobiles and refrigeration mainly use fluorochemicals ➤







Indian market is competitive and has established players like SRF ▶



Fluorochemcials business has high entry barriers >

Through its acquisition of Miteni (Not Rated), Laxmi Organic acquired the technical knowhow to make fluorochemicals. However, fluorochemicals are mostly intermediaries and to be successful:

- One needs to develop a close understanding of customer production processes and then position its products.
- Most customers should have established supply chains and a new entry (if at all) will be on a trial basis. One can become a trusted supplier over multiple quarters of successful deliveries.
- The Indian market is highly competitive with the presence of SRF (Add, TP Rs6,227, CMP Rs5,278), Navin Fluorine (Hold, Rs2,599, CMP Rs2,441) and Gujarat Fluorochemicals (Not Rated, FLUOROCH IN, CMP Rs580).

Fluorochemicals could contribute to revenue from 2HFY23F >

Laxmi Organic's fluorochemicals plant will be commissioned by 4QFY22 (Source: DRHP). We expect any material contribution to come only from 2HFY23F.

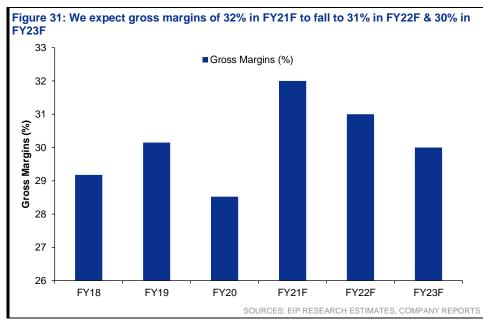




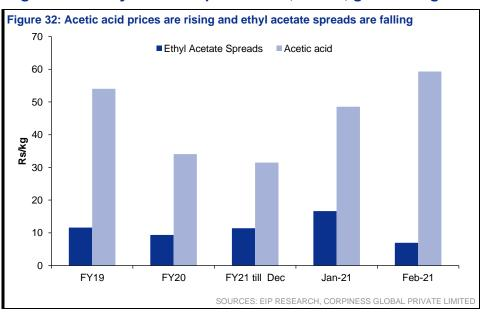
Earnings and valuation

We forecast revenue CAGR of 11% and PAT CAGR of 14% over FY21F-23F. We expect EPS growth to decline after significant growth in FY19-21F, during which time we expect EPS to have grown at 23.4% CAGR and revenue at 3.7% CAGR. Going forward, we believe revenue growth will be determined by acetyl and SI volume growth. Laxmi Organic has spare capacities of 47kt in acetyl and 31k in SI (as on FY21F). While investors expect Laxmi Organic to dominate SI, we believe acetyls (specifically ethyl acetate) will drive growth in the near to medium term.

GMs likely to fall in FY22F, may remain depressed in FY23F ➤



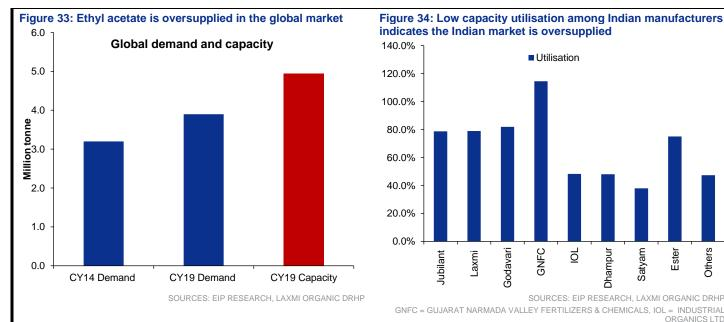
Rise in acetic acid prices (in line with crude prices) will be negative for ethyl acetate spreads and, hence, gross margins ➤

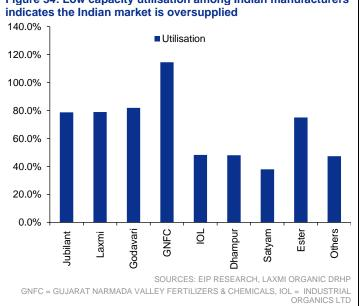




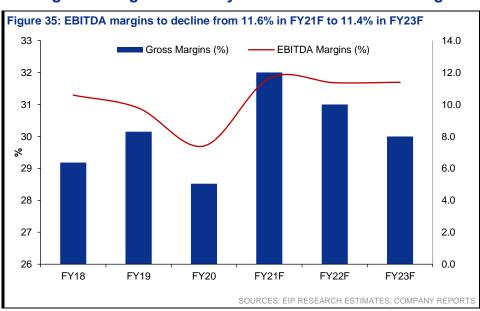


Like any ethyl acetate producer Laxmi Organic has no pricing power in an oversupplied market





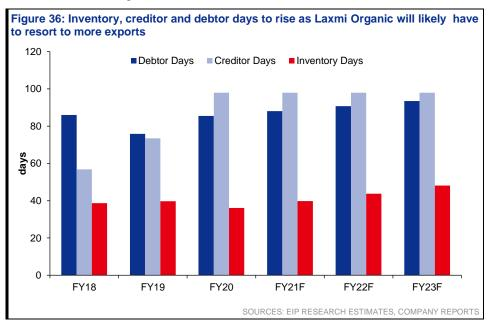
Fall in gross margins will likely lead to fall in EBITDA margins▶



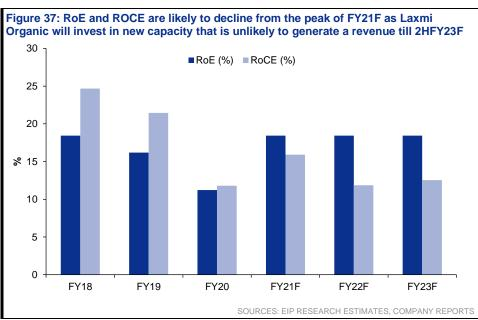




Inventories likely to rise in FY21F-FY23F ➤



RoE and RoCE to remain subpar ➤



With asset utilisation high, low profitablity will likely result in subpar RoE ➤

FY18	FY19	FY20	FY21F	FY22F	FY23F
5.08	4.65	3.12	6.58	6.80	6.94
1.54	1.55	1.43	0.92	0.97	0.98
2.36	2.26	2.51	1.61	1.52	1.51
18.4	16.2	11.2	9.8	10.0	10.3
-	5.08 1.54 2.36	5.08 4.65 1.54 1.55 2.36 2.26	5.08 4.65 3.12 1.54 1.55 1.43 2.36 2.26 2.51	5.08 4.65 3.12 6.58 1.54 1.55 1.43 0.92 2.36 2.26 2.51 1.61	5.08 4.65 3.12 6.58 6.80 1.54 1.55 1.43 0.92 0.97 2.36 2.26 2.51 1.61 1.52





Prefer P/E (to DCF & EV/EBITDA) to value Laxmi Organic ➤

We value Laxmi Organic on a P/E basis as we consider it a more appropriate valuation method for chemical companies over DCF or EV/EBITDA. In our view, DCF is not a suitable valuation method for Laxmi Organic as the earnings of chemical companies are highly cyclical and forecasting longer-term earnings is difficult. Also, we think a balance sheet-based valuation is inappropriate as shortterm debt may rise because of inventory cycles, distorting the balance sheet for a short period (in many cases, for only one quarter).

We value stock at 20x FY23F EPS. Initiate with Reduce rating ➤

Figure 39: Target price valuation	
FY22F EPS (Rs)	4.8
FY23F EPS (Rs)	5.5
One-year forward P/E (x)	20
Target price (Rs)	110
	SOURCES: EIP RESEARCH ESTIMATES, COMPANY REPORTS

We value Laxmi Organic at 20x FY23F EPS, which is at a 40% discount to PI Industries (Add, TP Rs2,505, CMP Rs2,266) and SRF (Add, TP Rs6,227, CMP Rs2,287).

- We forecast revenue CAGR of 11% and PAT CAGR of 14% over FY21F-23F. Going forward we expect revenue growth to be determined by volume growth in the acetyl and SI businesses. While investors believe Laxmi Organic will lead in the SI vertical, we believe acetyls (specifically ethyl acetate) will lead in the near to medium term. As acetyls are oversupplied commodity-grade products, we expect Laxmi Organic's EBITDA margins to remain volatile which do not justify similar multiples as PI Industries or SRF.
- Laxmi Organic is foraying into fluorochemicals after acquiring technology from Miteni. We have no way to judge future ramp-up and client acceptance of fluorochemicals products. All we know is that this field is highly competitive and has many entry barriers. While Laxmi Organic could succeed in this segment, we are not confident of its current prospects.
- While we have built in only 1% gross margin decline in FY22F, acetic acid prices are rising and could pose downside risk to our EPS estimates. Hence, we assign a lower multiple on FY23F EPS which could have significant downside risk. We initiate coverage with a Reduce rating and a TP of Rs110.
- Laxmi Organic's RoEs are much lower than those of PI Industries, UPL and SRF. Once the dust settles after the "IPO gains" (share price rise on IPO opening day) the stock will settle to much lower P/E multiples, in our view.

Peer comparison

		Closing	Target			Market	EV/EB	ITDA (x)		P/BV (x)	F	RoE (%)		P/E (x)
Company	Bloomberg Ticker	Price (LC)	Price* (LC)	% Upside	Patina	cap (US\$ m)	CY21F	CY22F	CY21F	CY22F	CY21F	CY22F	CY21F	CY22F
UPL Ltd	UPLL IN	621	578	-7%	HOLD	6,535	9.3	8.4	2	1.7	14.4	13.9	18.3	15.1
Rallis India Ltd	RALI IN	269	355	32%	ADD	720	13.3	12	3.3	2.9	16.5	15.7	21.4	19.8
SRF Limited	SRF IN	5,348	6,227	16%	ADD	4,365	18.9	16.3	4.9	4.2	18.8	17.6	29.8	25.8
PI Industries Limited	PI IN	2,316	2,505	8%	ADD	4,841	30.6	23.2	6.2	5.7	17.9	15.6	45.2	38
Vinati Organics Ltd	VO IN	1,419	1,603	13%	ADD	2,009	40.9	29.7	10	8.4	20.1	23.3	53.2	39
Dhanuka Agritech	DAGRI IN	701	689	-2%	REDUCE	450	13	11.9	4.2	3.5	26.3	22.7	17.1	16.8
Heranba Industries Ltd	HERANBA IN	637	457	-28%	REDUCE	351	17.5	17.8	6	4.9	34.5	24.9	24.2	25.4
Anupam Rasayan India Ltd	ANURAS IN	542	379	-30%	REDUCE	745	44.1	40.8	3.8	3.4	3.7	6.7	136.8	53.4
Laxmi Organic Ltd	LXCHEM IN	184	110	-40%	REDUCE	671	15.9	16.5	3.6	3.2	12.3	10.5	38.6	32.3
Aarti Industries	ARTO IN	1,368	1,087	-21%	REDUCE	3,282	23.2	21.7	6.2	5	16.1	13.1	34.6	22
Navin Fluorine International Ltd	NFIL IN	2,501	2,599	4%	HOLD	1,706	41.7	33.5	7.9	7.1	12.8	15.4	54	48.6
Bayer	BAYN GR	53	NR	NR	NR	61,977	7.7	7.1	1.2	1.1	7.7	7.7	9.1	8.3
BASF	BAS GR	69	NR	NR	NR	74,826	8.6	8.4	1.5	1.5	2.8	2.8	16.5	15.5
Corteva	CTVA US	46	NR	NR	NR	34,088	13	11.5	1.4	1.3	3.4	3.4	25	21





Risks

- The risk to our estimates and TP primarily emanates from the fluorochemicals business. In our view, a leader like SRF took a decade to get this business right. In our view, a leader like SRF took a decade to get this business right. If Laxmi Organic is able to meet market challenges successfully, it could trade at higher multiples.
- A rapid fall in crude prices will lead to a fall in acetic acid prices. Eventually this
 will lead to a fall in ethyl acetate prices as well. However, in the mid term the
 company could make higher EBITDA margins for a quarter or so. Higher
 EBITDA margins could lead to higher EPS estimates and, hence, higher stock
 prices.
- We expect 10-12% volume growth for the company over FY21-23F. However, a global tailwind on the demand side could lead to higher volume growth and, hence, EPS.
- Ethanol is another key raw material for Laxmi Organic. A fall in its prices will be positive for EPS and stock price, in our view.

SWOT Analysis

Figure 41: Laxmi Organic	
Strengths	Weaknesses
Proven chemistry skills in acetyls, ketene and diketene.	Acetyls, which form a major part of revenue, are oversupplied. Hence, the company has no pricing power.
Opportunities	Threats
Venturing into the manufacture of fluorochemicals is an opportunity.	Rising crude prices are a risk for the company's EPS.
	SOURCES: EIP RESEARCH ESTIMATES, COMPANY REPORTS

Annexure

Laxmi Organic was set up nearly three decades ago to manufacture alcohol-based chemicals. In its early days, it focused mainly on producing bulk chemicals. Subsequently, Laxmi progressed up the value chain and started producing ethanol downstream and manufacturing solvents in India. In the past decade, it expanded its capabilities to specialty intermediates. Diketene's addition into the product portfolio solidified its position as a leading manufacturer of fine and specialty chemicals in India.

Figure 42: Key manage	ement profiles
Satej Nabar, ED and CEO Laxmi Organic	Satej Nabar has been associated with Laxmi Organic Industries Limited since Apr 2020. He holds a Bachelor of Mechanical Engineering and a Master of Plastic Engineering from the University of Bombay and is a chartered engineer registered with the Institution of Engineers (India). During his stint of nearly three decades with a global chemicals major and Indian companies, Mr Nabar has held many positions of responsibility across geographies in the polymers, petrochemicals, and specialty chemicals industries. He has handled numerous functions, including sales and marketing, business development, technical services, corporate strategy, innovation, projects and manufacturing.
Partha Roy Choudhary, CFO Laxmi Organic	Partha Roy Chowdhury is the Chief Financial Officer of the company. He joined Laxmi Organic Industries in Jan 2016. He is an associate member of the Institute of Chartered Accountants of India. He has more than 31 years of experience in building and leading businesses through complex operational issues, financial restructuring, international expansion and capital market transactions. He has been associated previously with Navin Fluorine International Limited, Arvind Mafatlal Group, ESAB India Limited and Indian Oxygen Limited.
	SOURCE: COMPANY WEBSITE





60.0

30.0

0.0

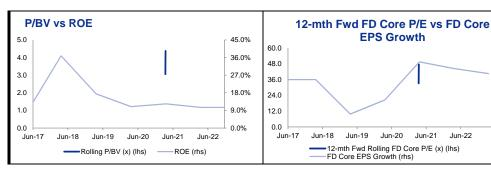
-30.0

-60.0

-90.0

Jun-21

BY THE NUMBERS



(Rs mn)	Mar-19A	Mar-20A	Mar-21F	Mar-22F	Mar-23F
Total Net Revenues	15,685	15,341	16,875	18,563	20,790
Gross Profit	4,729	4,376	5,400	5,754	6,237
Operating EBITDA	1,533	1,135	1,964	2,109	2,368
Depreciation And Amortisation	(441)	(489)	(531)	(593)	(647)
Operating EBIT	1,092	647	1,433	1,516	1,720
Financial Income/(Expense)	(170)	(140)	(140)	(20)	(20)
Pretax Income/(Loss) from Assoc.	(5)				
Non-Operating Income/(Expense)	58	45	45	188	186
Profit Before Tax (pre-EI)	976	551	1,338	1,683	1,887
Exceptional Items		257			
Pre-tax Profit	976	808	1,338	1,683	1,887
Taxation	(252)	(106)	(373)	(424)	(484)
Exceptional Income - post-tax					
Profit After Tax	724	702	965	1,259	1,402
Minority Interests					
Preferred Dividends					
FX Gain/(Loss) - post tax					
Other Adjustments - post-tax					
Net Profit	724	702	965	1,259	1,402
Recurring Net Profit	724	479	965	1,259	1,402
Fully Diluted Recurring Net Profit	724	479	965	1,259	1,402

Cash Flow					
(Rs mn)	Mar-19A	Mar-20A	Mar-21F	Mar-22F	Mar-23F
EBITDA	1,533	1,135	1,964	2,109	2,368
Cash Flow from Invt. & Assoc.					
Change In Working Capital	567	1,006	(385)	(475)	(627)
(Incr)/Decr in Total Provisions					
Other Non-Cash (Income)/Expense		(55)	(45)	(188)	(186)
Other Operating Cashflow	223	169	328	206	242
Net Interest (Paid)/Received	(170)	(140)	(140)	(20)	(20)
Tax Paid	(276)	(155)	(373)	(424)	(484)
Cashflow From Operations	1,877	1,960	1,348	1,209	1,292
Capex	(975)	(771)	(400)	(1,500)	(1,500)
Disposals Of FAs/subsidiaries	2	2			
Acq. Of Subsidiaries/investments					
Other Investing Cashflow	(252)	211	45	188	186
Cash Flow From Investing	(1,225)	(558)	(355)	(1,312)	(1,314)
Debt Raised/(repaid)	(423)	(171)		(902)	
Proceeds From Issue Of Shares	1	(821)	5,980		
Shares Repurchased					
Dividends Paid	(18)	(21)			
Preferred Dividends					
Other Financing Cashflow	(188)	(224)	140	20	20
Cash Flow From Financing	(627)	(1,238)	6,120	(882)	20
Total Cash Generated	24	165	7,113	(985)	(2)
Free Cashflow To Equity	228	1,231	993	(1,005)	(22)
Free Cashflow To Firm	821	1,543	1,133	(84)	(2)

SOURCES: EIP RESEARCH, COMPANY REPORTS







BY THE NUMBERS...cont'd

Balance Sheet					
(Rs mn)	Mar-19A	Mar-20A	Mar-21F	Mar-22F	Mar-23F
Total Cash And Equivalents	467	447	7,280	6,255	6,213
Total Debtors	3,262	3,594	4,072	4,613	5,322
Inventories	1,707	1,519	1,838	2,224	2,740
Total Other Current Assets	812	910	910	910	910
Total Current Assets	6,249	6,469	14,099	14,002	15,184
Fixed Assets	3,631	3,938	3,807	4,714	5,567
Total Investments					
Intangible Assets	141	114	114	114	114
Total Other Non-Current Assets	125	186	186	186	186
Total Non-current Assets	3,896	4,237	4,106	5,014	5,867
Short-term Debt	667	336	336	336	336
Current Portion of Long-Term Debt					
Total Creditors	3,156	4,116	4,528	4,981	5,578
Other Current Liabilities	775	834	834	834	834
Total Current Liabilities	4,597	5,287	5,699	6,152	6,749
Total Long-term Debt	746	902	902		
Hybrid Debt - Debt Component					
Total Other Non-Current Liabilities	107	84	84	84	84
Total Non-current Liabilities	854	985	985	84	84
Total Provisions	193	161	161	161	161
Total Liabilities	5,643	6,433	6,845	6,396	6,994
Shareholders Equity	4,498	4,269	11,357	12,615	14,053
Minority Interests	3	4	4	4	4
Total Equity	4,502	4,273	11,361	12,619	14,057

Key Ratios					
	Mar-19A	Mar-20A	Mar-21F	Mar-22F	Mar-23F
Revenue Growth	14.0%	(2.2%)	10.0%	10.0%	12.0%
Operating EBITDA Growth	5.3%	(25.9%)	72.9%	7.4%	12.3%
Operating EBITDA Margin	9.8%	7.4%	11.6%	11.4%	11.4%
Net Cash Per Share (Rs)	(3.78)	(3.51)	22.91	22.44	22.29
BVPS (Rs)	17.98	18.97	43.07	47.84	53.29
Gross Interest Cover	6.44	4.61	10.22	75.79	86.02
Effective Tax Rate	25.8%	13.1%	27.9%	25.2%	25.7%
Net Dividend Payout Ratio					
Accounts Receivables Days	75.67	81.55	82.90	85.38	87.21
Inventory Days	52.73	53.70	53.39	57.87	62.24
Accounts Payables Days	88.23	121.02	137.48	135.48	132.41
ROIC (%)	13.6%	9.8%	20.2%	20.4%	18.5%
ROCE (%)	18.3%	11.0%	15.6%	11.7%	12.5%
Return On Average Assets	8.9%	5.4%	7.4%	6.8%	7.1%

SOURCES: EIP RESEARCH, COMPANY REPORTS





Chemicals | India Laxmi Organic Industries Ltd | March 30, 2021

DISCLAIMER

This report (including the views and opinions expressed therein, and the information comprised therein) has been prepared for and is distributed by CGS-CIMB, by Earnest Innovation Partners Private Ltd. (EIP) pursuant to an arrangement between EIP and CGS-CIMB. EIP is not an affiliate of CGS-CIMB. EIP is held 100% by Siri Shubhan Investment Advisory and Management Private Ltd. As on the date of this report, EIP does not have any group companies or associates. EIP is registered with SEBI as a Research Analyst vide Registration No. INH000007793. Pursuant to a trademark agreement, EIP has adopted "INCRED" as its trademark for use in this report.

The term "EIP" shall, unless the context otherwise requires, mean EIP and its affiliates, subsidiaries and related companies. The term "CGS-CIMB" shall denote, where appropriate, the relevant entity distributing or disseminating the report in the particular jurisdiction referenced below, or, in every other case except as otherwise stated herein, CGS-CIMB Securities International Pte. Ltd. and its affiliates, subsidiaries and related corporations This report is not directed to, or intended for distribution to or use by, any person or entity who is a citizen or resident of or located in any locality, state, country or other jurisdiction where such distribution, publication, availability or use would be contrary to law or regulation and remains subject to the "Restrictions on Distribution" set out below. If your status has changed or the distribution restrictions set out below impact your ability to receive this report please contact your usual CGS-CIMB representative.

By accepting this report, the recipient hereof represents and warrants that he is entitled to receive such report in accordance with the restrictions set forth below and agrees to be bound by the limitations contained herein (including the "Restrictions on Distributions" set out below). Any failure to comply with these limitations may constitute a violation of law and limit our ability to provide reports to you.

This report is being supplied to you strictly on the basis that it will remain confidential. No part of this report may be (i) copied, photocopied, duplicated, stored or reproduced in any form by any means; or (ii) redistributed or passed on, directly or indirectly, to any other person in whole or in part, for any purpose without the prior written consent of EIP or CGS-CIMB.

The information contained in this report is prepared from data believed to be correct and reliable at the time of issue of this report.

Under the terms of the agreement between EIP and CGS-CIMB, EIP is not required to issue regular reports on the subject matter of this report at any frequency and it may cease to do so or change the periodicity of reports at any time. Neither EIP nor CGS-CIMB is under any obligation to update this report in the event of a material change to the information contained in this report. Neither EIP nor CGS-CIMB has any and will accept any, obligation to (i) check or ensure that the contents of this report remain current, reliable or relevant; (ii) ensure that the content of this report constitutes all the information a prospective investor may require; (iii) ensure the adequacy, accuracy, completeness, reliability or fairness of any views, opinions and information, and accordingly, EIP and its affiliates/group companies and/or CGS-CIMB, its affiliates and related persons including China Galaxy International Financial Holdings Limited ("CGIFHL") and CIMB Group Sdn. Bhd. ("CIMBG") and their respective related corporations (and their respective directors, associates, connected persons and/or employees) shall not be liable in any manner whatsoever for any consequences (including but not limited to any direct, indirect or consequential losses, loss of profits and damages) of any reliance thereon or usage thereof. In particular, CGS-CIMB disclaims all responsibility and liability for the views and opinions set out in this report.

Unless otherwise specified, this report is based upon reasonable sources. Such sources will, unless otherwise specified, for market data, be market data and prices available from the main stock exchange or market where the relevant security is listed, or, where appropriate, any other market. Information on the accounts and business of company(ies) will generally be based on published statements of the company(ies), information disseminated by regulatory information services, other publicly available information and information resulting from our research. Whilst every effort is made to ensure that statements of facts made in this report are accurate, all estimates, projections, forecasts, expressions of opinion and other subjective judgments contained in this report are based on assumptions considered to be reasonable as of the date of the document in which they are contained and must not be construed as a representation that the matters referred to therein will occur. Past performance is not a reliable indicator of future performance. The value of investments may go down as well as up and those investing may, depending on the investments in question, lose more than the initial investment. No report shall constitute an offer or an invitation by or on behalf of EIP and its affiliates/group companies, to any person to buy or sell any investments.

By EIP producing this report for CGS-CIMB, EIP has confirmed to CGS-CIMB that the opinions expressed are based on information it believes to be accurate and complete and obtained through reliable public or other non-confidential sources at the time made. (Information barriers and other arrangements may be established where necessary to prevent conflicts of interests arising. However, the analyst(s) may receive compensation that is based on his/their coverage of company(ies) in the performance of his/their duties or the performance of his/their recommendations. In reviewing this report, an investor should be aware that any or all of the foregoing, among other things, may give rise to real or potential conflicts of interest. Additional information is, subject to the duties of confidentiality, available on request.

The report is not a "prospectus" as defined under Indian Law, including the Companies Act, 2013, and is not, and shall not be, approved by, or filed or registered with, any Indian regulator, including any Registrar of Companies in India, SEBI, any Indian stock exchange, or the Reserve Bank of India. No offer, or invitation to offer, or solicitation of subscription with respect to any such securities listed or proposed to be listed in India is being made, or intended to be made, to the public, or to any member or section of the public in India, through or pursuant to this report

The research analysts, strategists or economists principally responsible for the preparation of this research report are segregated from the other activities of EIP. Information barriers and other arrangements have been established, as required, to prevent any conflicts of interests.

EIP may have issued other reports (based on technical analysis, event specific, short term views etc.) that are inconsistent with and reach different conclusion from the information presented in this report.

Holding of Analysts/Relatives of Analysts, EIP and Associates of EIP in the covered securities, as on the date of publishing of this report





Laxmi Organic Industries Ltd | March 30, 2021

	Analyst/ Relative	Entity/ Associates
any financial interests in the company covered in this report (subject company) and nature of such financial interest	NO	NO
actual/beneficial ownership of 1% or more in securities of the subject company at the end of the month immediately preceding the date of publication of the research report or date of the public appearance;	NO	NO
any other material conflict of interest at the time of publication of the research report or at the time of public appearance	NO	NO
received any compensation from the subject company in the past twelve months for investment banking or merchant banking or brokerage services or investment advisory or depository or distribution from the subject company in the last twelve months for products/services other than investment banking or merchant banking or broker- age services or investment advisory or depository or distribution from the subject company in the last twelve months	NO	NO
managed or co-managed public offering of securities for the subject company in the last twelve months	NO	NO
received any compensation or other benefits from the subject company or third party in connection with the research report	NO	NO
served as an officer, director or employee of the subject company	NO	NO
been engaged in market making activity for the subject company	NO	NO

Analyst declaration

- The analyst responsible for the production of this report hereby certifies that the views expressed herein accurately and exclusively reflect his
 or her personal views and opinions about any and all of the issuers or securities analysed in this report and were prepared independently and
 autonomously in an unbiased manner.
- No part of the compensation of the analyst(s) was, is, or will be directly or indirectly related to the inclusion of specific recommendations(s) or view(s) in this report or based any specific investment banking transaction.
- The analyst(s) has(have) not had any serious disciplinary action taken against him/her(them).
- The analyst, strategist, or economist does not have any material conflict of interest at the time of publication of this report.
- The analyst(s) has(have) received compensation based upon various factors, including quality, accuracy and value of research, overall firm performance, client feedback and competitive factors.

CGS-CIMB DISCLOSURES

Country	CGS-CIMB Entity	Regulated by
Hong Kong	CGS-CIMB Securities (Hong Kong) Limited	Securities and Futures Commission Hong Kong
India	CGS-CIMB Securities (India) Private Limited	Securities and Exchange Board of India (SEBI)
Indonesia	PT CGS-CIMB Sekuritas Indonesia	Financial Services Authority of Indonesia
Malaysia	CGS-CIMB Securities Sdn. Bhd.	Securities Commission Malaysia
Singapore	CGS-CIMB Research Pte. Ltd.	Monetary Authority of Singapore
South Korea	CGS-CIMB Securities (Hong Kong) Limited, Korea Branch	Financial Services Commission and Financial Supervisory Service
Thailand	CGS-CIMB Securities (Thailand) Co. Ltd.	Securities and Exchange Commission Thailand

Other Significant Financial Interests:

As of 28th February 2021 CGS-CIMB does not:

- (i) have a proprietary position in the securities (which may include but not be limited to shares, warrants, call warrants and/or any other derivatives) in the company(ies) covered in this report except for the following:
 - (a) Nil
- (ii) act as market maker or have assumed an underwriting commitment in securities of the company(ies) covered in this report except for the following:

 (a) Nil
- (iii) perform or seek to perform significant investment banking, advisory, underwriting or placement services for or relating to the company(ies) covered in this report and/or solicit such investment, advisory or other services from the company(ies) covered in this report except for the following:
- (a) Nil





Laxmi Organic Industries Ltd | March 30, 2021

CGS-CIMB, its affiliates, related corporations (including CGIFHL, CIMBG and their respective related corporations) and/or their respective directors, associates, connected parties and/or employees and/or EIP and/or its affiliates and/or its Directors/employees may own or have positions in securities of the company(ies) covered in this report or any securities related thereto and may from time to time add to or dispose of, or may be materially interested in, any such securities.

CGS-CIMB, its affiliates and related corporations (including CGIFHL, CIMBG and their respective related corporations) and/or EIP and/or its affiliates and/or its Directors/employees may do and seek to do business with the company(ies) covered in this research report and may from time to time (a) buy/sell the securities covered in this report, from time to time and/or (b) act as market maker or have assumed an underwriting commitment in securities of such company(ies), and/or (c) may sell them to or buy them from customers on a principal basis and/or (d) may also perform or seek to perform significant investment banking, advisory, underwriting or placement services for or relating to such company(ies) and/or (e) solicit such investment, advisory or other services from any entity mentioned in this report and/or (f) act as a lender/borrower to such company and may earn brokerage or other compensation. However, Analysts are forbidden to acquire, on their own account or hold securities (physical or uncertificated, including derivatives) of companies in respect of which they are compiling and producing financial recommendations or in the result of which they play a key part

This report does not purport to contain all the information that a prospective investor may require. Neither CGS-CIMB nor any of its affiliates (including CGIFHL, CIMBG and their related corporations) make any guarantee, representation or warranty, express or implied, as to the adequacy, accuracy, completeness, reliability or fairness of any such information and opinion contained in this report. Neither CGS-CIMB nor any of its affiliates nor their related persons (including CGIFHL, CIMBG and their related corporations) shall be liable in any manner whatsoever for any consequences (including but not limited to any direct, indirect or consequential losses, loss of profits and damages) of any reliance thereon or usage thereof.

This report is general in nature and has been prepared for information purposes only. It is intended for circulation amongst CGS-CIMB's and its affiliates' (including CGIFHL's, CIMBG's and their respective related corporations') clients generally and does not have regard to the specific investment objectives, financial situation and the particular needs of any specific person who may receive this report. The information and opinions in this report are not and should not be construed or considered as an offer, recommendation or solicitation to buy or sell the subject securities, related investments or other financial instruments or any derivative instrument, or any rights pertaining thereto.

Investors are advised to make their own independent evaluation of the information contained in this report, consider their own individual investment objectives, financial situation and particular needs and consult their own professional and financial advisers as to the legal, business, financial, tax and other aspects before participating in any transaction in respect of the securities of company(ies) covered in this report. The securities of such company(ies) may not be eligible for sale in all jurisdictions or to all categories of investors.

The report is not a "prospectus" as defined under Indian Law, including the Companies Act, 2013, and is not, and shall not be, approved by, or filed or registered with, any Indian regulator, including any Registrar of Companies in India, SEBI, any Indian stock exchange, or the Reserve Bank of India. No offer, or invitation to offer, or solicitation of subscription with respect to any such securities listed or proposed to be listed in India is being made, or intended to be made, to the public, or to any member or section of the public in India, through or pursuant to this report

Restrictions on Distributions

Australia: Despite anything in this report to the contrary, this research is prepared for and provided in Australia by CGS-CIMB Securities (Singapore) Pte. Ltd. and CGS-CIMB Securities (Hong Kong) Limited. This research is only available in Australia to persons who are "wholesale clients" (within the meaning of the Corporations Act 2001 (Cth) and is supplied solely for the use of such wholesale clients and shall not be distributed or passed on to any other person. You represent and warrant that if you are in Australia, you are a "wholesale client". This research is of a general nature only and has been prepared without taking into account the objectives, financial situation or needs of the individual recipient. CGS-CIMB Securities (Singapore) Pte. Ltd. and CGS-CIMB Securities (Hong Kong) Limited do not hold, and are not required to hold an Australian financial services license. CGS-CIMB Securities (Singapore) Pte. Ltd. and CGS-CIMB Securities (Hong Kong) Limited rely on "passporting" exemptions for entities appropriately licensed by the Monetary Authority of Singapore (under ASIC Class Order 03/1102) and the Securities and Futures Commission in Hong Kong (under ASIC Class Order 03/1103).

Canada: This report has not been prepared in accordance with the disclosure requirements of Dealer Member Rule 3400 – Research Restrictions and Disclosure Requirements of the Investment Industry Regulatory Organization of Canada. For any research report distributed by CIBC, further disclosures related to CIBC conflicts of interest can be found at https://researchcentral.cibcwm.com.

China: For the purpose of this report, the People's Republic of China ("PRC") does not include the Hong Kong Special Administrative Region, the Macau Special Administrative Region or Taiwan. The distributor of this report has not been approved or licensed by the China Securities Regulatory Commission or any other relevant regulatory authority or governmental agency in the PRC. This report contains only marketing information. The distribution of this report is not an offer to buy or sell to any person within or outside PRC or a solicitation to any person within or outside of PRC to buy or sell any instruments described herein. This report is being issued outside the PRC to a limited number of institutional investors and may not be provided to any person other than the original recipient and may not be reproduced or used for any other purpose.

France: Only qualified investors within the meaning of French law shall have access to this report. This report shall not be considered as an offer to subscribe to, or used in connection with, any offer for subscription or sale or marketing or direct or indirect distribution of financial instruments and it is not intended as a solicitation for the purchase of any financial instrument.

Germany: This report is only directed at persons who are professional investors as defined in sec 31a(2) of the German Securities Trading Act (WpHG). This publication constitutes research of a non-binding nature on the market situation and the investment instruments cited here at the time of the publication of the information.

The current prices/yields in this issue are based upon closing prices from Bloomberg as of the day preceding publication. Please note that neither the German Federal Financial Supervisory Agency (BaFin), nor any other supervisory authority exercises any control over the content of this report.

Hong Kong: This report is prepared for and distributed in Hong Kong by CGS-CIMB Securities (Hong Kong) Limited ("CHK") which is licensed in Hong Kong by the Securities and Futures Commission for Type 1 (dealing in securities) and Type 4 (advising on securities) activities. Any investors wishing to purchase or otherwise deal in the securities covered in this report should contact the Head of Sales at CHK. The views and opinions in this report are our own as of the date hereof and are subject to change. If the Financial Services and Markets Act of the United Kingdom or the rules of the Financial Conduct Authority apply to a recipient, our obligations owed to such recipient therein are unaffected. CHK has no obligation to update its





Chemicals | India Laxmi Organic Industries Ltd | March 30, 2021

opinion or the information in this report.

This publication is strictly confidential and is for private circulation only to clients of CHK.

India: This report is prepared by EIPfor and distributed in India by EIP or CGS-CIMB Securities (India) Private Limited ("CGS-CIMB India"), as the case may be. CGS-CIMB India is a subsidiary of CGS-CIMB Securities International Pte. Ltd. which is in turn is a 50:50 joint venture company of CGIFHL and CIMBG. The details of the members of the group of companies of CGS-CIMB can be found at www.cgs-cimb.com, CGIFHL at www.chinastock.com.hk/en/ACG/ContactUs/index.aspx and CIMBG at www.cimb.com/en/who-we-are.html. CGS-CIMB India is registered with the National Stock Exchange of India Limited and BSE Limited as a trading and clearing member (under the Securities and Exchange Board of India (Stock Brokers and Sub-Brokers) Regulations, 1992. . CGS-CIMB India is registered with SEBI (SEBI Registration Number: INZ000209135) as a Research Analyst (INH000000669) pursuant to the SEBI (Research Analysts) Regulations, 2014 ("Regulations").

By EIP producing this report for CGS-CIMB, EIP has confirmed to CGS-CIMB that the research analysts, strategists or economists principally responsible for the preparation of this report are segregated from the other activities of EIP and they have received compensation based upon various factors, including quality, accuracy and value of research, firm profitability or revenues, client feedback and competitive factors. Research analysts', strategists' or economists' compensation is not linked to investment banking or capital markets transactions performed or proposed to be performed by EIP, CGS-CIMB India or its affiliates.

This report does not take into account the particular investment objectives, financial situations, or needs of the recipients. It is not intended for and does not deal with prohibitions on investment due to law/jurisdiction issues etc. which may exist for certain persons/entities. Recipients should rely on their own investigations and take their own professional advice before investment.

CGS-CIMB India does not have actual / beneficial ownership of 1% or more securities of the subject company in this report, at the end of the month immediately preceding the date of publication of this report. However, since affiliates of CGS-CIMB India are engaged in the financial services business, they might have in their normal course of business financial interests or actual / beneficial ownership of one per cent or more in various companies including the subject company in this report.

CGS-CIMB India or its associates, may: (a) from time to time, have long or short position in, and buy or sell the securities of the subject company in this report; or (b) be engaged in any other transaction involving such securities and earn brokerage or other compensation or act as a market maker in the financial instruments of the subject company in this report or act as an advisor or lender/borrower to such company or may have any other potential conflict of interests with respect to any recommendation and other related information and opinions.

CGS-CIMB India, and their respective associates have not received any compensation for investment banking, merchant banking or brokerage services from the subject company mentioned in the report in the past 12 months.

CGS-CIMB India, and their respective associates have not managed or co-managed public offering of securities for the subject company mentioned in the report in the past 12 months.

Indonesia: This report is prepared for and distributed in Indonesia by PT CGS-CIMB Sekuritas Indonesia ("CGS-CIMB Indonesia"). The views and opinions in this report is prepared from data believed to be correct and reliable at the time of issue of this report and are subject to change. CGS-CIMB Indonesia has no obligation to update the opinion or the information in this report. This report is for private circulation only to clients of CGS-CIMB Indonesia. Neither this report nor any copy hereof may be distributed in Indonesia or to any Indonesian citizens wherever they are domiciled or to Indonesian residents except in compliance with applicable Indonesian capital market laws and regulations.

This report is not an offer of securities in Indonesia. The securities referred to in this report have not been registered with the Financial Services Authority (Otoritas Jasa Keuangan) pursuant to relevant capital market laws and regulations, and may not be offered or sold within the territory of the Republic of Indonesia or to Indonesian citizens through a public offering or in circumstances which constitute an offer within the meaning of the Indonesian capital market law and regulations.

Ireland: CGS-CIMB is not an investment firm authorised in the Republic of Ireland and no part of this document should be construed as CGS-CIMB acting as, or otherwise claiming or representing to be, an investment firm authorised in the Republic of Ireland.

Malaysia: This report is prepared for and distributed in Malaysia by CGS-CIMB Securities Sdn. Bhd. ("CGS-CIMB Malaysia") solely for the benefit of and for the exclusive use of our clients. Recipients of this report are to contact CGS-CIMB Malaysia, at 29th Floor Menara CIMB No. 1 Jalan Stesen Sentral 2, Kuala Lumpur Sentral 50470 Kuala Lumpur, Malaysia, in respect of any matters arising from or in connection with this report. CGS-CIMB Malaysia has no obligation to update, revise or reaffirm the opinion or the information in this report after the date of this report.

New Zealand: In New Zealand, this report is for distribution only to persons who are wholesale clients pursuant to section 5C of the Financial Advisers Act 2008.

Singapore: This report is prepared for and distributed in Singapore by CGS-CIMB Research Pte Ltd ("CGS-CIMBR"). CGS-CIMBR is a financial adviser licensed under the Financial Advisers Act, Cap 110 ("FAA") for advising on investment products, by issuing or promulgating research analyses or reports, whether in electronic, print or other form. Accordingly, CGS-CIMBR is subject to the applicable rules under the FAA unless it is able to avail itself to any prescribed exemptions.

Recipients of this report are to contact CGS-CIMB Research Pte Ltd, 50 Raffles Place, #16-02 Singapore Land Tower, Singapore in respect of any matters arising from, or in connection with this report. CGS-CIMBR has no obligation to update the opinion or the information in this report. This publication is strictly confidential and is for private circulation only. If you have not been sent this report by CGS-CIMBR directly, you may not rely, use or disclose to anyone else this report or its contents.

If the recipient of this report is not an accredited investor, expert investor or institutional investor, CGS-CIMBR accepts legal responsibility for the contents of the report without any disclaimer limiting or otherwise curtailing such legal responsibility. If the recipient is an accredited investor, expert investor or institutional investor, the recipient is deemed to acknowledge that CGS-CIMBR is exempt from certain requirements under the FAA and its attendant regulations, and as such, is exempt from complying with the following:

- (a) Section 25 of the FAA (obligation to disclose product information);
- (b) Section 27 of the FAA (duty not to make recommendation with respect to any investment product without having a reasonable basis where you may be reasonably expected to rely on the recommendation);
- (c) MAS Notice on Information to Clients and Product Information Disclosure [Notice No. FAA-N03];





Laxmi Organic Industries Ltd | March 30, 2021

- (d) MAS Notice on Recommendation on Investment Products [Notice No. FAA-N16];
- (e) Section 36 of the FAA (obligation on disclosure of interest in specified products); and
- (f) any other laws, regulations, notices, directive, guidelines, circulars and practice notes which relates to the above, to the extent permitted by applicable laws, as may be amended from time to time, and any other laws, regulations, notices, directive, guidelines, circulars, and practice notes as we may notify you from time to time. In addition, the recipient who is an accredited investor, expert investor or institutional investor acknowledges that as CGS-CIMBR is exempt from Section 27 of the FAA, the recipient will also not be able to file a civil claim against CGS-CIMBR for any loss or damage arising from the recipient's reliance on any recommendation made by CGS-CIMBR which would otherwise be a right that is available to the recipient under Section 27 of the FAA.

CGS-CIMBR, its affiliates and related corporations, their directors, associates, connected parties and/or employees may own or have positions in specified products of the company(ies) covered in this report or any specified products related thereto and may from time to time add to or dispose of, or may be materially interested in, any such specified products. Further, CGS-CIMBR, its affiliates and its related corporations do and seek to do business with the company(ies) covered in this report and may from time to time act as market maker or have assumed an underwriting commitment in specified products of such company(ies), may sell them to or buy them from customers on a principal basis and may also perform or seek to perform significant investment banking, advisory, underwriting or placement services for or relating to such company(ies) as well as solicit such investment, advisory or other services from any entity mentioned in this report.

As of CGS-CIMBR does not have a proprietary position in the recommended specified products in this report.

CGS-CIMBR makes a market on the specified products.

CGS-CIMBR does not make a market on other specified products mentioned in the report.

South Korea: This report is prepared for and distributed in South Korea by CGS-CIMB Securities (Hong Kong) Limited, Korea Branch ("CGS-CIMB Korea") which is licensed as a cash equity broker, and regulated by the Financial Services Commission and Financial Supervisory Service of Korea. In South Korea, this report is for distribution only to professional investors under Article 9(5) of the Financial Investment Services and Capital Market Act of Korea ("FSCMA").

Spain: This document is a research report and it is addressed to institutional investors only. The research report is of a general nature and not personalised and does not constitute investment advice so, as the case may be, the recipient must seek proper advice before adopting any investment decision. This document does not constitute a public offering of securities.

CGS-CIMB is not registered with the Spanish Comision Nacional del Mercado de Valores to provide investment services.

Sweden: This report contains only marketing information and has not been approved by the Swedish Financial Supervisory Authority. The distribution of this report is not an offer to sell to any person in Sweden or a solicitation to any person in Sweden to buy any instruments described herein and may not be forwarded to the public in Sweden.

Switzerland: This report has not been prepared in accordance with the recognized self-regulatory minimal standards for research reports of banks issued by the Swiss Bankers' Association (Directives on the Independence of Financial Research).

Thailand: This report is prepared for and distributed in Thailand by CGS-CIMB Securities (Thailand) Co. Ltd. ("CGS-CIMB Thailand") based upon sources believed to be reliable (but their accuracy, completeness or correctness is not guaranteed). The statements or expressions of opinion herein were arrived at after due and careful consideration for use as information for investment. Such opinions are subject to change without notice and CGS-CIMB Thailand has no obligation to update its opinion or the information in this report.

CGS-CIMB Thailand may act or acts as Market Maker, and issuer and offerer of Derivative Warrants and Structured Note which may have the following securities as its underlying securities. Investors should carefully read and study the details of the derivative warrants in the prospectus before making investment decisions.

AAV, ADVANC, AEONTS, AMATA, AOT, AWC, BANPU, BBL, BCH, BCP, BCPG, BDMS, BEC, BEM, BGC, BGRIM, BH, BJC, BPP, BTS, CBG, CENTEL, CHG, CK, CKP, COM7, CPALL, CPF, CPN, DELTA, DTAC, EA, EGCO, EPG, ERW, ESSO, GFPT, GLOBAL, GPSC, GULF, GUNKUL, HANA, HMPRO, INTUCH, IRPC, IVL, JAS, JMT, KBANK, KCE, KKP, KTB, KTC, LH, MAJOR, MBK, MEGA, MINT, MTC, ORI, OSP, PLANB, PRM, PSH, PSL, PTG, PTT, PTTEP, PTTGC, QH, RATCH, RS, SAWAD, SCB, SCC, SGP, SPALI, SPRC, STA, STEC, STPI, SUPER, TASCO, TCAP, THAI, THANI, THG, TISCO, TKN, TMB, TOA, TOP, TPIPP, TQM, TRUE, TTW, TU, VGI, WHA, BEAUTY, JMART, LPN, SISB, WORK.

Corporate Governance Report:

The disclosure of the survey result of the Thai Institute of Directors Association ("IOD") regarding corporate governance is made pursuant to the policy of the Office of the Securities and Exchange Commission. The survey of the IOD is based on the information of a company listed on the Stock Exchange of Thailand and the Market for Alternative Investment disclosed to the public and able to be accessed by a general public investor. The result, therefore, is from the perspective of a third party. It is not an evaluation of operation and is not based on inside information.

The survey result is as of the date appearing in the Corporate Governance Report of Thai Listed Companies. As a result, the survey result may be changed after that date. CGS-CIMB Thailand does not confirm nor certify the accuracy of such survey result.

Score Range:	90 - 100	80 – 89	70 - 79	Below 70 or	No Survey Result
Description:	Excellent	Very Good	Good	N/A	





Laxmi Organic Industries Ltd | March 30, 2021

United Arab Emirates: The distributor of this report has not been approved or licensed by the UAE Central Bank or any other relevant licensing authorities or governmental agencies in the United Arab Emirates. This report is strictly private and confidential and has not been reviewed by, deposited or registered with UAE Central Bank or any other licensing authority or governmental agencies in the United Arab Emirates. This report is being issued outside the United Arab Emirates to a limited number of institutional investors and must not be provided to any person other than the original recipient and may not be reproduced or used for any other purpose. Further, the information contained in this report is not intended to lead to the sale of investments under any subscription agreement or the conclusion of any other contract of whatsoever nature within the territory of the United Arab Emirates.

United Kingdom and European Economic Area (EEA): In the United Kingdom and European Economic Area, this material is prepared for and being distributed by CGS-CIMB Securities (UK) Limited ("CGS-CIMB UK"). CGS-CIMB UK is authorized and regulated by the Financial Conduct Authority and its registered office is at 27 Knightsbridge, London, SW1X7YB. The material distributed by CGS-CIMB UK has been prepared in accordance with CGS-CIMB's policies for managing conflicts of interest arising as a result of publication and distribution of this material. This material is for distribution only to, and is solely directed at, selected persons on the basis that those persons: (a) are eligible counterparties and professional clients of CGS-CIMB UK; (b) have professional experience in matters relating to investments falling within Article 19(5) of the Financial Services and Markets Act 2000 (Financial Promotion) Order 2005 (as amended, the "Order"), (c) fall within Article 49(2)(a) to (d) ("high net worth companies, unincorporated associations etc") of the Order; (d) are outside the United Kingdom subject to relevant regulation in each jurisdiction, material(all such persons together being referred to as "relevant persons"). This material is directed only at relevant persons and must not be acted on or relied on by persons who are not relevant persons. Any investment or investment activity to which this material relates is available only to relevant persons and will be engaged in only with relevant persons.

This material is categorised as non-independent for the purposes of CGS-CIMB UK and therefore does not provide an impartial or objective assessment of the subject matter and does not constitute independent research. Consequently, this material has not been prepared in accordance with legal requirements designed to promote the independence of research and will not be subject to any prohibition on dealing ahead of the dissemination of research. Therefore, this material is considered a marketing communication.

United States: This report is prepared for and distributed in the United States of America by CGS-CIMB Securities (USA) Inc, a U.S. registered broker-dealer and an affiliate of CGS-CIMB Securities Sdn. Bhd., CGS-CIMB Research Pte Ltd, PT CGS-CIMB Sekuritas Indonesia, CGS-CIMB Securities (Thailand) Co. Ltd, CGS-CIMB Securities (Hong Kong) Limited and CGS-CIMB Securities (India) Private Limited, and is distributed solely to persons who qualify as "U.S. Institutional Investors" as defined in Rule 15a-6 under the Securities and Exchange Act of 1934. This communication is only for Institutional Investors whose ordinary business activities involve investing in shares, bonds, and associated securities and/or derivative securities and who have professional experience in such investments. Any person who is not a U.S. Institutional Investor or Major Institutional Investor must not rely on this communication. The delivery of this report to any person in the United States of America is not a recommendation to effect any transactions in the securities discussed herein, or an endorsement of any opinion expressed herein. CGS-CIMB Securities (USA) Inc, is a FINRA/SIPC member and takes responsibility for the content of this report. For further information or to place an order in any of the above-mentioned securities please contact a registered representative of CGS-CIMB Securities (USA) Inc.

CGS-CIMB Securities (USA) Inc. has managed or co-managed a public offering of securities in the past 12 months.

CGS-CIMB Securities (USA) Inc. has not managed or co-managed a public offering of any of the securities mentioned in the past 12 months.

CGS-CIMB Securities (USA) Inc. has received compensation for investment banking services in the past 12 months.

CGS-CIMB Securities (USA) Inc. has not received compensation for investment banking services from any of the company mentioned in the past 12 months.

CGS-CIMB Securities (USA) Inc. expects to receive or intend to seek compensation for investment banking services within the next 3 months.

CGS-CIMB Securities (USA) Inc. neither expects to receive nor intends to seek compensation for investment banking services from any of the company mentioned within the next 3 months.

As of the end of the month immediately preceding the date of publication of this report, CGS-CIMB Securities (USA) Inc. beneficially owns 1% or more of any class of common equity securities.

United States Third-Party Disclaimer: If this report is distributed in the United States of America by Raymond James & Associates, Inc ("RJA"), this report is third-party research prepared for and distributed in the United States of America by RJA pursuant to an arrangement between RJA and CGS-CIMB Securities International Pte. Ltd. ("CGS-CIMB"). CGS-CIMB is not an affiliate of RJA. This report is distributed solely to persons who qualify as "U.S. Institutional Investors" or as "Major U.S. Institutional Investors" as defined in Rule 15a-6 under the Securities and Exchange Act of 1934, as amended. This communication is only for U.S. Institutional Investors or Major U.S. Institutional Investor whose ordinary business activities involve investing in shares, bonds, and associated securities and/or derivative securities and who have professional experience in such investments. Any person who is not a U.S. Institutional Investor or Major U.S. Institutional Investor must not rely on this communication. The delivery of this report to any person in the U.S. is not a recommendation to effect any transactions in the securities discussed herein, or an endorsement of any opinion expressed herein. If you are receiving this report in the U.S from RJA, a FINRA/SIPC member, it takes responsibility for the content of this report. For further information or to place an order in any of the above-mentioned securities please contact a registered representative of CGS-CIMB Securities (USA) Inc. or RJA.

Other jurisdictions: In any other jurisdictions, except if otherwise restricted by laws or regulations, this report is only for distribution to professional, institutional, or sophisticated investors as defined in the laws and regulations of such jurisdictions.





Laxmi Organic Industries Ltd | March 30, 2021

Corporate Governance Report of Thai Listed Companies (CGR). CG Rating by the Thai Institute of Directors Association (Thai IOD) in 2019, Anti-Corruption 2019

ADVANC - Excellent, Certified, AEONTS - Good, n/a, AH - Very Good, n/a, AMATA - Excellent, Declared, ANAN - Excellent, Declared, AOT -Excellent, n/a, AP - Excellent, Certified, ASP - Very Good, Certified, BAM - not available, n/a, BANPU - Excellent, Certified, BAY - Excellent, Certified, BBL - Very Good, Certified, BCH - Good, Certified, BCP - Excellent, Certified, BCPG - Excellent, Certified, BDMS - Very Good, n/a, BEAUTY - Good, n/a, BEC - Very Good, n/a, BGRIM - Very Good, Declared, BH - Good, n/a, BJC - Very Good, n/a, BJCHI - Very Good, Certified, BLA - Very Good, Certified, BPP - Very Good, Declared, BR - Good, n/a, BTS - Excellent, Certified, CBG - Very Good, n/a, CCET - Good, n/a, CENTEL - Very Good, Certified, CHAYO - Good, n/a, CHG - Very Good, Declared, CK - Excellent, n/a, COL - Excellent, Declared, CPALL -Excellent, Certified, CPF - Excellent, Certified, CPN - Excellent, Certified, CPNREIT - not available, n/a, CRC - not available, n/a, DELTA - Excellent, Declared, DEMCO - Excellent, Certified, DDD - Very Good, n/a, DIF - not available, n/a, DREIT - not available, n/a, DTAC - Excellent, Certified, EA - Excellent, n/a, ECL - Very Good, Certified, EGCO - Excellent, Certified, EPG - Very Good, n/a, ERW - Very Good, n/a, GFPT - Excellent, Certified, GGC - Excellent, Certified, GLOBAL - Very Good, n/a, GLOW - Very Good, Certified, GPSC - Excellent, Certified, GULF - Very Good, n/a, GUNKUL - Excellent, Certified, HANA - Excellent, Certified, HMPRO - Excellent, Certified, HUMAN - Good, n/a, ICHI - Excellent, Declared, III - Excellent, n/a, INTUCH - Excellent, Certified, IRPC - Excellent, Certified, ITD - Very Good, n/a, IVL - Excellent, Certified, JASIF - not available, n/a, BJC - Very Good, n/a, JMT - Very Good, n/a, KBANK - Excellent, Certified, KCE - Excellent, Certified, KKP - Excellent, Certified, KSL - Excellent, Certified, KTB - Excellent, Certified, KTC - Excellent, Certified, LH - Excellent, n/a, LPN - Excellent, Certified, M - Very Good, Certified, MACO - Very Good, n/a. MAJOR - Very Good, n/a. MAKRO - Excellent, Certified, MALEE - Excellent, Certified, MC - Excellent, Certified, MCOT - Excellent, Certified, MEGA - Very Good, n/a, MINT - Excellent, Certified, MK - Very Good, n/a, MTC - Excellent, n/a, NETBAY - Very Good, n/a, OSP - Very Good, n/a, PLANB - Excellent, Certified, PLAT - Very Good, Certified, PR9 - Excellent, n/a, PSH - Excellent, Certified, PSTC - Very Good, Certified, PTT -Excellent, Certified, PTTEP - Excellent, Certified, PTTGC - Excellent, Certified, QH - Excellent, Certified, RATCH - Excellent, Certified, ROBINS -Excellent, Certified, RS - Excellent, n/a, RSP - not available, n/a, S - Excellent, n/a, SAPPE - Very Good, Declared, SAT - Excellent, Certified, SAWAD - Very Good, n/a, SC - Excellent, Certified, SCB - Excellent, Certified, SCC - Excellent, Certified, SCN - Excellent, Certified, SF - Good, n/a, SHR - not available, n/a, SIRI - Very Good, Certified, SPA - Good, n/a, SPALI - Excellent, n/a, SPRC - Excellent, Certified, STA - Very Good, Certified, STEC - Excellent, n/a, SVI - Excellent, Certified, SYNEX - Excellent, Certified, TASCO - Excellent, Certified, TCAP - Excellent, Certified, THANI - Excellent, Certified, TIPCO - Very Good, Certified, TISCO - Excellent, Certified, TKN - Very Good, n/a, TMB - Excellent, Certified, TNR -Very Good, Certified, TOP - Excellent, Certified, TPCH - Good, n/a, TPIPP - Good, n/a, TRUE - Excellent, Certified, TU - Excellent, Certified, TVO -Excellent, Declared, UNIQ - not available, n/a, VGI - Excellent, Certified, WHA - Excellent, Certified, WHART - not available, n/a, WICE - Excellent, Certified, WORK - Good, n/a.

- 1 CG Score 2019 from Thai Institute of Directors Association (IOD)
- 2 AGM Level 2018 from Thai Investors Association

Recommendation Framework

3 Companies participating in Thailand's Private Sector Collective Action Coalition Against Corruption programme (Thai CAC) under Thai Institute of Directors (as of November 30, 2018) are categorised into:

companies that have declared their intention to join CAC, and companies certified by CAC.

- 4 The Stock Exchange of Thailand : the record of listed companies with corporate sustainable development "Thai sustainability Investment 2018" included:
- SET and mai listed companies passed the assessment conducted by the Stock Exchange of Thailand: THSI (SET) and THSI (mai)

SET listed companies passed the assessment conducted by the Dow Jones Sustainability Indices (DJSI)

The stock's total return is expected to exceed 10% over the next 12 months. The stock's total return is expected to be between 0% and positive 10% over the next 12 months. The stock's total return is expected to fall below 0% or more over the next 12 months. In a stock is defined as the sum of the: (i) percentage difference between the target price and the current price and (ii) the forward net it. Stock price targets have an investment horizon of 12 months. Definition:
The stock's total return is expected to fall below 0% or more over the next 12 months. of a stock is defined as the sum of the: (i) percentage difference between the target price and the current price and (ii) the forward net k. Stock price targets have an investment horizon of 12 months.
of a stock is defined as the sum of the: (i) percentage difference between the target price and the current price and (ii) the forward net k. Stock price targets have an investment horizon of 12 months.
k. Stock price targets have an investment horizon of 12 months.
Definition:
An Overweight rating means stocks in the sector have, on a market cap-weighted basis, a positive absolute recommendation.
A Neutral rating means stocks in the sector have, on a market cap-weighted basis, a neutral absolute recommendation.
An Underweight rating means stocks in the sector have, on a market cap-weighted basis, a negative absolute recommendation.
Definition:
An Overweight rating means investors should be positioned with an above-market weight in this country relative to benchmark.
A Neutral rating means investors should be positioned with a neutral weight in this country relative to benchmark.
An Underweight rating means investors should be positioned with a below-market weight in this country relative to benchmark.