India

Overweight (no change)

Highlighted Companies Cyient DLM Ltd

ADD, TP Rs880, Rs659 close

Cyient DLM offers electronics solutions for mission-critical applications with high entry barriers in regulated sectors like aerospace & defence, medical technology and industrials. The company has built a healthy client base in the past with a strong parentage. We currently have an ADD rating on the stock.

Kaynes Technology ADD, TP Rs2800, Rs2424 close

Kaynes Technology focuses on lowvolume, high-mix business with specialized product offerings for higher margins. The proportion of higher value-added services has increased over the past few quarters. We have an ADD rating on the stock.

Syrma SGS Technology

ADD, TP Rs660, Rs568 close

Syrma has a strong EMS portfolio, which has moved towards the consumer segment. It aims for strategic acquisitions to increase scale, market share and new products, and expects to improve wallet share, geographic reach, and client base. We have an ADD rating on the stock.

Summary Valuation Metrics

P/E (x)	Mar24-F	Mar25-F	Mar26-F
Cyient DLM Ltd	76.76	46.35	31.39
Kaynes Technology	75.57	57.54	40.61
Syrma SGS Technology	67.73	44.24	30.62
P/BV (x)	Mar24-F	Mar25-F	Mar26-F
Cyient DLM Ltd	5.41	4.84	4.2
Kaynes Technology	12.3	10.14	8.11
Syrma SGS Technology	5.95	5.24	4.48
Dividend Yield	Mar24-F	Mar25-F	Mar26-F
Cyient DLM Ltd	0%	0%	0%
Kaynes Technology	0%	0%	0%
Syrma SGS Technology	0%	0%	0%

EMS

OSAT: India to replicate Malaysian way

- OSAT is the back-end process in making semiconductors which involves chip packaging. Access to cheap labour & utilities acts as a key differentiator.
- Malaysian OSAT companies enjoy the highest EBITDA margin in this space, even higher than the market leaders, due to lower cost of manufacturing.
- We feel India has all the ingredients right from PLI incentives to power subsidy
 to succeed. Sustained push from the government is key in the near term.

Automobile sector to drive the next phase of OSAT business growth

The OSAT industry was previously dominated by mobile/communication device manufacturers. However, the communication market appears to be saturated, with OSATs having major exposure to this segment showing tepid growth. What is interesting to note is that semiconductor/OSAT companies having high exposure to the automobile sector are posting good QoQ numbers. A case in point is that of Infineon Tech, one of the largest automobile chip manufacturers. Amkor, the second-largest OSAT, is also showing good growth, compared to the market leader ASE, which is lagging due to its mobile/PC sector exposure. Advanced driving assistance (ADAS) and autonomous vehicle segments are driving this growth, with these segments expected to post a 20-25% CAGR over the next five years. Kaynes Technology also has a significant exposure to the PCB requirements of the automotive sector (~38% in FY23), and hence, presents an interesting optionality for the company as and when its OSAT division matures.

OSAT business to be margin-accretive for Kaynes Technology

Kaynes Technology has partnered with Globetronics, a Malaysian OSAT company, for technology transfer. The Malaysian OSAT industry is unique, in the sense that it tends to make higher EBITDA margin (~35%) vs. even market leaders like ASE/Amkor (~20%). In the OSAT space, companies generally tend to compete on lower labour costs coupled with access to cheaper utilities. Malaysian companies have access to cheapest electricity & water rates in Asia and rest of the world. In fact, power costs form around 8-10% of their revenue in the OSAT space. This, coupled with lower labor costs compared to Taiwan, makes Malaysian companies margin leaders in this space. We feel India has similar characteristics, which will help the OSAT industry to succeed. Hyderabad provides electricity at Rs7.7/kwh, marginally higher than the electricity rate in Penang (Rs6.4/kwh). Moreover, labour costs in India are cheaper compared to Malaysia, suggesting that Kaynes Technology will be able to improve its current EBITDA margin profile of 14-15%.

Kaynes Technology's OSAT plant to generate lucrative RoCE

Kaynes Technology to invest Rs28.5bn in its Telangana plant, out of which Rs7.12bn will be borne by the state government via incentives and Rs14.3bn will be met by the central government. Hence, the company will be investing only Rs7.13bn in the said project. We expect it to generate an asset turn ratio of 0.4-0.6x at peak capacity utilization, while attaining an EBITDA margin of 14-15%. This will result in RoCE generation of 20% at the lower band, which, we believe, is quite healthy.

Research Analyst(s)

Vipraw SHRIVASTAVA T (91) 22 4161 1565 E vipraw.srivastava@incredresearch.com Arafat SAIYED T (91) 22 4161 1500 E arafat.saiyed@incredcapital.com Anirvan DIVAKERA T (91) 22 4161 1500 E anirvan.divakera@incredresearch.com

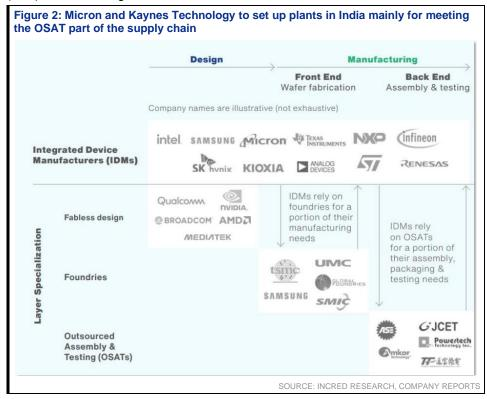
EBITDA Margin/Asset Turns	0.2	0.4	0.6	0.8	1
10%	3%	11%	19%	27%	35%
11%	4%	13%	21%	30%	39%
12%	5%	14%	24%	33%	43%
13%	5%	16%	26%	37%	47%
14%	6%	17%	29%	40%	51%
15%	7%	19%	31%	43%	55%

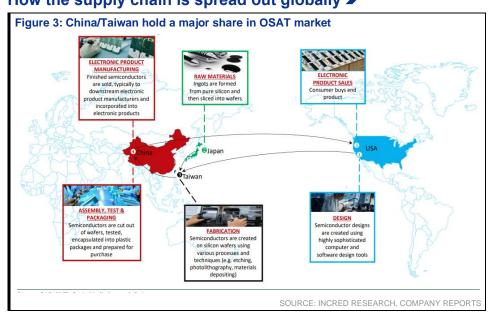
What is OSAT? >

Outsourced Semiconductor and Testing (OSAT) players have an extremely important role in the semiconductor industry, as they are the bridge that covers the gap between semiconductor foundries and end-consumers. OSAT companies are contracted by semiconductor design companies, such as Intel, AMD and Nvidia and are told to execute based on their designs. Intel, for instance, outsources its chip packaging to various OSATs for assembly and test services before they ship the chip to its customers. As of 2020-end, the OSAT market was valued at US\$31.6bn and is expected to touch US\$49.7bn, growing at a CAGR of 7.3% over the next five-to-six years. The increased demand from the automotive sector and IoT (Internet of Things)-connected devices are viewed as the main driving force in the foreseeable period.

Before moving ahead, let's look at the entire value chain >

The entire semiconductor value chain consists of integrated device manufacturers (IDM), fabless design, foundries and OSAT.

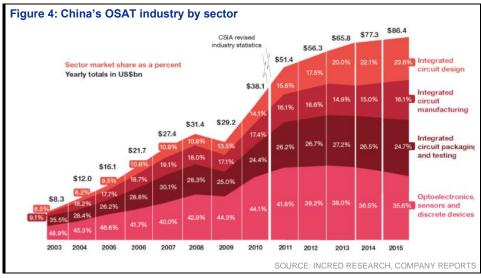




How the supply chain is spread out globally >

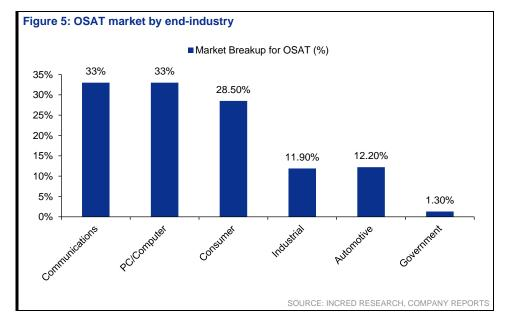
China's OSAT market ➤

At the end of 2015, China had 123 OSAT facilities in operation, representing 22% of the total number of worldwide OSAT facilities and 34% of worldwide OSAT manufacturing floor space (a proxy for potential manufacturing capacity). As a result, these facilities ranked first – in both the number of facilities and share of OSAT manufacturing floor space. This was noticeably ahead of Taiwan (with 93 facilities for just more than 21% of worldwide OSAT space) and Japan (113 facilities for 9% of OSAT space).



OSAT market by industry ➤

The smartphone segment has been the biggest source of revenue for OSAT providers, with more than 1bn shipments every year. Recently, the market has become saturated and is declining. With the macroeconomic headwinds prevailing in the US leading to decreased consumer spending, it has resulted in companies in this segment posting a weak set of numbers.



Automobile industry to drive the next phase of OSAT growth >

The growing popularity of electric vehicles and driverless vehicles have called for semiconductor technology advancements in the automotive industry, the ones that would make the space smarter and energy efficient. The applications of semiconductor chips in the automotive space are in the following areas:

- Improved connectivity: As drivers, we have become acquainted with using features like route mapping and road closure using in-vehicle GPS features that run by the integration of semiconductor technology in cars. High-grade legacy node semiconductors fine-tune preinstalled systems in the vehicle. The semiconductor is also used to process and sense key data of the vehicle's computing system, leading to reliable, accurate, and timely control of the vehicle.
- Advanced driving assistance: One of the key selling points of autonomous driving vehicles is their braking system which works in a fraction of seconds an area where the benefits of semiconductor technology in automobiles are most visible. The software powers features such as cruise control, emergency braking system, blind-spot detection systems, parking camera assist, collision-avoiding sensors, etc. in a way that they respond in real time.
- Autonomous vehicles: One of the biggest revolutions of the current times has been autonomous vehicles. These vehicles can move from one point to another without any human assistance in an 'autopilot mode' through the help of artificial intelligence or Al-based technology. To fine tune this heavily sophisticated model, advanced semiconductors are being used by the automotive industry.

Advanced driving assistance (ADA) is driving huge demand >

Vehicles in levels 0 through 2 (entry) achieve adequate performance with standard chips, but those in levels 2 (advanced) through 5 are expected to require a growing share of specialty silicon. Such chips are more efficient, enable rapid performance increases within vehicle systems, and allow the execution of complex software functionalities and analytics, such as those that enable sensor fusion of cameras, laser, LiDAR, and other devices. Many auto OEMs have started designing chips in-house and hence, are outsourcing the testing and packaging part to global OSAT companies.

Industrial Goods and Services | India EMS | December 06, 2023

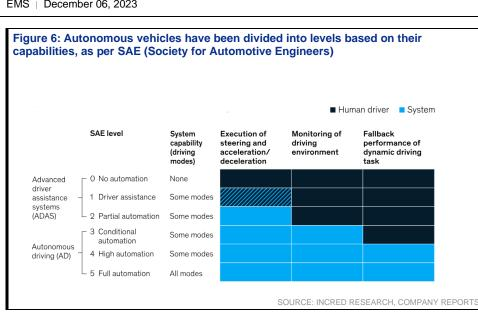
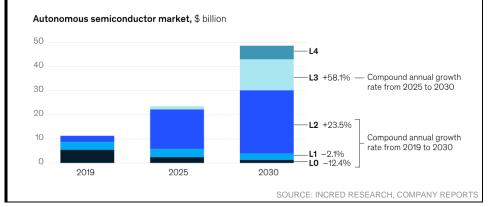


Figure 7: Complex SAE level i.e., L2 and L3, to post highest CAGR in the coming years



Automobile semiconductors are posting good growth when there is a downturn in the consumer space like phones/computers \rightarrow

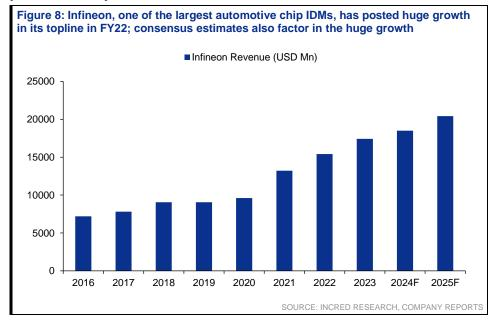
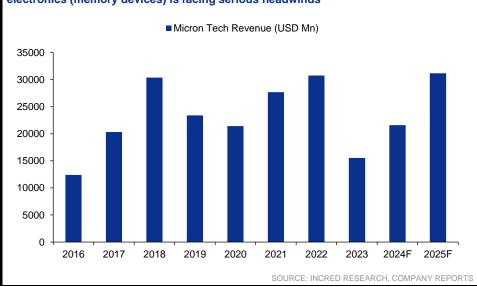


Figure 9: On the other hand, Micron Technologies, which mainly deals with consumer electronics (memory devices) is facing serious headwinds



Players in global OSAT market >

The OSAT market is a consolidated market, with the top 10 players combined having an 84% market share. Chinese and Taiwanese players dominate this space. The prospects for Kaynes Technology, which is entering this space via a technological partnership with Globetronics, a Malaysian OSAT player, will be discussed later in this report.

Figure 10: Reve	nue figures for to	op 10 OSAT	players					
Rank 2020	Rank 2019	Company	Area	Revenue 2019 (US\$ m)	Revenue 2020 (US\$ m)	Annual growth %	Market share in 2019	Market share in 2020
1	1	ASE	Taiwan, China	8352.144	7823.232	10.91%	30.50%	30.11%
2	2	Amkor	US	4009.824	4497.984	12.17%	14.64%	14.62%
3	3	JCET	China Mainland	3091.104	3681.072	19.09%	11.29%	11.96%
4	4	PTI	Taiwan, China	2192.112	2517.552	14.85%	8.01%	8.18%
5	5	TFME	China Mainland	1190.88	1553.616	30.46%	4.35%	5.05%
6	6	HUATIAN	China Mainland	1167.12	1209.6	3.64%	4.26%	3.93%
7	7	KYEC	Taiwan, China	840.096	957.024	13.92%	3.07%	3.11%
8	9	Chip MOS	Taiwan, China	675.648	760.464	12.55%	2.47%	2.47%
9	10	Chipbond	Taiwan, China	673.2	736.128	9.35%	2.46%	2.39%
10	8	UTAC	Singapore	700.416	662.4	-5.43%	2.56%	2.15%
Top 10 - total				22,893	25,839	12.87%	83.60%	83.98%
Other				4,490	4,929	9.77%	16.40%	16.02%
Total				27,383	30,768	12.36%	100.00%	100.00%
						SOURCE: IN	ICRED RESEARCH, C	OMPANY REPORTS

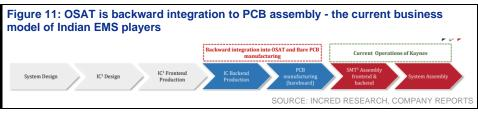
ASE vs. Amkor - leaders in OSAT space >

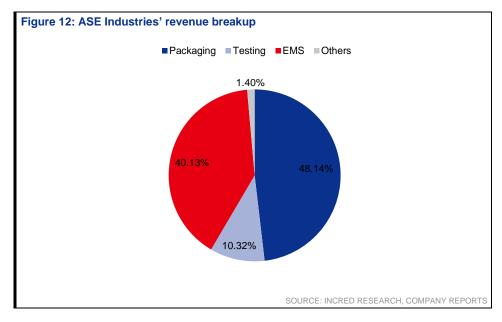
ASE and Amkor are the two largest OSAT companies in the world, with a combined 56% global sales market share. They both provide packaging and testing for leading IDMs and fabless chipmakers. Both companies also have exposure to a wide range of end-markets such as communications, automotive and computing devices. These companies not only stand to benefit from the development of 5G, AI and HPC technologies leading to increased chip complexity and demand, but the industry is also boosted by the trend of semiconductor companies outsourcing their packaging, testing and manufacturing requirements as they increasingly rely on independent providers of packaging and testing and electronic manufacturing services (EMS). As market leaders, ASE and Amkor are well positioned to benefit from these trends. However, there are several distinct features of these companies. To cite an example, in terms of business structure, ASE has a larger scale and a more diversified business along the value chain with its EMS business segment. Based in Taiwan, ASE also enjoys closer proximity to the highly active manufacturing Asian-Pacific region by having a strategic alliance with the world's largest fab TSMC (TSM). Nonetheless, Amkor is a global player with significant scale and has expanded after the strategic acquisition of JDevices, Japan's largest fab, to advance its automotive market growth strategy while ASE is counting on 5G business, with Qualcomm (QCOM) as a key partner. As

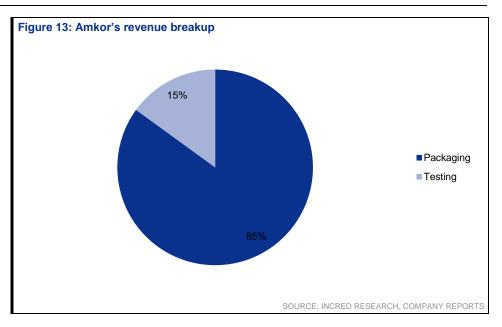
mentioned earlier in the report, due to high growth in the automotive OSAT space, it presents Amkor a unique opportunity due to its higher revenue exposure to the automotive division.

Kaynes Technology is following the ASE model >

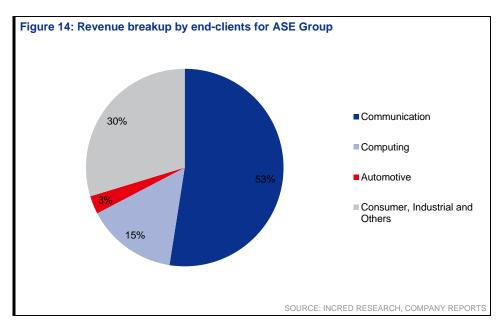
Between ASE and Amkor, ASE has a more diversified business, with complementary services providing electronic manufacturing services while Amkor provides only assembly and testing services. This makes ASE the one-stop shop for semiconductor companies to meet their packaging, testing and EMS needs. EMS refers to the process of value-added manufacturing and testing services involving electronic components, which follows the OSAT process in the value chain. Thus, it is more convenient for its customers as the company can fulfill all its needs along the value chain. This complementary relationship is one of the factors behind the company achieving its scale advantage, with EMS accounting for 40% of its revenue. The company's EMS business is also highly complementary with its largest end-market, communications, which is also the largest contributor to its EMS revenue, at 45%.

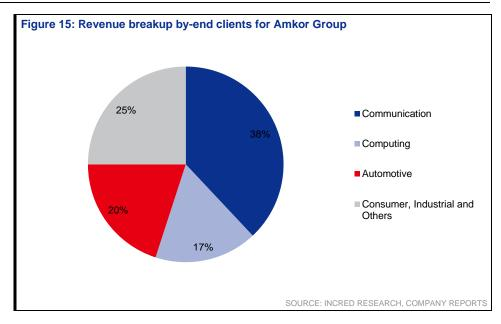








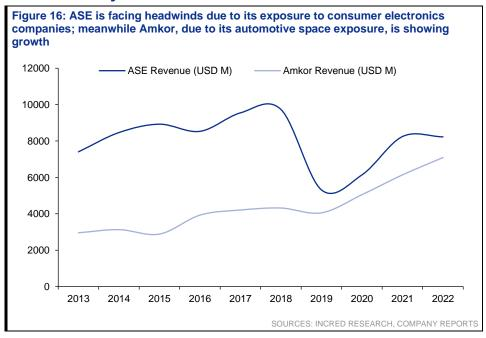




Strategic alliance between ASE and TSMC ➤

ASE, based in Taiwan, is one of the leading centres for outsourced semiconductor and electronics manufacturing in the world. Its close geographical proximity allows the company to benefit from strong manufacturing activity. The company has maintained a strategic alliance with TSMC since 1997, the largest dedicated foundry with a market share of 56% of foundry market revenue. The alliance has made ASE the preferred provider of packaging and testing services for TSMC clients. This allows ASE to benefit from leveraging TSMC's clients comprising leading companies such as Apple, Qualcomm, Nvidia, MediaTek and NXP Semiconductors, who account for nearly half of ASE's revenue. Apple, Qualcomm and MediaTek are major players in the smartphone processor market and are developing 5G chipsets that require advanced packaging capabilities which ASE can provide. Given the long-standing relationship between TSMC and ASE, the alliance between these companies is expected to continue as it enables them to provide a total semiconductor manufacturing solution along with close geographic advantage for both market leaders. This means that ASE should be able to continue counting on TSMC's clients comprising leading chipmakers.

Financial analysis of ASE and Amkor >



Industrial Goods and Services | India EMS | December 06, 2023







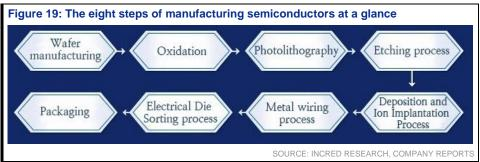
SOURCE: INCRED RESEARCH, COMPANY REPORTS

The eight-step process of manufacturing semiconductors >

- Wafer manufacturing: The main raw material for making semiconductors is • silicon. For silicon to turn into a semiconductor chip, it needs to go through eight processes, the first of which is wafer manufacturing. Semiconductors are stacked high and solid to form a complex structure like a high-rise building. Constructing a building starts with a foundation. A wafer is the foundation for semiconductors. Most wafers are made of silicon extracted from sand. First, sand is heated until it melts into a high purity liquid and then it is solidified by crystallization. The resultant silicon rods are called ingots. These ingots are sliced into a disc called wafers. The surface of the sliced wafer is rough and contains defects, and so polishing machines are used to polish the surface of a wafer. The reason is that defects on the surface could negatively affect the precision of circuits. If you look at the surface of wafer, you will see a biscuit pattern on the surface. This is because the word wafer comes from biscuit wafers. Because the larger the diameter, the greater the number of chips that can be produced per wafer. So, the diameter of wafers is becoming larger. As the resultant thin disc-shaped wafer is not conductive yet, a process to make wafers semi-conductive is required.
- Oxidation: Wafers, then go through the oxidation process, in which oxygen or water vapour is sprayed on the water surface to form a uniform oxide film. This

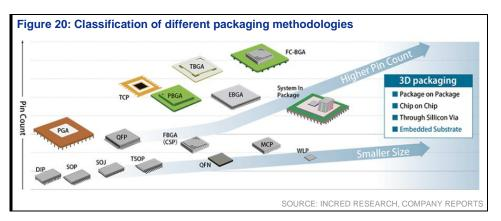
oxide film protects the wafer surface and protects current leakage between circuits.

- **Photolithography:** Just as you draw blueprints to build a building, you draw a circuit design onto a wafer, which is called the photolithography process. It is also called 'photo' in short, as it is like developing a photo taken from a film camera. With semiconductors, a photomask functions as the film. A photomask is a glass substrate with a computer-designed circuit pattern. To draw the circuit on the wafer, photoresist, a material that responds to light, is applied thinly and evenly on the oxide film previously placed on the wafer. Now, when light transfers the patterned photomask, the circuit is drawn on the wafer surface. After an inspection on the wafer, to check whether the pattern is drawn well, we move onto the next step.
- **Etching:** Now, unnecessary materials are carved out so that only the designed pattern remains. Using a liquid or gas etchant, unnecessary materials are selectively removed, to draw the desired design.
- **Deposition and ion implantation:** Let's imagine constructing a building on a semiconductor chip, smaller than a fingernail and thinner than a sheet of paper. The photolithography process and the etching process are repeated several times on the wafer, layer by layer. Here an insulating film, that separates the layers, is required. It is called a thin film. Coating a thin film at a desired molecular level on a wafer is called deposition. As the coating is so thin, precise and sophisticated technology is required to uniformly apply the thin film on a wafer. To give this semiconductor electrical characteristics, ion implantation is also required. A semiconductor made of silicon doesn't conduct electricity, but by adding impurities it conducts current. Hence, after all these processes, the wafer becomes conductive and numerous circuits are drawn on it.
- Metal wiring & EDS: It is the process of testing electrical characteristics to make sure that each individual chip has achieved the desired quality level. In other words, it is a testing step to sort out defective chips. Yield is the number of working chips relative to the maximum chip count on a single wafer. The semiconductor chips selected through the EDS process are made in a form suitable for devices.
- Packaging: The last and most important step, from an Indian perspective. This is the step where Micron Tech, Kaynes Technology, CG Power and others will be operating. The wafer completed through the previous process is cut into individual semiconductor chips that can be loaded on an electronic device. An individual chip must have a path to exchange electrical signals with the outside world and have a form to protect it from various external elements. The wafer is cut into individual chips and the diced or sawed chips are placed on the printed circuit board or PCB. In the bonding step, the contact point of the semiconductor chip placed on a substrate is connected with the contact point of the substrate. Finally, moulding finishes the chip package to its desired shape.



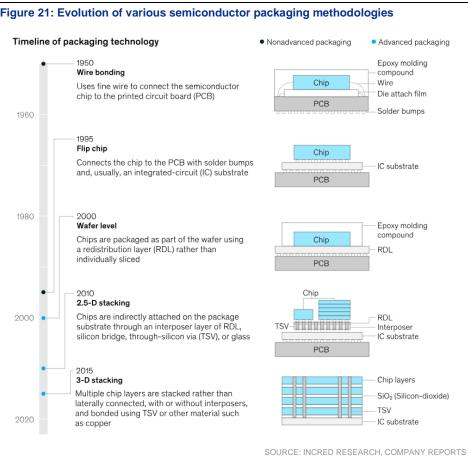
Delving deeper into semiconductor packaging >

Semiconductor packaging materials play an important role in protecting the integrated circuit or IC chips from the surrounding environment, ensuring electrical connection for the chip mounted on printed circuit boards or PCBs. High-speed, high integration and low power consumption ICs accompanying the rapid progress of electronics technology such as AI, cloud computing, intelligentization of automobiles, and also miniaturization and thinning of electronic devices typified by smart phone and wearable devices have led to the demand for semiconductor packages fulfilling the high density, multilayer and low-profile requirements. Semiconductor packages require three characteristics: 1) Smaller packaging with high density. 2) High pin-count for high integration with multiple functions. 3) High heat dissipation characteristics and high electric properties enabling high performance.



Timeline of various packaging methodologies >

Kaynes Technology will be operating in the non-advanced semiconductor packaging space.



Traditional packaging techniques >

Developed in the 1950s and still in use today, wire-bond technology is an interconnection technique that attaches the printed circuit board (PCB) to the die - the silicon square that contains the integrated circuit - using solder balls and thin metal wires. It requires less space than packaged chips and can connect relatively distant points, but it can fail in high temperatures, high humidity, and temperature cycling, and each bond must be formed sequentially, which adds to the complexity and can slow down manufacturing. The wire-bonding market is likely to be valued at about US\$16bn by 2031F, with a CAGR of 2.9 percent, according to Mckinsey.

The first major evolution in packaging technology came in the mid-1990s with flip chips, which use a face-down die, the entire surface area of which is used for interconnection through solder 'bumps' that bond the PCB with the die. This results in a smaller form factor, or hardware size, and a higher signal-propagation rate - that is, faster movement of signals from the transmitter to the receiver. Flip-chip packaging is the most common and lowest-cost technology currently in use, mainly for central processing units, smartphones, and radio-frequency system-in-package solutions. Flip chips allow for smaller assembly and can handle higher temperatures, but they must be mounted on very flat surfaces and are not easy to replace. The current flip-chip market is valued at around US\$27bn, with a projected CAGR of 6.3 percent, which should bring it to US\$45bn by 2030F, according to Mckinsey.

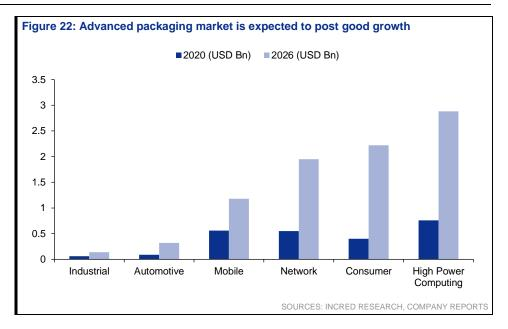
Wafer-level packaging/advanced packaging >

As the benefits of Moore's law reach their limits, advances in chip performance rely more on the back-end of production, including packaging. While traditional packaging 'dices' the silicon wafer into individual chips first and then attaches the chips to the PCB and builds the electrical connections, wafer-level packaging makes the electrical connections and moulding at the wafer level, and then dices the chips using a laser. The greatest difference between wafer-level chip-scale packaging (WLCSP) and flip chips, in terms of chip configuration, is that WLCSPs have no substrate between the die and the PCB. Instead, redistribution layers (RDLs) replace the substrate, leading to a smaller package and enhanced thermal conduction.

Wafer-level packaging is divided into two types: fan-in and fan-out. In fan-in waferlevel packaging, used mainly for low-end mobile phones that require rudimentary technology, the RDLs are routed toward the centre of the die. In the fan-out version, which was introduced in 2007, the RDL and solder balls exceed the size of the die, and so the chip can have more inputs and outputs while maintaining a thin profile. Fan-out packaging comes in three types: core, high density, and ultrahigh density. Core, which is used mostly for automotive and network applications that don't require high-end technology - such as radio frequency and infotainment chips - accounts for less than 20 percent of the almost US\$1.5bn fan-out packaging market. High and ultra-high density are mostly used for mobile applications and are expected to expand to some network and high-performance computing applications. The world's largest maker of WLCSPs is the Taiwan Semiconductor Manufacturing Company (TSMC).

Growth in advanced packaging market >

The advanced packaging market is driven by the end-application of various technologies. Since the mid-2010s, fan-out wafer-level packaging has dominated, with about 60 percent of the market share. Fan-out packaging is cheaper than stacking and is engineered for high heat resistance and a small form factor. These attributes make it appropriate for mobile applications, which are likely to generate most of its demand, followed by the automotive space.



Apple uses fan-out advanced packaging for its application processors, graphic chips, and 5G and 6G modem chips. It is the largest user of the technology, consuming most of the volume produced by TSMC. Other top fabless players - that is, companies that design and sell hardware and chips but outsource their manufacture - are also using fan-out technology in mass-produced chips. Most of the growth in HPC and network applications is likely to come from AI chips, edge computing, and network chips in consumer devices, which require the small form factor and affordable costs that fan-out packaging can offer.

Kaynes Technology's entry into OSAT powered by government incentives ➤

Kaynes Technology is foraying into the field of OSAT with a Rs28,500m investment in Telangana. Out of this Rs 28,500m, Rs7,125m will be borne by the state government via incentives and Rs14,250m will be borne by the central government. Hence, Kaynes Technology will be only investing Rs7,125m in the said project. We expect the company to generate an asset turn ratio of 0.4-0.6 while running at peak capacity while attaining an EBITDA margin of 14-15%. This is based on the rationale that Kaynes Technology is entering non-advanced packaging, where companies generally compete based on costs and have no such technological differentiation.

Figure 23: RoCE generation for Kaynes Technology's OSAT plant at different financial
metricsEBITDA Margin/Asset Turns0.20.40.60.8110%3%11%19%27%35%10%40%40%20%20%

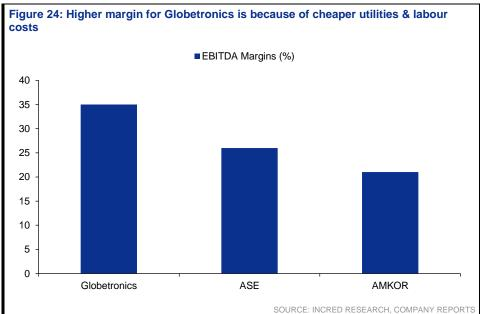
10%	3%	11%	19%	27%	35%
11%	4%	13%	21%	30%	39%
12%	5%	14%	24%	33%	43%
13%	5%	16%	26%	37%	47%
14%	6%	17%	29%	40%	51%
15%	7%	19%	31%	43%	55%
		SOURCE:	INCRED RESEA	RCH, COMPANY	REPORTS

Kaynes Technology's partnership with Globetronics, a Malaysian OSAT player ➤

Kaynes has chosen Globetronics as its technology partner for its foray into the OSAT Industry. Globetronics is a Malaysian OSAT company, mainly into making the sensors for phones (the company derives 60% of its revenue from this division). The remaining topline is generated from OSAT of smart LED headlamps used in automobiles and OSAT of quartz time-keeping devices. However, the quartz timekeeping devices OSAT is low-margin business for the company and hence, it is slowly phasing it out. A brief look at the financials of the company shows that Globetronics enjoys around 30% EBITDA margin in the OSAT space. This is because Malaysia has one of the cheapest utilities (electricity and water)

rates in Asia and the rest of the world. This gives Globetronics a cost advantage over foreign peers.

Globetronics has better EBITDA margin than ASE/Amkor >



Malaysian OSAT companies have access to cheaper utilities >

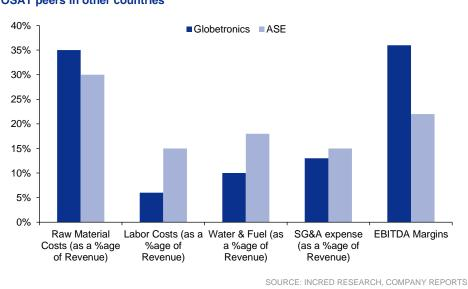
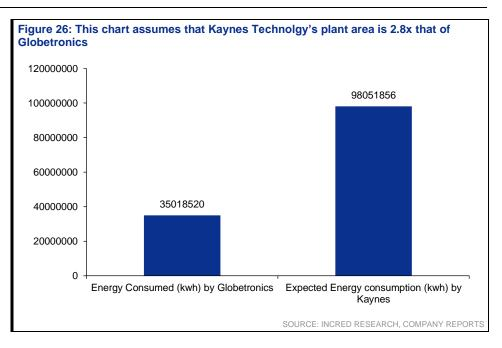


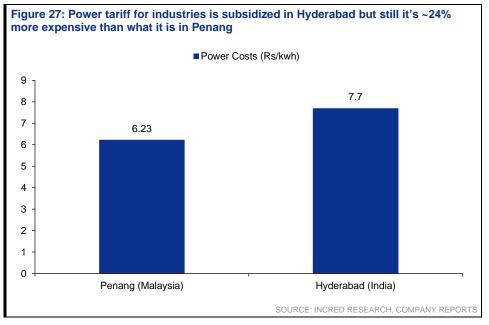
Figure 25: Malaysian companies have cheaper labour and power costs compared to OSAT peers in other countries

Comparison of cost of utilities in India and Malaysia >

Kaynes Technology has opted for setting up an OSAT plant in Telangana, which provides lucrative subsidies on power costs, making India cost-competitive with Malaysia. Power costs form roughly 8-10% of the total topline for Globetronics. Power cost in Hyderabad is 24% more expensive than Penang, which will result in a 250-350 bp lesser EBITDA margin for Indian OSAT companies.

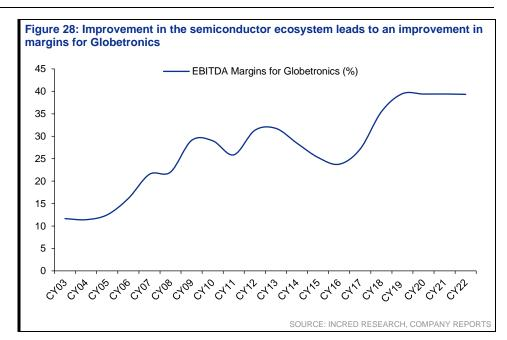
Industrial Goods and Services | India EMS | December 06, 2023





OSAT to be margin-accretive for Kaynes Technology ➤

Kaynes Technology will initially perform OSAT in wire-bonding in BGAs, and gradually move up the value chain with flip chip and wafer chip packaging. Given that utilities and labour costs in India are cost-competitive with Malaysia, we expect Kaynes Technology to maintain its current EBITDA margin profile, and even improve it as the asset utilization rate goes up. However, the presence of a semiconductor ecosystem in the country will also aid in further margin expansion, as was seen in the case of Globetronics.

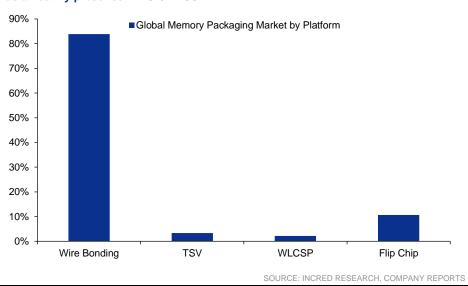


The other entrant into OSAT space: Micron Technologies (Not Rated) ➤

Micron Technologies will be venturing into the OSAT business by setting up a plant at Sanand in Gujarat. This is important as Micron Technologies also manufactures fab and hence, also opens an opportunity of setting up a wafer manufacturing plant in future. However, currently the plant will be limited to the OSAT business. The company's new facility will enable assembly and test manufacturing for both DRAM (Dynamic RAM) and NAND (NOT-AND) products and address demand from domestic and international markets. The phased construction of the new assembly and test facility in Gujarat is expected to begin in 2023F. Phase-1, which will include 500,000 sq.ft. of planned cleanroom space, to become operational in late 2024F, and Micron Technologies will ramp capacity gradually over time, in line with global demand trend. Micron Technologies expects Phase-2 of the project, which includes construction of a facility similar in scale to Phase-1, to start in the second-half of the decade. The company's investment will be up to US\$825m over the two phases of the project. It will receive 50% fiscal support for the total project cost from the central government and incentives, representing 20% of the total project cost, from the Gujarat government. The combined investment by Micron Technologies and the two government entities over the course of both phases will be up to US\$2.75bn. It must be noted that this is an entirely different industry compared to Kaynes Technology's business and will also include advanced packaging methodologies.

Industrial Goods and Services | India EMS | December 06, 2023

Figure 29: Although the market is dominated by wire-bonding, Micron Technologies has a healthy presence in TSV/WLCSP



Interconnection	Wire	Flip Chip	TSV	Hybrid ^a	
Image	it		* *	T.	
Memory Application	DRAM (Mobile), NAND	DRAM (Computing, Graphics)	DRAM (HPC/Server, Graphics)	DRAM (HPC/Server, Graphics)	
Number of I/Os	× 4, × 8, × 16	× 4, × 8, × 16	× 1,024	× 1,024	
Number of Physical Interconnections	50-150 ea.	150-200 ев.	Bottom die: 5-8 K ea. Upper die: 3.5-10 K ea. (Up to 200 K ea. with dummy bumps)	Bottom die: 5-8 K ea. Upper die: 3.5-10 K ea. (Up to 200 K ea. with dummy bumps)	
Interconnection Length	200 µm-2,000 µm	50 µm	20 µm	5 µm	
Number of Stacks	2/4/6/8(DRAM)	1/2 (Planar)	4/8/12	4/8/12/16	
lax. Capacity / PKG	16 GB	4 GB	24 GB	32 GB	

DISCLAIMER

This report (including the views and opinions expressed therein, and the information comprised therein) has been prepared by Incred Research Services Private Ltd.(formerly known as Earnest Innovation Partners Private Limited) (hereinafter referred to as "IRSPL"). IRSPL is registered with SEBI as a Research Analyst vide Registration No. INH000011024. Pursuant to a trademark agreement, IRSPL has adopted "Incred Equities" as its trademark for use in this report.

The term "IRSPL" shall, unless the context otherwise requires, mean IRSPL and its affiliates, subsidiaries and related companies. This report is not directed or intended for distribution to or use by any person or entity resident in a state, country or any jurisdiction, where such distribution, publication, availability or use would be contrary to law, regulation or which would subject IRSPL and its affiliates/group companies to registration or licensing requirements within such jurisdictions.

This report is being supplied to you strictly on the basis that it will remain confidential. No part of this report may be (i) copied, photocopied, duplicated, stored or reproduced in any form by any means; or (ii) redistributed or passed on, directly or indirectly, to any other person in whole or in part, for any purpose without the prior written consent of IRSPL.

The information contained in this report is prepared from data believed to be correct and reliable at the time of issue of this report.

IRSPL is not required to issue regular reports on the subject matter of this report at any frequency and it may cease to do so or change the periodicity of reports at any time. IRSPL is not under any obligation to update this report in the event of a material change to the information contained in this report. IRSPL has not any and will not accept any, obligation to (i) check or ensure that the contents of this report remain current, reliable or relevant; (ii) ensure that the content of this report constitutes all the information a prospective investor may require; (iii) ensure the adequacy, accuracy, completeness, reliability or fairness of any views, opinions and information, and accordingly, IRSPL and its affiliates/group companies (and their respective directors, associates, connected persons and/or employees) shall not be liable in any manner whatsoever for any consequences (including but not limited to any direct, indirect or consequential losses, loss of profits and damages) of any reliance thereon or usage thereof.

Unless otherwise specified, this report is based upon reasonable sources. Such sources will, unless otherwise specified, for market data, be market data and prices available from the main stock exchange or market where the relevant security is listed, or, where appropriate, any other market. Information on the accounts and business of company(ies) will generally be based on published statements of the company(ies), information disseminated by regulatory information services, other publicly available information and information resulting from our research. Whilst every effort is made to ensure that statements of facts made in this report are accurate, all estimates, projections, forecasts, expressions of opinion and other subjective judgments contained in this report are based on assumptions considered to be reasonable as of the date of the document in which they are contained and must not be construed as a representation that the matters referred to therein will occur. Past performance is not a reliable indicator of future performance. The value of investments may go down as well as up and those investing may, depending on the investments in question, lose more than the initial investment. No report shall constitute an offer or an invitation by or on behalf of IRSPL and its affiliates/group companies to any person to buy or sell any investments.

The opinions expressed are based on information which are believed to be accurate and complete and obtained through reliable public or other nonconfidential sources at the time made. (Information barriers and other arrangements may be established where necessary to prevent conflicts of interests arising. However, the analyst(s) may receive compensation that is based on his/their coverage of company(ies) in the performance of his/their duties or the performance of his/their recommendations. In reviewing this report, an investor should be aware that any or all of the foregoing, among other things, may give rise to real or potential conflicts of interest. Additional information is, subject to the duties of confidentiality, available on request. The report is not a "prospectus" as defined under Indian Law, including the Companies Act, 2013, and is not, and shall not be, approved by, or filed or registered with, any Indian regulator, including any Registrar of Companies in India, SEBI, any Indian stock exchange, or the Reserve Bank of India. No offer, or invitation to offer, or solicitation of subscription with respect to any such securities listed or proposed to be listed in India is being made, or intended to be made, to the public, or to any member or section of the public in India, through or pursuant to this report.

The research analysts, strategists or economists principally responsible for the preparation of this research report are segregated from the other activities of IRSPL. Information barriers and other arrangements have been established, as required, to prevent any conflicts of interests.

The research analysts, strategists or economists principally responsible for the preparation of this research report are segregated from the other activities of IRSPL. Information barriers and other arrangements have been established, as required, to prevent any conflicts of interests.

IRSPL may have issued other reports (based on technical analysis, event specific, short term views etc.) that are inconsistent with and reach different conclusion from the information presented in this report.

Holding of Analysts/Relatives of Analysts, IRSPL and Associates of IRSPL in the covered securities, as on the date of publishing of this report

	Analyst/ Relative	Entity/ Associates
any financial interests in the company covered in this report (subject company) and nature of such financial interest	NO	NO
actual/beneficial ownership of 1% or more in securities of the subject company at the end of the month immediately preceding the date of publication of the research report or date of the public appearance;	NO	NO
any other material conflict of interest at the time of publication of the research report or at the time of public appearance	NO	NO
received any compensation from the subject company in the past twelve months for investment banking or merchant banking or brokerage services or investment advisory or depository or distribution from the subject company in the last twelve months for products/services other than investment banking or merchant banking or broker- age services or investment advisory or depository or distribution from the subject company in the last twelve months	NO	NO
managed or co-managed public offering of securities for the subject company in the last twelve months	NO	NO
received any compensation or other benefits from the subject company or third party in connection with the research report	NO	NO
served as an officer, director or employee of the subject company	NO	NO
been engaged in market making activity for the subject company	NO	NO

Analyst declaration

- The analyst responsible for the production of this report hereby certifies that the views expressed herein accurately and exclusively reflect his or her personal views and opinions about any and all of the issuers or securities analysed in this report and were prepared independently and autonomously in an unbiased manner.
- No part of the compensation of the analyst(s) was, is, or will be directly or indirectly related to the inclusion of specific recommendations(s) or view(s) in this report or based any specific investment banking transaction.
- The analyst(s) has(have) not had any serious disciplinary action taken against him/her(them).
- The analyst, strategist, or economist does not have any material conflict of interest at the time of publication of this report.
- The analyst(s) has(have) received compensation based upon various factors, including quality, accuracy and value of research, overall firm performance, client feedback and competitive factors.

IRSPL and/or its affiliates and/or its Directors/employees may own or have positions in securities of the company(ies) covered in this report or any securities related thereto and may from time to time add to or dispose of, or may be materially interested in, any such securities.

IRSPL and/or its affiliates and/or its Directors/employees may do and seek to do business with the company(ies) covered in this research report and may from time to time (a) buy/sell the securities covered in this report, from time to time and/or (b) act as market maker or have assumed an underwriting commitment in securities of such company(ies), and/or (c) may sell them to or buy them from customers on a principal basis and/or (d) may also perform or seek to perform significant investment banking, advisory, underwriting or placement services for or relating to such company(ies) and/or (e) solicit such investment, advisory or other services from any entity mentioned in thisreport and/or (f) act as a lender/borrower to such company and may earn brokerage or other compensation. However, Analysts are forbidden to acquire, on their own account or hold securities (physical or uncertificated, including derivatives) of companies in respect of which they are compiling and producing financial recommendations or in the result of which they play a key part.