

Mining | India | May 24, 2021

InCred Equities

REDUCE (previously ADD)

India

Consensus ratings*: Buy 26	Hold 0	Sell 0
Current price:		Rs389
Target price:		Rs352
Previous target:		Rs360
Up/downside:		-9.5%
InCred Research / Consensus:		-26.0%
Reuters:	H	ALC.NS
Bloomberg:	F	INDL IN
Market cap:	US\$1	1,987m
	Rs8,7	74,634m
Average daily turnover:	US	\$84.4m
	Rs6	6157.5m
Current shares o/s:	2	,220.0m
Free float: *Source: Bloomberg		65.4%

Key changes in this note

- Net sales raised by 2% for FY22F & FY23F
- EBITDA decreased by 22% for FY23F
- > PAT decreased by 64% for FY23F



Major shareholders	% held
Promoter & Promoter Group	34.6
ICICI Prudential MF	4.7
SBI Mutual Fund	3.1

Analyst(s)

Shaily RUPARELIA T (91) 22 4161 1556

Satish KUMAR T (91) 9004603998

E shaily.ruparelia@incredcapital.com

E satish.kumar@incredcapital.com

Hindalco Industries Ltd

Downgrade to Reduce

- Rising supply chain inventory and subsiding user fears of stockouts will likely cap primary aluminum and aluminum product prices, in our view.
- As scrap collection picks up pace, we expect supply chain inventory to rise to 112 days in CY21F from the bottom of 84 days in CY20.
- Novelis's gross profits to fall from 2QFY22F and aluminum prices to decline in coming months. High capex will keep debt elevated. Downgrade to Reduce.

Aluminum price is driven by fear of supply chain shortages

While refined aluminum is in oversupply and the overall supply chain inventory is rising, the fear of disruptions is leading to hoarding of metal by users. Our model indicates that supply chain inventory (including exchange inventory) will rise by 112 days in CY21F, driven by higher scrap and primary metal production. The scrap generation model (Source: International Aluminum Institute) indicates that old scrap generation was subpar in CY20 and in the first couple of months of CY21 created a rush to cover supply to users. The same resulted in the almost doubling of US Midwest premium (Source: www.Investing.com). We believe a fall in this premium will be the first sign of the stress on the supply chain easing.

Novelis's gross profits to decline, high capex to restrain cash flows

Novelis made its highest gross profit ever of US\$726/tonne in 4QFY21. There are many signs that supply chain shortages persist in the US and North America as: 1) the US has imposed anti-dumping duty and import duty in the country in CY21, leading to supply chain scarcity; 2) COVID and winter in the first couple of months of CY21 led to problems in scrap collection, worsening the shortage; 3) auto makers, already impacted by semiconductor shortages, will not take chances on auto sheets and, hence, could be overstocking, in our view. We believe this phenomenon could sustain for one more quarter, but rising scrap supply (Figure 7 shows how changes in prices spur scrap supply) and, at the same time, rising primary production will lower gross profits. High capex commitment (US\$1.5bn over the next five years and at least US\$1.2bn-1.5bn in maintenance capex) will keep debt high.

We value HNDL at 7.56x EV/EBITDA FY23F, downgrade to Reduce

We value Hindalco at 7.56x (in line with the historical trading multiples of the last 11 years) FY23F consolidated EBITDA to arrive at our TP of Rs352 (from Rs564). At our target price, the stock will trade at 0.95x P/B and 21x FY23F EPS. The RoE's of the company will decline to 4.6% IN FY23F from the peak of 8.8% in FY21. Upside risks are sustained supply chain shortages in North America that could keep Novelis gross profits at high levels, resulting in higher EBITDA, hence, stock price.

Financial Summary	Mar-20A	Mar-21A	Mar-22F	Mar-23F	Mar-24F
Revenue (Rsm)	11,81,440	13,19,850	15,57,595	15,73,947	15,55,171
Operating EBITDA (Rsm)	1,44,060	1,75,360	1,85,728	1,62,666	1,45,836
Net Profit (Rsm)	37,670	51,820	49,759	32,673	19,259
Core EPS (Rs)	17.8	24.8	22.4	14.7	8.7
Core EPS Growth	(28.1%)	39.6%	(9.5%)	(34.3%)	(41.1%)
FD Core P/E (x)	22.98	16.69	17.37	26.45	44.87
DPS (Rs)	0.0	4.0	4.0	4.0	4.0
Dividend Yield	0.00%	0.00%	1.03%	1.03%	1.03%
EV/EBITDA (x)	8.51	7.55	6.87	7.64	8.28
P/FCFE (x)	5.65	(9.23)	7.39	19.04	19.95
Net Gearing	67.3%	70.3%	63.4%	56.6%	51.2%
P/BV (x)	1.48	1.30	1.22	1.18	1.17
ROE	6.8%	8.8%	7.3%	4.5%	2.6%
% Change In Core EPS Estimates			(41.29%)	(63.73%)	
InCred Research/Consensus EPS (x)			0.56	0.35	0.17

RED RESEARCH ESTIMATES, COMPANY REPORTS, PRICED AS AT 21



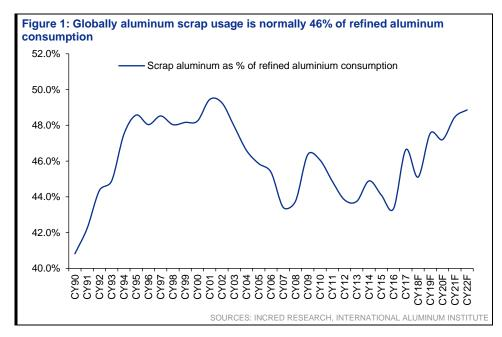
Downgrade to Reduce

Aluminium propelled by supply chain shortages

The world over the need to have higher inventory is propelling aluminum demand. The fear of supply chain shortages is ruling everywhere, and we believe aluminum is no exception despite production outpacing demand by 0.6mt in 1QCY21 (Source: Hindalco 4QFY21 results presentation). The same shortages helped Novelis to post its highest-ever gross profits in 4QFY21. We expect aluminum price to correct and Novelis's gross profit/tonne to decline in the coming quarters.

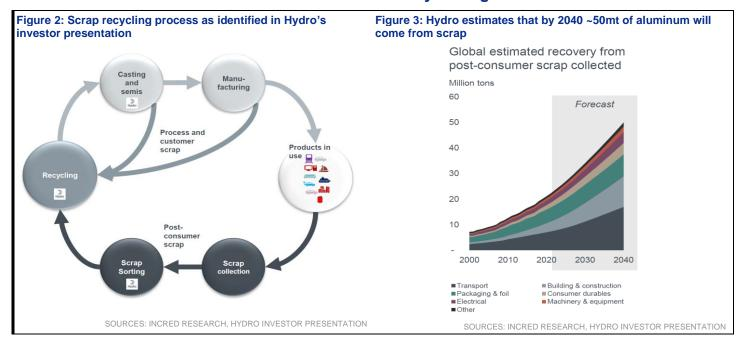
Scrap is an important part of global aluminum supply chain >

Aluminum scrap is an unappreciated commodity. Old (scrap from automobiles, buildings, airplanes, etc) and factory (created while manufacturing products from aluminum) scrap form ~30% of global aluminum sales and, hence, are the most important parts of the supply chain analysis.



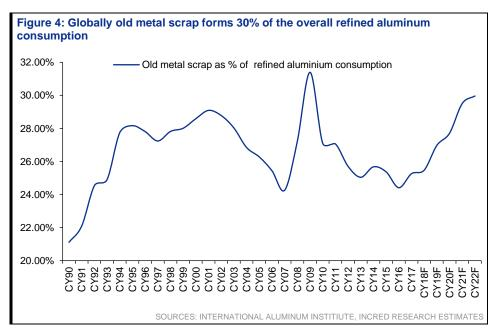


Leading companies acknowledge the importance of scrap – unheard of until a few years ago ➤



Old scrap is the main driver of overall scrap supply >

Old scrap comes out of a used-metal pool of aluminum (to date the world has a pool of 1.5bn tonnes). The old metal scrap supply depends on the primary metal's price change.

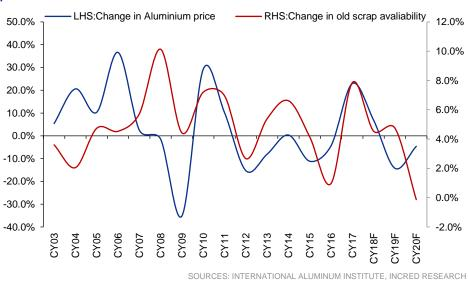




InCred Equities

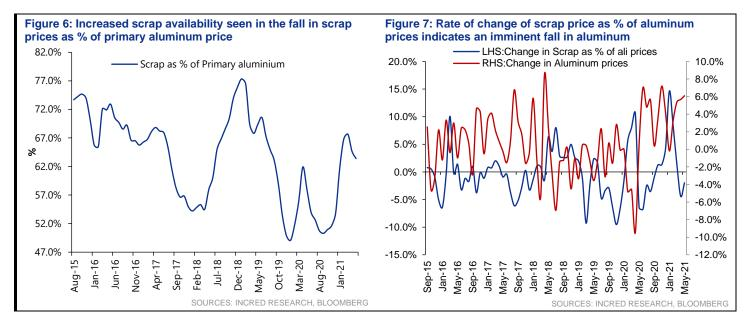
Mining | India Hindalco Industries Ltd | May 24, 2021





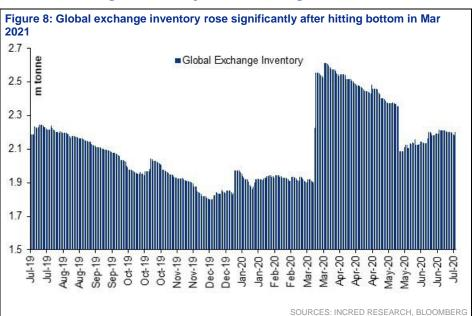
Rapid rise in CY21 primary metal prices has led to increased old scrap metal supply ➤

The aluminum price rise in the first three to four months of this calendar year has been quite rapid. At the same time, the western world was impacted by COVID, leading to the unavailability of scrap which led to a rapid rise in scrap prices as a percentage of aluminum sales. Since then, things have smoothened and scrap as a percentage of aluminum has started to fall. The rate of change of scrap as a percentage of aluminum prices points to falling aluminum prices.



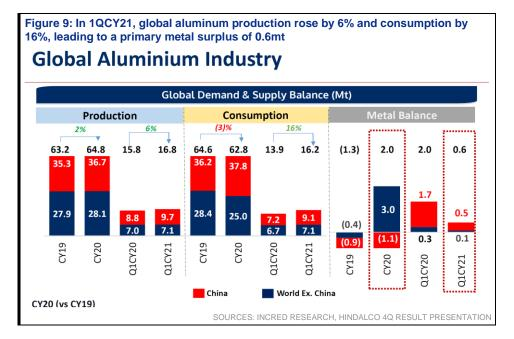


Global exchange inventory is increasing >



Refined metal market oversupplied, prices to fall in coming years \triangleright

All the debates about refined metal shortages and supply cuts were settled by the Hindalco presentation, which indicated an oversupplied primary metal market. Add to it scrap, which would have increased in supply because of higher metal prices, and we are in for significantly oversupplied markets which should result in a fall in aluminum prices.

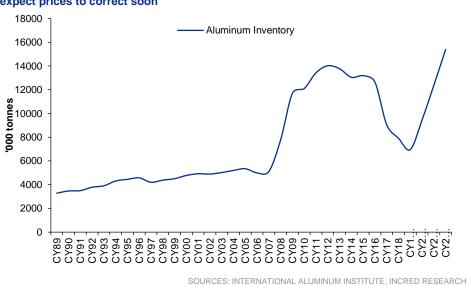




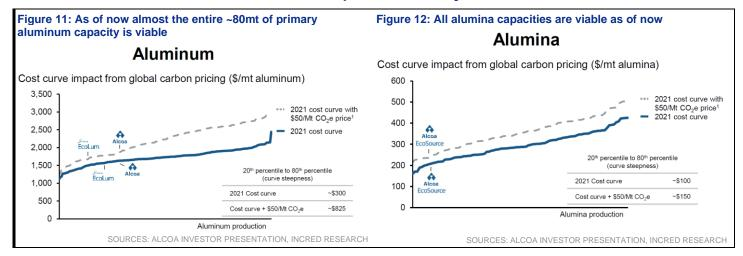
Mining | India Hindalco Industries Ltd | May 24, 2021

InCred Equities





Aluminium prices currently cover ~100% of the cost curve ➤



USD weakness is the only thing going for aluminum >

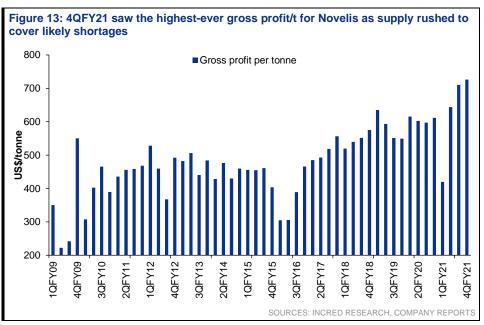
USD weakness is the only thing going for aluminum, but incremental power of liquidity to lift prices of commodities is going down. Do not be surprised if aluminum corrects despite USD weakness.



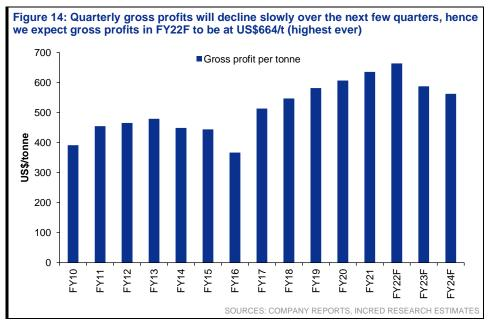
Hindalco: FY21 was best of all worlds, expect earnings to decline, balance sheet to deteriorate

4QFY21 marks the peak of gross profit for Novelis. As the supply chain gets filled with aluminum, we expect prices to decline. High US Midwest aluminum premiums should also fall in coming months.

Novelis's 4QFY21 gross profit was its highest ever ➤



We expect gross profits to decline in coming quarters as supply chain normalises >



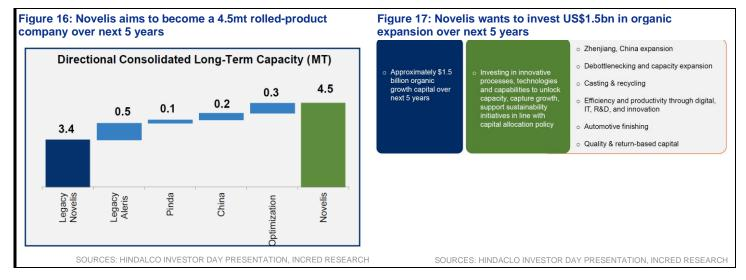


Fall in US Midwest premiums will indicate easing supply chain ➤



Novelis has plans for aggressive capex over next five years ➤

Novelis will see US\$3bn worth of capital expenditure over the next five years. Of US\$3bn, US\$1.5bn will be spent on growth capex (Source: Hindalco Investor Day presentation). We estimate the company will invest at least US\$300m in maintenance capex per annum.



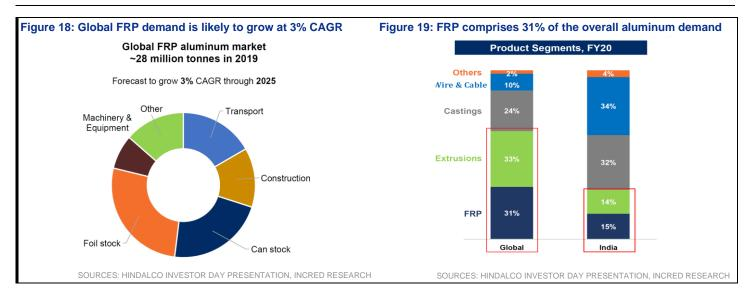
Global FRP market likely to do well, but market is fragmented >

Technology for fibreglass reinforced plastic (FRP) production is easily available. There are multiple equipment makers worldwide who make quality mills for rolling of aluminum. The key to this business's success is not technology but reliability of supply and catering to changing customer demand. While we believe Novelis is high on reliability, fragmented competition will ensure extra-high margins in the business will be short-lived.



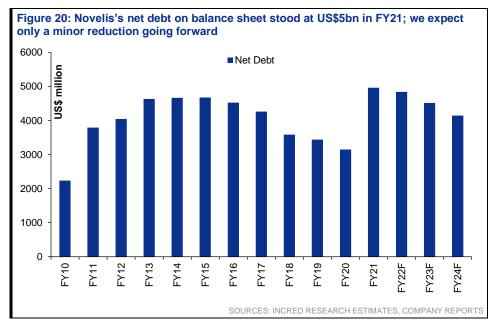
Mining | India Hindalco Industries Ltd | May 24, 2021

InCred Equities



Hindalco assumes, as do other aluminum companies across the world, that aerospace demand will revive. We have serious concerns about this assumption as leisure and business travel will take a backseat a post-COVID world.

Novelis's balance sheet deteriorated in FY21; we expect only slight improvement in FY22F \rightarrow



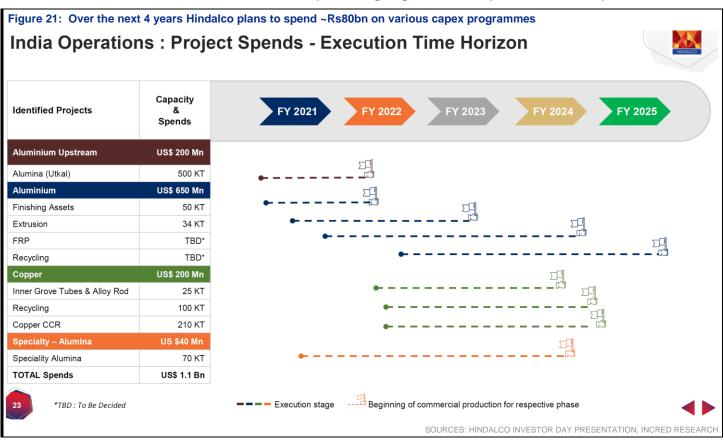
India business – High aluminum price, low copper TC/RC >

While we believe aluminum price will fall over the next few months from ~US\$2,400/t, still the yearly average, to hover around US\$2,200/t. The shortage in copper concentrate is leading to a decline in copper treatment charge (TC)/refining charge (RC). We expect TC/RC charges to remain around US\$225/t.



InCred Equities

Hindalco planning significant capex in Indian operations >



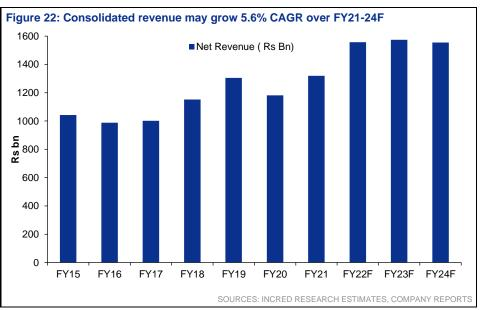


Earnings and valuation

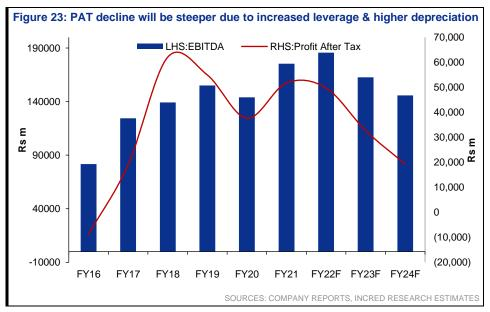
Higher aluminum prices and gross profits in Novelis will drive EPS and EBITDA growth in FY22F. However, supply chain normalisation will lead to a fall in prices and Novelis's gross profits. We expect revenue, EBITDA, and PAT CAGR of 5.6%, -6%, and -28%, respectively, over FY21-24F. We do not expect significant deleveraging as high capex will keep free cash flow under pressure. Hindalco has made a marked strategy change as it has embarked on a capex drive from balance sheet deleveraging in FY21.

InCred Equities

Hindalco's revenue likely to grow at 5.6% CAGR in FY21-24F ➤

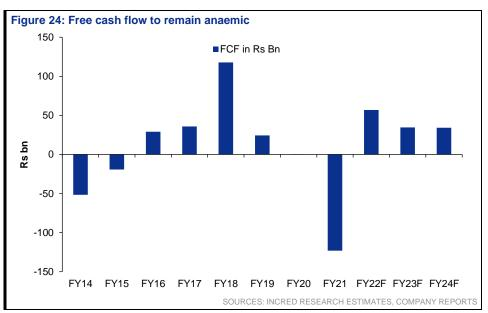


EBITDA to decline at 6.0% CAGR, but higher debt will lead to PAT decline of 28% CAGR >



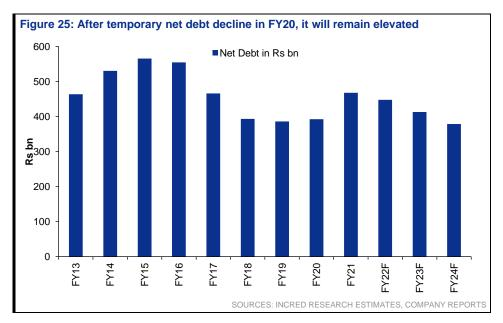


Company's new focus on capital expenditure will keep free cash flow under stress \blacktriangleright



Net debt is not likely to decline in coming years ➤

Hindalco has committed to a US\$2.6bn capex plan over the next five years and the continued requirement of maintenance capex means that net debt will stay elevated for some time.



We estimate Hindalco's RoE & RoCE will decline in future >

Rising debt and declining profitability will lead to a decline in RoE and RoCE for the company in the near to medium term. With likely RoE of 8% at the peak of its commodity cycle, Hindalco's premium valuation at 1.3x FY22F book does not look sustainable.



Mining | India

Hindalco Industries Ltd | May 24, 2021

InCred Equities

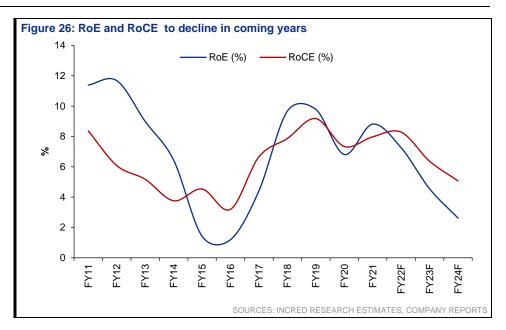






Figure 28: We value Hindalco at historical trading valuations of 7.56x EV/EBITDA to arrive at a TP of Rs352 Hindalco valuation Item Unit Valuation FY23F EBITDA Rs m 1,62,666 EV/EBITDA х 7.6 12,29,758 End-FY22F EV Rs m Rs m End FY22F net debt 4,47,578 End FY22F equity value Rs m 7,82,181 End FY22F equity value Rs m 352 SOURCES: INCRED RESEARCH ESTIMATES, BLOOMBERG, COMPANY REPORTS

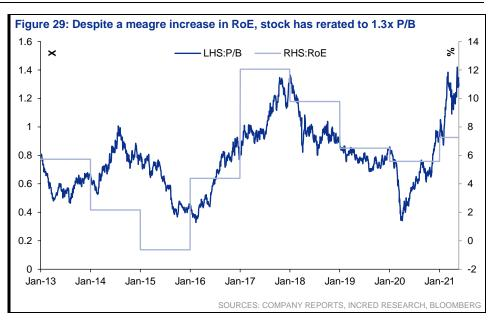
Market expectation for RoE too high & untenable, in our view >

Given the historical trading multiples on P/B, it appears that the market is pricing RoE to reach at least 12% in coming years. Given the likely aluminium price decline and fall in gross profits of Novelis, we estimate RoE will remain around 7% in FY22F and fall further in coming years.



Mining | India Hindalco Industries Ltd | May 24, 2021

InCred Equities



Earnings estimate revisions

Old Estim	ates	New Estim	nates	Change	(%)
FY22F	FY23F	FY22F	FY23F	FY22F	FY23F
1,525	1,547	1,558	1,574	2	2
207	209	186	163	-10	-22
85	90	50	33	-41	-64
38	41	22	15	-41	-64
	FY22F 1,525 207 85	1,525 1,547 207 209 85 90	FY22F FY23F FY22F 1,525 1,547 1,558 207 209 186 85 90 50	FY22F FY23F FY22F FY23F 1,525 1,547 1,558 1,574 207 209 186 163 85 90 50 33	FY22F FY23F FY22F FY23F FY22F 1,525 1,547 1,558 1,574 2 207 209 186 163 -10 85 90 50 33 -41

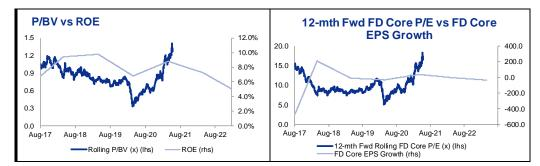
Valuation change summary

		New		
	FY22F	FY23F	FY22F	FY23F
Consolidated				
P/BV (x)	1.2	1.1	1.2	1.2
EV/EBITDA (x)	6.2	5.7	6.9	7.6
P/E (x)	10.4	9.8	17.4	26.5



Mining | India Hindalco Industries Ltd | May 24, 2021

BY THE NUMBERS



Profit & Loss

(Rs mn)	Mar-20A	Mar-21A	Mar-22F	Mar-23F	Mar-24F
Total Net Revenues	11,81,440	13,19,850	15,57,595	15,73,947	15,55,171
Gross Profit	4,98,730	5,54,030	5,91,093	5,75,943	5,61,087
Operating EBITDA	1,44,060	1,75,360	1,85,728	1,62,666	1,45,836
Depreciation And Amortisation	(51,910)	(66,280)	(66,467)	(69,584)	(72,667)
Operating EBIT	92,150	1,09,080	1,19,260	93,083	73,169
Financial Income/(Expense)	(41,970)	(37,380)	(40,266)	(38,426)	(36,731)
Pretax Income/(Loss) from Assoc.	40	50			
Non-Operating Income/(Expense)	11,860	12,220	12,246	12,246	12,246
Profit Before Tax (pre-El)	62,080	83,970	91,240	66,902	48,684
Exceptional Items	(2,840)	(4,920)			
Pre-tax Profit	59,240	79,050	91,240	66,902	48,684
Taxation	(21,570)	(27,230)	(41,481)	(34,229)	(29,425)
Exceptional Income - post-tax					
Profit After Tax	37,670	51,820	49,759	32,673	19,259
Minority Interests					
Preferred Dividends					
FX Gain/(Loss) - post tax					
Other Adjustments - post-tax					
Net Profit	37,670	51,820	49,759	32,673	19,259
Recurring Net Profit	39,476	55,045	49,759	32,673	19,259
Fully Diluted Recurring Net Profit	39,476	55,045	49,759	32,673	19,259

Cash Flow					
(Rs mn)	Mar-20A	Mar-21A	Mar-22F	Mar-23F	Mar-24F
EBITDA	1,44,060	1,75,360	1,85,728	1,62,666	1,45,836
Cash Flow from Invt. & Assoc.					
Change In Working Capital	(11,780)	14,040	647	(171)	(3,509)
(Incr)/Decr in Total Provisions					
Other Non-Cash (Income)/Expense	(12,670)	(11,870)	(4,043)	(109)	1,190
Other Operating Cashflow	50,030	44,730	52,512	50,672	48,977
Net Interest (Paid)/Received	(41,970)	(37,380)	(40,266)	(38,426)	(36,731)
Tax Paid	(1,020)	(12,560)	(41,481)	(34,229)	(29,425)
Cashflow From Operations	1,26,650	1,72,320	1,53,097	1,40,403	1,26,338
Capex	(67,910)	(55,650)	(56,697)	(58,516)	(46,516)
Disposals Of FAs/subsidiaries	840	480			
Acq. Of Subsidiaries/investments					
Other Investing Cashflow	(15,940)	(2,01,200)	9,687		
Cash Flow From Investing	(83,010)	(2,56,370)	(47,010)	(58,516)	(46,516)
Debt Raised/(repaid)	1,09,490	(9,680)	10,895	(36,500)	(36,500)
Proceeds From Issue Of Shares		50			
Shares Repurchased					
Dividends Paid	(3,200)	(2,220)	(8,880)	(8,880)	(8,880)
Preferred Dividends					
Other Financing Cashflow	(40,160)	(36,940)	(40,266)	(38,426)	(36,731)
Cash Flow From Financing	66,130	(48,790)	(38,252)	(83,806)	(82,111)
Total Cash Generated	1,09,770	(1,32,840)	67,835	(1,920)	(2,289)
Free Cashflow To Equity	1,53,130	(93,730)	1,16,982	45,387	43,322
Free Cashflow To Firm	85,610	(46,670)	1,46,354	1,20,313	1,16,554

SOURCES: INCRED RESEARCH, COMPANY REPORTS



Mining India	
Hindalco Industries Ltd May 24, 2021	

BY THE NUMBERS...cont'd

Balance Sheet					
(Rs mn)	Mar-20A	Mar-21A	Mar-22F	Mar-23F	Mar-24F
Total Cash And Equivalents	2,78,480	1,82,260	2,13,457	2,11,537	2,09,248
Total Debtors	94,010	1,29,590	1,38,022	1,40,229	1,38,813
Inventories	2,23,840	3,06,680	2,75,266	2,77,011	2,73,172
Total Other Current Assets	67,050	1,29,870	75,183	75,359	75,036
Total Current Assets	6,63,380	7,48,400	7,01,928	7,04,137	6,96,270
Fixed Assets	7,68,180	8,71,540	8,61,770	8,50,702	8,24,551
Total Investments	31,320	8,130	35,082	35,082	35,082
Intangible Assets	2,00,980	2,33,170	2,31,004	2,31,004	2,31,004
Total Other Non-Current Assets	31,420	35,750	37,223	37,415	36,311
Total Non-current Assets	10,31,900	11,48,590	11,65,078	11,54,203	11,26,948
Short-term Debt	87,170	60,290	50,918	50,918	50,918
Current Portion of Long-Term Debt					
Total Creditors	1,83,000	2,82,800	2,34,789	2,37,513	2,35,207
Other Current Liabilities	1,02,000	1,41,840	1,12,828	1,14,062	1,07,281
Total Current Liabilities	3,72,170	4,84,930	3,98,536	4,02,493	3,93,406
Total Long-term Debt	5,83,790	5,89,850	6,10,117	5,73,617	5,37,117
Hybrid Debt - Debt Component					
Total Other Non-Current Liabilities	25,970	30,390	30,936	30,936	30,936
Total Non-current Liabilities	6,09,760	6,20,240	6,41,053	6,04,553	5,68,053
Total Provisions	1,30,080	1,26,390	1,21,108	1,21,191	1,21,277
Total Liabilities	11,12,010	12,31,560	11,60,696	11,28,237	10,82,736
Shareholders Equity	5,83,170	6,65,330	7,06,209	7,30,003	7,40,382
Minority Interests	100	100	100	100	100
Total Equity	5,83,270	6,65,430	7,06,309	7,30,103	7,40,482
Key Ratios					
Rey Ratios					
	Mar-20A	Mar-21A	Mar-22F	Mar-23F	Mar-24F
Revenue Growth	(9.5%)	11.7%	18.0%	1.0%	(1.2%)
Operating EBITDA Growth	(7.1%)	21.7%	5.9%	(12.4%)	(10.3%)
Operating EBITDA Margin	12.2%	13.3%	11.9%	10.3%	9.4%
Net Cash Per Share (Rs)	(176.48)	(210.76)	(201.61)	(186.03)	(170.62)
BVPS (Rs)	262.23	299.70	318.11	328.83	333.51
Gross Interest Cover	2.20	2.92	2.96	2.42	1.99
Effective Tax Rate	36.4%	34.4%	45.5%	51.2%	60.4%
Net Dividend Payout Ratio			17.8%	27.2%	46.1%
Accounts Receivables Days	32.22	30.92	31.36	32.26	32.75
Inventory Days	119.16	126.43	109.89	100.99	101.01
Accounts Payables Days	104.32	111.00	97.73	86.37	86.78
ROIC (%)	5.6%	6.5%	5.1%	3.6%	2.3%
ROCE (%)	7.5%	8.2%	8.6%	6.6%	5.3%
Return On Average Assets	4.2%	4.5%	3.8%	2.8%	1.8%

SOURCES: INCRED RESEARCH, COMPANY REPORTS



DISCLAIMER

This report (including the views and opinions expressed therein, and the information comprised therein) has been prepared for and is distributed by CGS-CIMB, Incred Research Services Private Limited (formerly known as by Earnest Innovation Partners Private Limited (hereinafter referred to as "IRSPL") pursuant to an arrangement between IRSPL and CGS-CIMB. IRSPL is not an affiliate of CGS-CIMB. IRSPL is held 76% by InCred Capital Wealth Portfolio Managers Private Limited and 24% by EIP Holdings Private Limited. IRSPL is registered with SEBI as a Research Analyst vide Registration No. INH000007793. Pursuant to a trademark agreement, IRSPL has adopted "InCred Equities" as its trademark for use in this report.

The term "IRSPL" shall, unless the context otherwise requires, mean IRSPL and its affiliates, subsidiaries and related companies. The term "CGS-CIMB" shall denote, where appropriate, the relevant entity distributing or disseminating the report in the particular jurisdiction referenced below, or, in every other case except as otherwise stated herein, CGS-CIMB Securities International Pte. Ltd. and its affiliates, subsidiaries and related corporations This report is not directed to, or intended for distribution to or use by, any person or entity who is a citizen or resident of or located in any locality, state, country or other jurisdiction where such distribution, publication, availability or use would be contrary to law or regulation and remains subject to the "Restrictions on Distribution" set out below. If your status has changed or the distribution restrictions set out below impact your ability to receive this report please contact your usual CGS-CIMB representative.

By accepting this report, the recipient hereof represents and warrants that he is entitled to receive such report in accordance with the restrictions set forth below and agrees to be bound by the limitations contained herein (including the "Restrictions on Distributions" set out below). Any failure to comply with these limitations may constitute a violation of law and limit our ability to provide reports to you.

This report is being supplied to you strictly on the basis that it will remain confidential. No part of this report may be (i) copied, photocopied, duplicated, stored or reproduced in any form by any means; or (ii) redistributed or passed on, directly or indirectly, to any other person in whole or in part, for any purpose without the prior written consent of IRSPL or CGS-CIMB.

The information contained in this report is prepared from data believed to be correct and reliable at the time of issue of this report.

Under the terms of the agreement between IRSPL and CGS-CIMB, IRSPL is not required to issue regular reports on the subject matter of this report at any frequency and it may cease to do so or change the periodicity of reports at any time. Neither IRSPL nor CGS-CIMB is under any obligation to update this report in the event of a material change to the information contained in this report. Neither IRSPL nor CGS-CIMB has any and will accept any, obligation to (i) check or ensure that the contents of this report remain current, reliable or relevant; (ii) ensure that the content of this report constitutes all the information a prospective investor may require; (iii) ensure the adequacy, accuracy, completeness, reliability or fairness of any views, opinions and information, and accordingly, IRSPL and its affiliates/group companies and/or CGS-CIMB, its affiliates and related persons including China Galaxy International Financial Holdings Limited ("CGIFHL") and CIMB Group Sdn. Bhd. ("CIMBG") and their respective related corporations (and their respective directors, associates, connected persons and/or employees) shall not be liable in any manner whatsoever for any consequences (including but not limited to any direct, indirect or consequential losses, loss of profits and damages) of any reliance thereon or usage thereof. In particular, CGS-CIMB disclaims all responsibility and liability for the views and opinions set out in this report.

Unless otherwise specified, this report is based upon reasonable sources. Such sources will, unless otherwise specified, for market data, be market data and prices available from the main stock exchange or market where the relevant security is listed, or, where appropriate, any other market. Information on the accounts and business of company(ies) will generally be based on published statements of the company(ies), information disseminated by regulatory information services, other publicly available information and information resulting from our research. Whilst every effort is made to ensure that statements of facts made in this report are accurate, all estimates, projections, forecasts, expressions of opinion and other subjective judgments contained in this report are based on assumptions considered to be reasonable as of the date of the document in which they are contained and must not be construed as a representation that the matters referred to therein will occur. Past performance is not a reliable indicator of future performance. The value of investments may go down as well as up and those investing may, depending on the investments in question, lose more than the initial investment. No report shall constitute an offer or an invitation by or on behalf of IRSPL and its affiliates/group companies and/or CGS-CIMB or their respective affiliates (including CGIFHL, CIMBG and their respective related corporations) or IRSPL and its affiliates/group companies, to any person to buy or sell any investments.

By IRSPL producing this report for CGS-CIMB, IRSPL has confirmed to CGS-CIMB that the opinions expressed are based on information it believes to be accurate and complete and obtained through reliable public or other non-confidential sources at the time made. (Information barriers and other arrangements may be established where necessary to prevent conflicts of interests arising. However, the analyst(s) may receive compensation that is based on his/their coverage of company(ies) in the performance of his/their duties or the performance of his/their recommendations. In reviewing this report, an investor should be aware that any or all of the foregoing, among other things, may give rise to real or potential conflicts of interest. Additional information is, subject to the duties of confidentiality, available on request.

The report is not a "prospectus" as defined under Indian Law, including the Companies Act, 2013, and is not, and shall not be, approved by, or filed or registered with, any Indian regulator, including any Registrar of Companies in India, SEBI, any Indian stock exchange, or the Reserve Bank of India. No offer, or invitation to offer, or solicitation of subscription with respect to any such securities listed or proposed to be listed in India is being made, or intended to be made, to the public, or to any member or section of the public in India, through or pursuant to this report

The research analysts, strategists or economists principally responsible for the preparation of this research report are segregated from the other activities of IRSPL. Information barriers and other arrangements have been established, as required, to prevent any conflicts of interests. IRSPL may have issued other reports (based on technical analysis, event specific, short term views etc.) that are inconsistent with and reach different conclusion from the information presented in this report.

Holding of Analysts/Relatives of Analysts, IRSPL and Associates of IRSPL in the covered securities, as on the date of publishing of this report



Mining | India Hindalco Industries Ltd | May 24, 2021

InCred Equities

	Analyst/ Relative	Entity/ Associates
any financial interests in the company covered in this report (subject company) and nature of such financial interest	NO	NO
actual/beneficial ownership of 1% or more in securities of the subject company at the end of the month immediately preceding the date of publication of the research report or date of the public appearance;	NO	NO
any other material conflict of interest at the time of publication of the research report or at the time of public appearance	NO	NO
received any compensation from the subject company in the past twelve months for investment banking or merchant banking or brokerage services or investment advisory or depository or distribution from the subject company in the last twelve months for products/services other than investment banking or merchant banking or broker- age services or investment advisory or depository or distribution from the subject company in the last twelve months	NO	NO
managed or co-managed public offering of securities for the subject company in the last twelve months	NO	NO
received any compensation or other benefits from the subject company or third party in connection with the research report	NO	NO
served as an officer, director or employee of the subject company	NO	NO
been engaged in market making activity for the subject company	NO	NO

Analyst declaration

- The analyst responsible for the production of this report hereby certifies that the views expressed herein accurately and exclusively reflect his
 or her personal views and opinions about any and all of the issuers or securities analysed in this report and were prepared independently and
 autonomously in an unbiased manner.
- No part of the compensation of the analyst(s) was, is, or will be directly or indirectly related to the inclusion of specific recommendations(s) or view(s) in this report or based any specific investment banking transaction.
- The analyst(s) has(have) not had any serious disciplinary action taken against him/her(them).
- The analyst, strategist, or economist does not have any material conflict of interest at the time of publication of this report.
- The analyst(s) has(have) received compensation based upon various factors, including quality, accuracy and value of research, overall firm performance, client feedback and competitive factors.

CGS-CIMB DISCLOSURES

Country	CGS-CIMB Entity	Regulated by
Hong Kong	CGS-CIMB Securities (Hong Kong) Limited	Securities and Futures Commission Hong Kong
India	CGS-CIMB Securities (India) Private Limited	Securities and Exchange Board of India (SEBI)
Indonesia	PT CGS-CIMB Sekuritas Indonesia	Financial Services Authority of Indonesia
Malaysia	CGS-CIMB Securities Sdn. Bhd.	Securities Commission Malaysia
Singapore	CGS-CIMB Research Pte. Ltd.	Monetary Authority of Singapore
South Korea	CGS-CIMB Securities (Hong Kong) Limited, Korea Branch	Financial Services Commission and Financial Supervisory Service
Thailand	CGS-CIMB Securities (Thailand) Co. Ltd.	Securities and Exchange Commission Thailand

Other Significant Financial Interests:

As at the end of 30th April 2021 immediately preceding the date of this report CGS-CIMB does not:

(i) have a proprietary position in the securities (which may include but not be limited to shares, warrants, call warrants and/or any other derivatives) in the company(ies) covered in this report except for the following:

(a) Nil

- (ii) act as market maker or have assumed an underwriting commitment in securities of the company(ies) covered in this report except for the following:
 (a) Nil
- (iii) perform or seek to perform significant investment banking, advisory, underwriting or placement services for or relating to the company(ies) covered in this report and/or solicit such investment, advisory or other services from the company(ies) covered in this report except for the following:

(a) Nil



CGS-CIMB, its affiliates, related corporations (including CGIFHL, CIMBG and their respective related corporations) and/or their respective directors, associates, connected parties and/or employees and/or IRSPL and/or its affiliates and/or its Directors/employees may own or have positions in securities of the company(ies) covered in this report or any securities related thereto and may from time to time add to or dispose of, or may be materially interested in, any such securities.

CGS-CIMB, its affiliates and related corporations (including CGIFHL, CIMBG and their respective related corporations) and/or IRSPL and/or its affiliates and/or its Directors/employees may do and seek to do business with the company(ies) covered in this research report and may from time to time (a) buy/sell the securities covered in this report, from time to time and/or (b) act as market maker or have assumed an underwriting commitment in securities of such company(ies), and/or (c) may sell them to or buy them from customers on a principal basis and/or (d) may also perform or seek to perform significant investment banking, advisory, underwriting or placement services for or relating to such company(ies) and/or (e) solicit such investment, advisory or other services from any entity mentioned in this report and/or (f) act as a lender/borrower to such company and may earn brokerage or other compensation. However, Analysts are forbidden to acquire, on their own account or hold securities (physical or uncertificated, including derivatives) of companies in respect of which they are compiling and producing financial recommendations or in the result of which they play a key part

This report does not purport to contain all the information that a prospective investor may require. Neither CGS-CIMB nor any of its affiliates (including CGIFHL, CIMBG and their related corporations) make any guarantee, representation or warranty, express or implied, as to the adequacy, accuracy, completeness, reliability or fairness of any such information and opinion contained in this report. Neither CGS-CIMB nor any of its affiliates nor their related persons (including CGIFHL, CIMBG and their related corporations) shall be liable in any manner whatsoever for any consequences (including but not limited to any direct, indirect or consequential losses, loss of profits and damages) of any reliance thereon or usage thereof.

This report is general in nature and has been prepared for information purposes only. It is intended for circulation amongst CGS-CIMB's and its affiliates' (including CGIFHL's, CIMBG's and their respective related corporations') clients generally and does not have regard to the specific investment objectives, financial situation and the particular needs of any specific person who may receive this report. The information and opinions in this report are not and should not be construed or considered as an offer, recommendation or solicitation to buy or sell the subject securities, related investments or other financial instruments or any derivative instrument, or any rights pertaining thereto.

Investors are advised to make their own independent evaluation of the information contained in this report, consider their own individual investment objectives, financial situation and particular needs and consult their own professional and financial advisers as to the legal, business, financial, tax and other aspects before participating in any transaction in respect of the securities of company(ies) covered in this report. The securities of such company(ies) may not be eligible for sale in all jurisdictions or to all categories of investors.

The report is not a "prospectus" as defined under Indian Law, including the Companies Act, 2013, and is not, and shall not be, approved by, or filed or registered with, any Indian regulator, including any Registrar of Companies in India, SEBI, any Indian stock exchange, or the Reserve Bank of India. No offer, or invitation to offer, or solicitation of subscription with respect to any such securities listed or proposed to be listed in India is being made, or intended to be made, to the public, or to any member or section of the public in India, through or pursuant to this report

Restrictions on Distributions

Australia: Despite anything in this report to the contrary, this research is prepared for and provided in Australia by CGS-CIMB Securities (Singapore) Pte. Ltd. and CGS-CIMB Securities (Hong Kong) Limited. This research is only available in Australia to persons who are "wholesale clients" (within the meaning of the Corporations Act 2001 (Cth) and is supplied solely for the use of such wholesale clients and shall not be distributed or passed on to any other person. You represent and warrant that if you are in Australia, you are a "wholesale client". This research is of a general nature only and has been prepared without taking into account the objectives, financial situation or needs of the individual recipient. CGS-CIMB Securities (Singapore) Pte. Ltd. and CGS-CIMB Securities (Hong Kong) Limited do not hold, and are not required to hold an Australian financial services license. CGS-CIMB Securities (Singapore) Pte. Ltd. and CGS-CIMB Securities (Hong Kong) Limited rely on "passporting" exemptions for entities appropriately licensed by the Monetary Authority of Singapore (under ASIC Class Order 03/1102) and the Securities and Futures Commission in Hong Kong (under ASIC Class Order 03/1103).

Canada: This report has not been prepared in accordance with the disclosure requirements of Dealer Member Rule 3400 – Research Restrictions and Disclosure Requirements of the Investment Industry Regulatory Organization of Canada. For any research report distributed by CIBC, further disclosures related to CIBC conflicts of interest can be found at https://researchcentral.cibcwm.com.

China: For the purpose of this report, the People's Republic of China ("PRC") does not include the Hong Kong Special Administrative Region, the Macau Special Administrative Region or Taiwan. The distributor of this report has not been approved or licensed by the China Securities Regulatory Commission or any other relevant regulatory authority or governmental agency in the PRC. This report contains only marketing information. The distribution of this report is not an offer to buy or sell to any person within or outside PRC or a solicitation to any person within or outside of PRC to buy or sell any instruments described herein. This report is being issued outside the PRC to a limited number of institutional investors and may not be provided to any person other than the original recipient and may not be reproduced or used for any other purpose.

France: Only qualified investors within the meaning of French law shall have access to this report. This report shall not be considered as an offer to subscribe to, or used in connection with, any offer for subscription or sale or marketing or direct or indirect distribution of financial instruments and it is not intended as a solicitation for the purchase of any financial instrument.

Germany: This report is only directed at persons who are professional investors as defined in sec 31a(2) of the German Securities Trading Act (WpHG). This publication constitutes research of a non-binding nature on the market situation and the investment instruments cited here at the time of the publication of the information.

The current prices/yields in this issue are based upon closing prices from Bloomberg as of the day preceding publication. Please note that neither the German Federal Financial Supervisory Agency (BaFin), nor any other supervisory authority exercises any control over the content of this report.

Hong Kong: This report is prepared for and distributed in Hong Kong by CGS-CIMB Securities (Hong Kong) Limited ("CHK") which is licensed in Hong Kong by the Securities and Futures Commission for Type 1 (dealing in securities) and Type 4 (advising on securities) activities. Any investors wishing to purchase or otherwise deal in the securities covered in this report should contact the Head of Sales at CHK. The views and opinions in this report are our own as of the date hereof and are subject to change. If the Financial Services and Markets Act of the United Kingdom or the rules of the Financial Conduct Authority apply to a recipient, our obligations owed to such recipient therein are unaffected. CHK has no obligation to update its



opinion or the information in this report.

This publication is strictly confidential and is for private circulation only to clients of CHK.

India: This report is prepared by IRSPL for and distributed in India by IRSPL or CGS-CIMB Securities (India) Private Limited ("CGS-CIMB India"), as the case may be. CGS-CIMB India is a subsidiary of CGS-CIMB Securities International Pte. Ltd. which is in turn is a 50:50 joint venture company of CGIFHL and CIMBG. The details of the members of the group of companies of CGS-CIMB can be found at www.cgs-cimb.com, CGIFHL at www.chinastock.com.hk/en/ACG/ContactUs/index.aspx and CIMBG at www.cimb.com/en/who-we-are.html. CGS-CIMB India is registered with the National Stock Exchange of India Limited and BSE Limited as a trading and clearing member (under the Securities and Exchange Board of India (Stock Brokers and Sub-Brokers) Regulations, 1992. CGS-CIMB India is registered with SEBI (SEBI Registration Number: INZ000209135) as a Research Analyst (INH000000669) pursuant to the SEBI (Research Analysts) Regulations, 2014 ("Regulations").

By IRSPL producing this report for CGS-CIMB, IRSPL has confirmed to CGS-CIMB that the research analysts, strategists or economists principally responsible for the preparation of this report are segregated from the other activities of IRSPL and they have received compensation based upon various factors, including quality, accuracy and value of research, firm profitability or revenues, client feedback and competitive factors. Research analysts', strategists' or economists' compensation is not linked to investment banking or capital markets transactions performed or proposed to be performed by IRSPL, CGS-CIMB India or its affiliates.

This report does not take into account the particular investment objectives, financial situations, or needs of the recipients. It is not intended for and does not deal with prohibitions on investment due to law/jurisdiction issues etc. which may exist for certain persons/entities. Recipients should rely on their own investigations and take their own professional advice before investment.

CGS-CIMB India does not have actual / beneficial ownership of 1% or more securities of the subject company in this report, at the end of the month immediately preceding the date of publication of this report. However, since affiliates of CGS-CIMB India are engaged in the financial services business, they might have in their normal course of business financial interests or actual / beneficial ownership of one per cent or more in various companies including the subject company in this report.

CGS-CIMB India or its associates, may: (a) from time to time, have long or short position in, and buy or sell the securities of the subject company in this report; or (b) be engaged in any other transaction involving such securities and earn brokerage or other compensation or act as a market maker in the financial instruments of the subject company in this report or act as an advisor or lender/borrower to such company or may have any other potential conflict of interests with respect to any recommendation and other related information and opinions.

CGS-CIMB India, and their respective associates have not received any compensation for investment banking, merchant banking or brokerage services from the subject company mentioned in the report in the past 12 months.

CGS-CIMB India, and their respective associates have not managed or co-managed public offering of securities for the subject company mentioned in the report in the past 12 months.

Indonesia: This report is prepared for and distributed in Indonesia by PT CGS-CIMB Sekuritas Indonesia ("CGS-CIMB Indonesia"). The views and opinions in this report is prepared from data believed to be correct and reliable at the time of issue of this report and are subject to change. CGS-CIMB Indonesia has no obligation to update the opinion or the information in this report. This report is for private circulation only to clients of CGS-CIMB Indonesia. Neither this report nor any copy hereof may be distributed in Indonesia or to any Indonesian citizens wherever they are domiciled or to Indonesian residents except in compliance with applicable Indonesian capital market laws and regulations.

This report is not an offer of securities in Indonesia. The securities referred to in this report have not been registered with the Financial Services Authority (Otoritas Jasa Keuangan) pursuant to relevant capital market laws and regulations, and may not be offered or sold within the territory of the Republic of Indonesia or to Indonesian citizens through a public offering or in circumstances which constitute an offer within the meaning of the Indonesian capital market law and regulations.

Ireland: CGS-CIMB is not an investment firm authorised in the Republic of Ireland and no part of this document should be construed as CGS-CIMB acting as, or otherwise claiming or representing to be, an investment firm authorised in the Republic of Ireland.

Malaysia: This report is prepared for and distributed in Malaysia by CGS-CIMB Securities Sdn. Bhd. ("CGS-CIMB Malaysia") solely for the benefit of and for the exclusive use of our clients. Recipients of this report are to contact CGS-CIMB Malaysia, at 29th Floor Menara CIMB No. 1 Jalan Stesen Sentral 2, Kuala Lumpur Sentral 50470 Kuala Lumpur, Malaysia, in respect of any matters arising from or in connection with this report. CGS-CIMB Malaysia has no obligation to update, revise or reaffirm the opinion or the information in this report after the date of this report.

New Zealand: In New Zealand, this report is for distribution only to persons who are wholesale clients pursuant to section 5C of the Financial Advisers Act 2008.

Singapore: This report is prepared for and distributed in Singapore by CGS-CIMB Research Pte Ltd ("CGS-CIMBR"). CGS-CIMBR is a financial adviser licensed under the Financial Advisers Act, Cap 110 ("FAA") for advising on investment products, by issuing or promulgating research analyses or reports, whether in electronic, print or other form. Accordingly, CGS-CIMBR is subject to the applicable rules under the FAA unless it is able to avail itself to any prescribed exemptions.

Recipients of this report are to contact CGS-CIMB Research Pte Ltd, 50 Raffles Place, #16-02 Singapore Land Tower, Singapore in respect of any matters arising from, or in connection with this report. CGS-CIMBR has no obligation to update the opinion or the information in this report. This publication is strictly confidential and is for private circulation only. If you have not been sent this report by CGS-CIMBR directly, you may not rely, use or disclose to anyone else this report or its contents.

If the recipient of this report is not an accredited investor, expert investor or institutional investor, CGS-CIMBR accepts legal responsibility for the contents of the report without any disclaimer limiting or otherwise curtailing such legal responsibility. If the recipient is an accredited investor, expert investor or institutional investor, the recipient is deemed to acknowledge that CGS-CIMBR is exempt from certain requirements under the FAA and its attendant regulations, and as such, is exempt from complying with the following:

(a) Section 25 of the FAA (obligation to disclose product information);

(b) Section 27 of the FAA (duty not to make recommendation with respect to any investment product without having a reasonable basis where you may be reasonably expected to rely on the recommendation);

(c) MAS Notice on Information to Clients and Product Information Disclosure [Notice No. FAA-N03];



(d) MAS Notice on Recommendation on Investment Products [Notice No. FAA-N16];

(e) Section 36 of the FAA (obligation on disclosure of interest in specified products); and

(f) any other laws, regulations, notices, directive, guidelines, circulars and practice notes which relates to the above, to the extent permitted by applicable laws, as may be amended from time to time, and any other laws, regulations, notices, directive, guidelines, circulars, and practice notes as we may notify you from time to time. In addition, the recipient who is an accredited investor, expert investor or institutional investor acknowledges that as CGS-CIMBR is exempt from Section 27 of the FAA, the recipient will also not be able to file a civil claim against CGS-CIMBR for any loss or damage arising from the recipient's reliance on any recommendation made by CGS-CIMBR which would otherwise be a right that is available to the recipient under Section 27 of the FAA.

CGS-CIMBR, its affiliates and related corporations, their directors, associates, connected parties and/or employees may own or have positions in specified products of the company(ies) covered in this report or any specified products related thereto and may from time to time add to or dispose of, or may be materially interested in, any such specified products. Further, CGS-CIMBR, its affiliates and its related corporations do and seek to do business with the company(ies) covered in this report and may from time to time act as market maker or have assumed an underwriting commitment in specified products of such company(ies), may sell them to or buy them from customers on a principal basis and may also perform or seek to perform significant investment banking, advisory, underwriting or placement services for or relating to such company(ies) as well as solicit such investment, advisory or other services from any entity mentioned in this report.

As of CGS-CIMBR does not have a proprietary position in the recommended specified products in this report.

CGS-CIMBR makes a market on the specified products.

CGS-CIMBR does not make a market on other specified products mentioned in the report.

South Korea: This report is prepared for and distributed in South Korea by CGS-CIMB Securities (Hong Kong) Limited, Korea Branch ("CGS-CIMB Korea") which is licensed as a cash equity broker, and regulated by the Financial Services Commission and Financial Supervisory Service of Korea. In South Korea, this report is for distribution only to professional investors under Article 9(5) of the Financial Investment Services and Capital Market Act of Korea ("FSCMA").

Spain: This document is a research report and it is addressed to institutional investors only. The research report is of a general nature and not personalised and does not constitute investment advice so, as the case may be, the recipient must seek proper advice before adopting any investment decision. This document does not constitute a public offering of securities.

CGS-CIMB is not registered with the Spanish Comision Nacional del Mercado de Valores to provide investment services.

Sweden: This report contains only marketing information and has not been approved by the Swedish Financial Supervisory Authority. The distribution of this report is not an offer to sell to any person in Sweden or a solicitation to any person in Sweden to buy any instruments described herein and may not be forwarded to the public in Sweden.

Switzerland: This report has not been prepared in accordance with the recognized self-regulatory minimal standards for research reports of banks issued by the Swiss Bankers' Association (Directives on the Independence of Financial Research).

Thailand: This report is prepared for and distributed in Thailand by CGS-CIMB Securities (Thailand) Co. Ltd. ("CGS-CIMB Thailand") based upon sources believed to be reliable (but their accuracy, completeness or correctness is not guaranteed). The statements or expressions of opinion herein were arrived at after due and careful consideration for use as information for investment. Such opinions are subject to change without notice and CGS-CIMB Thailand has no obligation to update its opinion or the information in this report.

CGS-CIMB Thailand may act or acts as Market Maker, and issuer and offerer of Derivative Warrants and Structured Note which may have the following securities as its underlying securities. Investors should carefully read and study the details of the derivative warrants in the prospectus before making investment decisions.

ACE, ADVANC, AEONTS, AMATA, AOT, AP, AWC, BAM, BANPU, BBL, BCH, BCP, BCPG, BDMS, BEC, BEM, BGRIM, BH, BJC, BPP, BTS, CBG, CENTEL, CHG, CK, CKP, COM7, CPALL, CPF, CPN, CRC, DELTA, DOHOME, DTAC, EA, EGCO, EPG, ESSO, GFPT, GLOBAL, GPSC, GULF, GUNKUL, HANA, HMPRO, INTUCH, IRPC, IVL, JAS, JAMART, JMT, KBANK, KCE, KKP, KTB, KTC, LH, MAJOR, MBK, MEGA, MINT, MTC, OR, ORI, OSP, PLANB, PRM, PTG, PTT, PTTEP, PTTGC, QH, RATCH, RBF, RS, SAWAD, SCB, SCC, SCGP, SPALI, SPRC, STA, STEC, SUPER, TASCO, TCAP, THANI, TISCO, TMB, TOA, TOP, TPIPP, TQM, TRUE, TTW, TU, TVO, VGI, WHA, WHAUP, AAV, ERW, MC, PSL, SIRI, TKN.

Corporate Governance Report:

The disclosure of the survey result of the Thai Institute of Directors Association ("IOD") regarding corporate governance is made pursuant to the policy of the Office of the Securities and Exchange Commission. The survey of the IOD is based on the information of a company listed on the Stock Exchange of Thailand and the Market for Alternative Investment disclosed to the public and able to be accessed by a general public investor. The result, therefore, is from the perspective of a third party. It is not an evaluation of operation and is not based on inside information.

The survey result is as of the date appearing in the Corporate Governance Report of Thai Listed Companies. As a result, the survey result may be changed after that date. CGS-CIMB Thailand does not confirm nor certify the accuracy of such survey result.

Score Range:	90 - 100	80 – 89	70 - 79	Below 70 or	No Survey Result
Description:	Excellent	Very Good	Good	N/A	N/A



United Arab Emirates: The distributor of this report has not been approved or licensed by the UAE Central Bank or any other relevant licensing authorities or governmental agencies in the United Arab Emirates. This report is strictly private and confidential and has not been reviewed by, deposited or registered with UAE Central Bank or any other licensing authority or governmental agencies in the United Arab Emirates. This report is being issued outside the United Arab Emirates to a limited number of institutional investors and must not be provided to any person other than the original recipient and may not be reproduced or used for any other purpose. Further, the information contained in this report is not intended to lead to the sale of investments under any subscription agreement or the conclusion of any other contract of whatsoever nature within the territory of the United Arab Emirates.

United Kingdom and European Economic Area (EEA): In the United Kingdom and European Economic Area, this material is prepared for and being distributed by CGS-CIMB Securities (UK) Limited ("CGS-CIMB UK"). CGS-CIMB UK is authorized and regulated by the Financial Conduct Authority and its registered office is at 27 Knightsbridge, London, SW1X7YB. The material distributed by CGS-CIMB UK has been prepared in accordance with CGS-CIMB's policies for managing conflicts of interest arising as a result of publication and distribution of this material. This material is for distribution only to, and is solely directed at, selected persons on the basis that those persons: (a) are eligible counterparties and professional clients of CGS-CIMB UK; (b) have professional experience in matters relating to investments falling within Article 19(5) of the Financial Services and Markets Act 2000 (Financial Promotion) Order 2005 (as amended, the "Order"), (c) fall within Article 49(2)(a) to (d) ("high net worth companies, unincorporated associations etc") of the Order; (d) are outside the United Kingdom subject to relevant regulation in each jurisdiction, material(all such persons together being referred to as "relevant persons"). This material is directed only at relevant persons and must not be acted on or relied on by persons who are not relevant persons. Any investment or investment activity to which this material relates is available only to relevant persons and will be engaged in only with relevant persons.

This material is categorised as non-independent for the purposes of CGS-CIMB UK and therefore does not provide an impartial or objective assessment of the subject matter and does not constitute independent research. Consequently, this material has not been prepared in accordance with legal requirements designed to promote the independence of research and will not be subject to any prohibition on dealing ahead of the dissemination of research. Therefore, this material is considered a marketing communication.

United States: This report is prepared for and distributed in the United States of America by CGS-CIMB Securities (USA) Inc, a U.S. registered brokerdealer and an affiliate of CGS-CIMB Securities Sdn. Bhd., CGS-CIMB Research Pte Ltd, PT CGS-CIMB Sekuritas Indonesia, CGS-CIMB Securities (Thailand) Co. Ltd, CGS-CIMB Securities (Hong Kong) Limited and CGS-CIMB Securities (India) Private Limited, and is distributed solely to persons who qualify as "U.S. Institutional Investors" as defined in Rule 15a-6 under the Securities and Exchange Act of 1934. This communication is only for Institutional Investors whose ordinary business activities involve investing in shares, bonds, and associated securities and/or derivative securities and who have professional experience in such investments. Any person who is not a U.S. Institutional Investor or Major Institutional Investor must not rely on this communication. The delivery of this report to any person in the United States of America is not a recommendation to effect any transactions in the securities discussed herein, or an endorsement of any opinion expressed herein. CGS-CIMB Securities (USA) Inc, is a FINRA/SIPC member and takes responsibility for the content of this report. For further information or to place an order in any of the above-mentioned securities please contact a registered representative of CGS-CIMB Securities (USA) Inc.

CGS-CIMB Securities (USA) Inc. has managed or co-managed a public offering of securities in the past 12 months.

CGS-CIMB Securities (USA) Inc. has not managed or co-managed a public offering of any of the securities mentioned in the past 12 months.

CGS-CIMB Securities (USA) Inc. has received compensation for investment banking services in the past 12 months.

CGS-CIMB Securities (USA) Inc. has not received compensation for investment banking services from any of the company mentioned in the past 12 months.

CGS-CIMB Securities (USA) Inc. expects to receive or intend to seek compensation for investment banking services within the next 3 months.

CGS-CIMB Securities (USA) Inc. neither expects to receive nor intends to seek compensation for investment banking services from any of the company mentioned within the next 3 months.

As of the end of the month immediately preceding the date of publication of this report, CGS-CIMB Securities (USA) Inc. beneficially owns 1% or more of any class of common equity securities.

United States Third-Party Disclaimer: If this report is distributed in the United States of America by Raymond James & Associates, Inc ("RJA"), this report is third-party research prepared for and distributed in the United States of America by RJA pursuant to an arrangement between RJA and CGS-CIMB Securities International Pte. Ltd. ("CGS-CIMB"). CGS-CIMB is not an affiliate of RJA. This report is distributed solely to persons who qualify as "U.S. Institutional Investors" or as "Major U.S. Institutional Investors" as defined in Rule 15a-6 under the Securities and Exchange Act of 1934, as amended. This communication is only for U.S. Institutional Investors or Major U.S. Institutional Investor whose ordinary business activities involve investing in shares, bonds, and associated securities and/or derivative securities and who have professional experience in such investments. Any person who is not a U.S. Institutional Investor or Major U.S. Institutional Investor must not rely on this communication. The delivery of this report to any person in the U.S. is not a recommendation to effect any transactions in the securities discussed herein, or an endorsement of any opinion expressed herein. If you are receiving this report in the U.S from RJA, a FINRA/SIPC member, it takes responsibility for the content of this report. For further information or to place an order in any of the above-mentioned securities please contact a registered representative of CGS-CIMB Securities (USA) Inc. or RJA.

Other jurisdictions: In any other jurisdictions, except if otherwise restricted by laws or regulations, this report is only for distribution to professional, institutional, or sophisticated investors as defined in the laws and regulations of such jurisdictions.



Corporate Governance Report of Thai Listed Companies (CGR). CG Rating by the Thai Institute of Directors Association (Thai IOD) in 2020, Anti-Corruption 2020

ADVANC - Excellent, Certified, AMATA - Excellent, Certified, ANAN - Excellent, n/a, AOT - Excellent, n/a, AP - Excellent, Certified, ASP - Excellent, n/a, AU - Good, n/a, BAM - Very Good, Certified, BAY - Excellent, Certified, BBL - Very Good, Certified, BCH - Good, Certified, BCP - Excellent, Certified, BCPG - Excellent, Certified, BDMS - Excellent, n/a, BEAUTY - Good, n/a, BH - Good, n/a, BJC - Very Good, n/a, BLA - Excellent, Certified, BTS - Excellent, Certified, CBG - Very Good, n/a, CCET - n/a, n/a, CENTEL - Excellent, Certified, CHAYO - Very Good, n/a, CHG - Very Good, n/a, CK - Excellent, n/a, COM7 - Very Good, Certified, CPALL - Excellent, Certified, CPF - Excellent, Certified, CPN - Excellent, Certified, CPNREIT – n/a, n/a, CRC – Very Good, n/a, DELTA - Excellent, Certified, DDD – Very Good, n/a, DIF – n/a, n/a, DOHOME – Very Good, n/a, DREIT - n/a, n/a, DTAC - Excellent, Certified, ECL - Excellent, Certified, EGCO - Excellent, Certified, EPG - Excellent, Certified, ERW - Very Good, Certified, GFPT - Excellent, Certified, GGC - Excellent, Certified, GLOBAL - Very Good, n/a, HANA - Excellent, Certified, HMPRO - Excellent, Certified, HUMAN - Good, n/a, ICHI - Excellent, Certified, III - Excellent, n/a, INTUCH - Excellent, Certified, IRPC - Excellent, Certified, ITD - Very Good, n/a, IVL - Excellent, Certified, JASIF - n/a, n/a, JKN - Excellent, Declared, JMT - Very Good, Declared, KBANK - Excellent, Certified, KCE - Excellent, Certified, KEX - n/a, n/a, KKP - Excellent, Certified, KSL - Excellent, Certified, KTB - Excellent, Certified, KTC - Excellent, Certified, LH - Excellent, n/a, LPN - Excellent, Certified, M - Very Good, Certified, MAKRO - Excellent, Certified, MC - Excellent, Certified, MEGA - Very Good, n/a, MINT -Excellent, Certified, MTC - Excellent, Certified, NETBAY - Very Good, n/a, NRF - n/a, n/a, OR - n/a, n/a, ORI - Excellent, Certified, OSP - Very Good, n/a, PLANB - Excellent, Certified, PRINC - Very Good, Certified, PR9 - Excellent, n/a, PSH - Excellent, Certified, PTT - Excellent, Certified, PTTEP - Excellent, Certified, PTTGC - Excellent, Certified, QH - Excellent, Certified, RBF - Good, n/a, RS - Excellent, n/a, RSP - Good, n/a, S -Excellent, n/a, SAK - n/a, n/a, SAPPE - Very Good, Certified, SAWAD - Very Good, n/a, SCB - Excellent, Certified, SCC - Excellent, Certified, SCGP - n/a, n/a, SHR - Very Good, n/a, SIRI - Excellent, Certified, SPA - Very Good, n/a, SPALI - Excellent, Declared, SPRC - Excellent, Certified, SSP -Good, Declared, STEC - n/a, n/a, SVI - Excellent, Certified, SYNEX - Very Good, n/a, TCAP - Excellent, Certified, THANI - Excellent, Certified, TISCO - Excellent, Certified, TKN - Very Good, n/a, TMB - Excellent, Certified, TOP - Excellent, Certified, TRUE - Excellent, Certified, TU - Excellent, Certified, TVO - Excellent, Certified, VGI - Excellent, Certified, WHA - Excellent, Certified, WHART - n/a, n/a, WICE - Excellent, Certified, WORK -Good, n/a.

- CG Score 2020 from Thai Institute of Directors Association (IOD)

- Companies participating in Thailand's Private Sector Collective Áction Coalition Against Corruption programme (Thai CAC) under Thai Institute of Directors (as of January 30, 2021) are categorised into: companies that have declared their intention to join CAC, and companies certified by CAC.

Recommendation Framework	
Stock Ratings	Definition:
Add	The stock's total return is expected to exceed 10% over the next 12 months.
Hold	The stock's total return is expected to be between 0% and positive 10% over the next 12 months.
Reduce	The stock's total return is expected to fall below 0% or more over the next 12 months.
The total expected return of a stock is defined as the sum of the: (i) percentage difference between the target price and the current price and (ii) the forward net dividend yields of the stock. Stock price targets have an investment horizon of 12 months.	
Sector Ratings	Definition:
Overweight	An Overweight rating means stocks in the sector have, on a market cap-weighted basis, a positive absolute recommendation.
Neutral	A Neutral rating means stocks in the sector have, on a market cap-weighted basis, a neutral absolute recommendation.
Underweight	An Underweight rating means stocks in the sector have, on a market cap-weighted basis, a negative absolute recommendation.
Country Ratings	Definition:
Overweight	An Overweight rating means investors should be positioned with an above-market weight in this country relative to benchmark.
Neutral	A Neutral rating means investors should be positioned with a neutral weight in this country relative to benchmark.
Underweight	An Underweight rating means investors should be positioned with a below-market weight in this country relative to benchmark.