



India

ADD (no change)

Sell 1 Consensus ratings*: Buy 37 Hold 2 Current price: Rs82 Rs110 Target price: Rs110 Previous target: Up/downside: 34.1% InCred Research / Consensus: 9.0% FED.NS Reuters: Bloombera: FB IN US\$2,222m Market cap: Rs1,62,711m US\$32.5m Average daily turnover: Rs2380.2m Current shares o/s: 1,996.2m Free float: 100.0% *Source: Bloomberg

Key changes in this note

> FY22F PAT raised by 5%



		Source: E	Bloomberg
Price performance	1M	3M	12M
Absolute (%)	6.7	(5.9)	86.4
Relative (%)	5.1	(2.6)	12.9

Major shareholders	% held
Franklin Templeton Mutual Fund	5.0
ICICI Prudential Mutual Fund	4.8
Life Insurance Corporation of India	3.9

Federal Bank

Overall a stable quarter

- Federal Bank's 4QFY3/21 PAT grew 59% yoy because of NII growth of 16.8% yoy and lower provisions (which formed 27.4% of PPoP).
- End-4QFY21 delinquencies were at 0.5% of one-year lagged loans (vs 0.91% in 3Q proforma). COVID-related restructuring stood at 1.1% of advances.
- We raise our FY22F PAT by 5% to reflect better revenue progression partially offset by increase in credit cost. Reiterate Add with an unchanged TP of Rs110.

Stable quarter - PAT up 59% yoy, delinquencies receded

Overall 4Q performance was strong with PAT growth of 59% yoy, largely driven by NII growth of 17% yoy and lower provisions (27.4% of pre provisions profit). PPoP growth at -7.7% yoy was weak due to higher portfolio gain in the corresponding quarter last year. Provisions on interest on interest stood at Rs0.2bn in 4Q. Delinquencies dropped sequentially to 0.49%, and on an aggregate basis 3Q and 4Q slippages formed 1.4% of one-year lagged loans. GNPL ratio was 3.41% (+3bp qoq) and NNPL ratio was 1.19% (5bp qoq). The 1.1% of loan book restructured as on 4Q stood at Rs14bn, largely coming from the retail segment.

Asset quality held up well; restructured book at 1.1% of advances

Federal Bank's overall delinquencies during the quarter receded sequentially to 0.49% of one-year lagged loans vs 0.91% in 3Q. Retail and MSME formed 50%/23% respectively of total slippages. GNPLs witnessed some uptick and stood at 3.41% vs 3.38% in 3Q. NNPLs stood at 1.19% Provision coverage ratio (excluding write-offs) stood at 66% in 4Q. Advances under restructuring (COVID specific) came in at Rs14bn (1.1% of total advances) until 4Q, against Rs15bn-16bn guided earlier and Rs10.9bn (0.85%) in 3Q. Collection efficiencies remained largely stable at 95% (at pre-COVID levels). The retail segment formed ~70% of the total restructured pool. Management said these were largely home loans (70% are secured). 10% of restructured book was provided for as on 4Q.

Loan growth acceleration continues; NIMs largely flat qoq

Overall loan growth in 4QFY21 was 8% yoy (5% qoq), higher than system loan growth of c.5%. Retail loans rose 19% yoy, driven by auto (15% yoy) and mortgage and loan against property (LAP) loans (10% yoy each). Corporate loan growth was tepid and declined 4% yoy. Management highlighted that the bank would focus on building up unsecured book including credit card and MFI targeted to mark Rs70bn-80bn over the next two years. This, in our view, will be margin accretive. NIM in 4Q was largely flat at 3.4% with 33bp decline in yields offset by decline in cost of deposits by 17bp qoq. Deposits granularised further and grew 13% yoy, driven by savings deposit growth of 22% yoy. CASA ratio was 33.8%.

Valuations attractive, reiterate Add

Federal Bank's overall 4QFY21 was a stable quarter with stable operating performance, a slight uptick in NIM and asset quality holding up well with lower restructured book. We raise our PAT estimates for FY22F by 5% to reflect better revenue progression with higher NII growth and slight uptick in credit cost. We believe the stock's valuation at the current level is inexpensive at 0.8x FY23F book value. Reiterate Add, with TP of Rs110 (1.1x FY23F P/BV) and sustainable ROE of 14%. Potential catalysts: Lower-than-expected credit cost. Downside risk: Higher-than-expected delinquencies due to the second wave of COVID.

Financial Summary	Mar-19A	Mar-20A	Mar-21A	Mar-22F	Mar-23F
Net Interest Income (Rsm)	41,763	46,489	55,337	64,318	74,173
Total Non-Interest Income (Rsm)	13,510	19,300	19,449	20,837	22,295
Operating Revenue (Rsm)	55,274	65,789	74,786	85,156	96,468
Total Provision Charges (Rsm)	(8,559)	(11,722)	(16,496)	(15,766)	(14,148)
Net Profit (Rsm)	12,439	15,414	15,903	20,754	25,302
Core EPS (Rs)	6.27	7.73	7.97	10.39	12.65
Core EPS Growth	41%	23%	3%	30%	22%
FD Core P/E (x)	13.01	10.56	10.24	7.85	6.45
DPS (Rs)	2.40	0.00	0.70	2.40	2.40
Dividend Yield	2.94%	0.00%	0.86%	2.94%	2.94%
BVPS (Rs)	66.9	72.8	80.8	88.7	98.8
P/BV (x)	1.22	1.12	1.01	0.92	0.83
ROE	9.8%	11.1%	10.4%	12.3%	13.5%
% Change In Core EPS Estimates				4.9%	1.2%
InCred Research/Consensus EPS (x)				1.05	1.04

SOURCES: INCRED RESEARCH ESTIMATES, COMPANY REPORTS. PRICED AS AT 17 MAY 2021



Saili CHHFDA T (91) 22 4161 1550 E saili.chheda@incredcapital.com



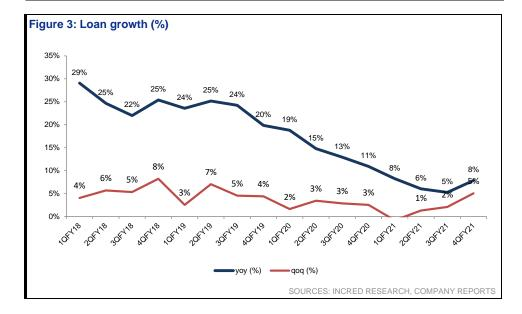


Key charts

Figure 1: COVID-specific restructuring details	S
Particulars	Rs bn
Restructuring done in 2QFY21	0.28
Restructuring done in 3QFY21	6.63
Restructuring done in 4QFY21	7.18
Restructuring done till date	14.09
	SOURCES: INCRED RESEARCH, COMPANY REPORTS

Figure 2: 4QFY21 COVID-specific restructuring – Business wise					
Particulars	Rs bn				
Retail	9.59				
Business Banking	2.36				
Commercial banking	2.09				
Agri	0.05				
Total restructuring	14.09				
	SOURCES: INCRED RESEARCH, COMPANY REPORTS				

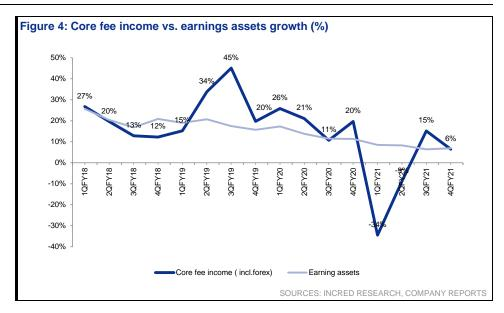
Retail loans grew 19% yoy, while corporate loans growth stood at -4% yoy.





Federal Bank | May 18, 2021





NIM stayed largely flat qoq at 3.2% in 4QFY21.

End-4QFY21 delinquencies were at ~Rs6bn, 0.5% of one-year lagged loans, down 42bp qoq.

Figure 5: Calculated net interest margin (%)									
Particulars	2QFY20	3QFY20	4QFY20	1QFY21	2QFY21	3QFY21	4QFY21		
Yield on loans	9.3%	9.2%	9.0%	8.9%	8.9%	8.7%	8.3%		
Interest cost to avg Interest bearing liabilities	5.9%	5.8%	5.5%	5.2%	5.0%	4.7%	4.4%		
Yield on investments	6.7%	6.9%	6.8%	6.9%	6.7%	6.5%	6.4%		
Loan-deposit ratio	83%	82%	80%	78%	78%	78%	76%		
NIM (reported)	3.0%	3.0%	3.0%	3.1%	3.1%	3.2%	3.2%		
			SOURCES	S: INCRED R	RESEARCH	, COMPANY	REPORTS		

Figure 6: Asset quality								
Rs m	1QFY20	2QFY20	3QFY20	4QFY20	1QFY21	2QFY21	3QFY21	4QFY21
Gross NPLs	33,947	36,121	36,187	35,310	36,556	35,520	34,702	46,024
% growth yoy	18.3%	13.4%	7.7%	8.3%	7.7%	-1.7%	-4.1%	30.3%
% growth qoq	4.1%	6.4%	0.2%	-2.4%	3.5%	-2.8%	-2.3%	32.6%
Gross NPLs to Loans (%)	2.9%	3.0%	2.9%	2.8%	2.9%	2.8%	2.7%	3.4%
Gross NPAs - additions	4,340	5,710	6,030	3,120	1,840	100	10,890	5,980
% of loans (one year lag)	0.5%	0.6%	0.6%	0.3%	0.2%	0.0%	0.9%	0.5%
Net NPLs	16,728	18,436	19,410	16,070	14,775	12,180	7,572	15,693
% growth	3.2%	2.6%	6.8%	-1.2%	-11.7%	-33.9%	-61.0%	-2.3%
Net NPLs to Loans (%)	1.5%	1.6%	1.6%	1.3%	1.2%	1.0%	0.6%	1.2%
Total rest. loans (o/s std. loans)	6,190	6,120	4,630	3,970	4,060	4,410	11,290	11,290
% of loans	0.6%	0.5%	0.4%	0.3%	0.3%	0.4%	0.9%	0.9%
			SC	DURCES: IN	NCRED RE	SEARCH, (COMPANY	REPORTS

290 0.1%	1,740 0.4%	0.0%	3120 0.6%	0.000
	0.4%	0.0%	0.6%	0.00/
1 000			0.070	0.0%
1,220	80	0	3,040	2,080
0.6%	0.0%	0.0%	1.3%	0.9%
970	10	10	3140	3010
0.3%	0.0%	0.0%	0.9%	0.8%
2,840	1,840	20	10,890	5,980
0.3%	0.2%	0.0%	1.0%	0.5%
-	0.6% 970 0.3% 2,840	0.6% 0.0% 970 10 0.3% 0.0% 2,840 1,840 0.3% 0.2%	0.6% 0.0% 0.0% 970 10 10 0.3% 0.0% 0.0% 2,840 1,840 20 0.3% 0.2% 0.0%	0.6% 0.0% 0.0% 1.3% 970 10 10 3140 0.3% 0.0% 0.0% 0.9% 2,840 1,840 20 10,890



Federal Bank | May 18, 2021



Figure 8: Federal Bank – quarterly results summary									
Rs m	2QFY20	3QFY20	4QFY20	1QFY21	2QFY21	3QFY21	4QFY21		
Net interest income	11,238	11,549	12,160	12,964	13,799	14,370	14,204		
% growth	9.9%	7.2%	10.9%	12.3%	22.8%	24.4%	16.8%		
Interest Expense / Interest Income (%)	65.5%	65.3%	64.2%	62.4%	60.4%	58.5%	57.8%		
Commision / Brokerage	2,520	2,540	2,650	1,470	2,560	3,120	3,230		
% growth	26.0%	23.3%	14.7%	-32.6%	1.6%	22.8%	21.9%		
Forex / Derivatives	640	560	760	240	320	450	400		
% growth	4.9%	-24.3%	40.7%	-44.2%	-50.0%	-19.6%	-47.4%		
Portfolio gains	820	650	3,690	3.040	1,410	1.060	590		
Portfolio gains (% of Total Income)	5.3%	4.2%	19.1%	17.0%	7.5%	5.5%	3.1%		
Recovery from w-off bad loans	220	320	10.170	130	800	190	440		
Total other income	4.200	4,070	7,110	4,880	5,090	4,820	4,660		
% growth	30.0%	17.6%	72.6%	24.5%	21.2%	18.4%	-34.5%		
Total Income	15,438	15,619	19,270	17,844	18,889	19,190	18,864		
Payment to Employees	-4.407	-4,148	-5,191	-4,959	-4,875	-5,256	-5,252		
% growth	42.7%	17.3%	40.2%	24.6%	10.6%	26.7%	1.2%		
Other Operating expenses	-3,852	-4,042	-4,487	-3,566	-3,952	-4,303	-4,754		
% growth	13.7%	11.9%	17.1%	-2.3%	2.6%	6.5%	5.9%		
Total operating expenses	-8,259	-8,190	-9,678	-8,524	-8,827	-9,560	-10,007		
% growth	27.5%	14.5%	28.4%	11.7%	6.9%	16.7%	3.4%		
% growth % of Total Income (exc. portfolio income)	56.5%	54.7%	62.1%	57.6%	50.5%	52.7%	54.8%		
	7,179								
Operating Income before provisions		7,430	9,592	9,320	10,062	9,631	8,857		
% growth Provisions - total	2.9% -2,518	4.9% -1,609	27.0% -5,675	19.0% -3.950	40.2% -5,920	29.6% -4,206	-7.7% -2,423		
% growth	-12.8%	-15.4%	219.3%	105.7%	135.1%	161.5%	-57.3%		
Profit before tax	4,661	5,821	3,917	5,370	4,142	5,424	6,434		
% growth	14.0%	12.3%	-32.1%	-9.2%	-11.1%	-6.8%	64.3%		
Provision for Taxes	-503	-1,423	-906	-1,370	-1,069	-1,382	-1,650		
% tax rate	10.8%	24.4%	23.1%	25.5%	25.8%	25.5%	25.6%		
Net Profit	4,158	4,398	3,011	4,000	3,074	4,043	4,784		
% growth	56.2%	31.6%	-21.1%	3.9%	-26.1%	-8.1%	58.9%		
NIMs (reported)	3.0%	3.0%	3.0%	3.1%	3.1%	3.2%	3.2%		
Loans (Rs bn)	1,159	1,192	1,223	1,213	1,229	1,255	1,319		
% growth	14.8%	13.0%	10.9%	8.3%	6.1%	5.3%	7.9%		
Deposits (Rs bn)	1,395	1,446	1,523	1,549	1,567	1,617	1,726		
% growth	18.1%	17.1%	12.8%	16.9%	12.3%	11.8%	13.4%		
Savings deposits	366	380	392	421	443	466	477		
% growth	11.1%	11.9%	10.6%	20.6%	21.2%	22.5%	21.7%		
Current deposits	75	75	73	76	85	92	107		
% growth	13.9%	18.3%	-8.6%	11.1%	13.4%	22.7%	47.3%		
CASA to Total deposits (%)	31.5%	31.5%	30.5%	32.0%	33.7%	34.5%	33.8%		
Loans / Deposits (%)	83.0%	82.5%	80.3%	78.3%	78.4%	77.6%	76.4%		
Gross NPLs (Rs bn)	36.1	36.2	35.3	36.6	35.5	34.7	46.0		
Gross NPLs (%)	3.0%	2.9%	2.8%	2.9%	2.8%	2.7%	3.4%		
Net NPLs (Rs bn)	18.4	19.4	16.1	14.8	12.2	7.6	15.7		
Net NPLs (%)	1.6%	1.6%	1.3%	1.2%	1.0%	0.6%	1.2%		
Provision coverage ratio (%)	49.0%	46.4%	54.5%	59.6%	65.7%	78.2%	65.9%		
CAR - Tier I (%)	12.9%	12.6%	13.3%	13.0%	13.3%	13.0%	13.9%		
			SOURCES:	INCRED RE	ESEARCH,	COMPANY	REPORTS		

Particulars	Old estima	Old estimates		ates	Change (%)	
Rs bn	FY22F	FY23F	FY22F	FY23F	FY22F	FY23F
NII	63	72	64	74	2.7%	2.7%
PPoP	41	45	44	48	5.5%	5.8%
PBT	26	33	28	34	4.7%	1.1%
PAT	20	25	21	25	4.7%	1.1%
EPS (Rs.)	9.9	12.5	10.4	12.7	4.9%	1.2%
RoA	1.0%	1.1%	1.0%	1.1%	0.1%	0.0%
RoE	12.1%	13.8%	12.3%	13.5%	0.1%	-0.3%
			SOURCES: II	NCRED RESEAR	CH, COMPANY	REPORTS

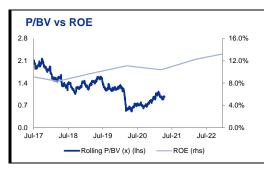
We acknowledge the contribution of Gaushal Gandhi (trainee) in writing this note.



Federal Bank | May 18, 2021



BY THE NUMBERS





Profit & Loss					
(Rsm)	Mar-19A	Mar-20A	Mar-21A	Mar-22F	Mar-23F
Net Interest Income	41,763	46,489	55,337	64,318	74,173
Total Non-Interest Income	13,510	19,300	19,449	20,837	22,295
Operating Revenue	55,274	65,789	74,786	85,156	96,468
Total Non-Interest Expenses	(26,439)	(32,420)	(35,434)	(40,022)	(46,697)
Pre-provision Operating Profit	27,631	32,033	37,869	43,502	47,961
Total Provision Charges	(8,559)	(11,722)	(16,496)	(15,766)	(14,148)
Operating Profit After Provisions	19,073	20,311	21,373	27,735	33,813
Pretax Income/(Loss) from Assoc.					
Operating EBIT (incl Associates)	19,073	20,311	21,373	27,735	33,813
Non-Operating Income/(Expense)					
Profit Before Tax (pre-EI)	19,073	20,311	21,373	27,735	33,813
Exceptional Items					
Pre-tax Profit	19,073	20,311	21,373	27,735	33,813
Taxation	(6,634)	(4,898)	(5,470)	(6,981)	(8,511)
Consolidation Adjustments & Others					
Exceptional Income - post-tax					
Profit After Tax	12,439	15,414	15,903	20,754	25,302
Minority Interests					
Pref. & Special Div					
FX And Other Adj.					
Net Profit	12,439	15,414	15,903	20,754	25,302
Recurring Net Profit					

Balance Sheet Employment					
(Rsm)	Mar-19A	Mar-20A	Mar-21A	Mar-22F	Mar-23F
Gross Loans/Cust Deposits	82.9%	81.5%	78.1%	79.8%	81.3%
Avg Loans/Avg Deposits	83.0%	82.2%	79.7%	79.0%	80.6%
Avg Liquid Assets/Avg Assets	27.2%	26.3%	27.3%	27.2%	25.8%
Avg Liquid Assets/Avg IEAs	30.4%	29.5%	31.5%	31.6%	29.5%
Net Cust Loans/Assets	69.2%	67.7%	65.5%	66.8%	68.2%
Net Cust Loans/Broad Deposits	81.7%	80.3%	76.4%	77.6%	79.0%
Equity & Provns/Gross Cust Loans	13.8%	13.7%	14.7%	14.6%	13.9%
Asset Risk Weighting	61.4%	61.0%	58.2%	58.2%	58.0%
Provision Charge/Avg Cust Loans	0.62%	0.94%	1.24%	1.03%	0.76%
Provision Charge/Avg Assets	0.42%	0.65%	0.84%	0.70%	0.53%
Total Write Offs/Average Assets	(1.10%)	(1.13%)	(1.59%)	(1.96%)	(2.12%)

SOURCES: INCRED RESEARCH, COMPANY REPORTS



Federal Bank | May 18, 2021



BY THE NUMBERS...cont'd

Balance Sheet					
(Rsm)	Mar-19A	Mar-20A	Mar-21A	Mar-22F	Mar-23F
Total Gross Loans	11,18,573	12,41,923	13,49,114	15,52,197	18,49,167
Liquid Assets & Invst. (Current)	3,14,210	3,54,299	3,66,996	4,12,559	4,63,818
Other Int. Earning Assets					
Total Gross Int. Earning Assets	14,32,783	15,96,222	17,16,110	19,64,756	23,12,985
Total Provisions/Loan Loss Reserve	(16,343)	(19,242)	(30,328)	(41,828)	(51,828)
Total Net Interest Earning Assets	14,16,440	15,76,979	16,85,782	19,22,927	22,61,157
Intangible Assets					
Other Non-Interest Earning Assets	58,865	88,220	1,22,201	1,40,531	1,61,610
Total Non-Interest Earning Assets	76,288	1,03,655	1,31,978	1,51,529	1,73,989
Cash And Marketable Securities	1,00,668	1,25,750	1,95,914	1,87,793	1,99,618
Long-term Investments					
Total Assets	15,93,395	18,06,384	20,13,674	22,62,250	26,34,763
Customer Interest-Bearing Liabilities	13,49,544	15,22,900	17,26,445	19,45,880	22,74,177
Bank Deposits					
Interest Bearing Liabilities: Others	77,813	1,02,676	88,441	1,01,707	1,16,963
Total Interest-Bearing Liabilities	14,27,357	16,26,620	18,17,130	20,51,212	23,96,352
Banks Liabilities Under Acceptances					
Total Non-Interest Bearing Liabilities	33,313	34,580	35,308	40,405	46,534
Total Liabilities	14,60,670	16,61,200	18,52,438	20,91,617	24,42,886
Shareholders Equity	1,32,730	1,45,180	1,61,236	1,77,199	1,97,705
Minority Interests					
Total Equity	1,32,730	1,45,180	1,61,236	1,77,199	1,97,705

Key Ratios					
	Mar-19A	Mar-20A	Mar-21A	Mar-22F	Mar-23F
Total Income Growth	16.6%	11.3%	19.0%	16.2%	15.3%
Operating Profit Growth	19.4%	15.7%	17.9%	14.7%	10.3%
Pretax Profit Growth	42%	6%	5%	30%	22%
Net Interest To Total Income	75.6%	70.7%	74.0%	75.5%	76.9%
Cost Of Funds	5.44%	5.61%	4.78%	4.82%	4.84%
Return On Interest Earning Assets	8.6%	8.7%	8.3%	8.6%	8.5%
Net Interest Spread	3.12%	3.12%	3.53%	3.74%	3.66%
Net Interest Margin (Avg Deposits)	3.38%	3.24%	3.41%	3.50%	3.52%
Net Interest Margin (Avg RWA)	4.58%	4.47%	4.87%	5.17%	5.21%
Provisions to Pre Prov. Operating Profit	31%	37%	44%	36%	29%
Interest Return On Average Assets	2.81%	2.73%	2.90%	3.01%	3.03%
Effective Tax Rate	34.8%	24.1%	25.6%	25.2%	25.2%
Net Dividend Payout Ratio	38.3%	31.1%	30.1%	23.1%	19.0%
Return On Average Assets	0.84%	0.91%	0.83%	0.97%	1.03%

Key Drivers					
	Mar-19A	Mar-20A	Mar-21A	Mar-22F	Mar-23F
Loan Growth (%)	19.9%	10.9%	7.9%	14.5%	19.0%
Net Interest Margin (%)	3.1%	3.1%	3.3%	3.5%	3.5%
Non Interest Income Growth (%)	16.6%	42.9%	0.8%	7.1%	7.0%
Cost-income Ratio (%)	50.0%	51.3%	49.4%	48.9%	50.3%
Net NPL Ratio (%)	1.5%	1.3%	1.2%	0.9%	0.8%
Total CAR (%)	14.1%	14.0%	14.7%	14.3%	13.7%
Deposit Growth (%)	20.5%	12.8%	13.4%	12.7%	16.9%
Loan-deposit Ratio (%)	81.7%	80.3%	76.4%	77.6%	79.0%

SOURCES: INCRED RESEARCH, COMPANY REPORTS



Banks | India Federal Bank | May 18, 2021



DISCLAIMER

This report (including the views and opinions expressed therein, and the information comprised therein) has been prepared for and is distributed by CGS-CIMB, Incred Research Services Private Limited (formerly known as by Earnest Innovation Partners Private Limited (hereinafter referred to as "IRSPL") pursuant to an arrangement between IRSPL and CGS-CIMB. IRSPL is not an affiliate of CGS-CIMB. IRSPL is held 76% by InCred Capital Wealth Portfolio Managers Private Limited and 24% by EIP Holdings Private Limited. IRSPL is registered with SEBI as a Research Analyst vide Registration No. INH000007793. Pursuant to a trademark agreement, IRSPL has adopted "InCred Equities" as its trademark for use in this report. The term "IRSPL" shall, unless the context otherwise requires, mean IRSPL and its affiliates, subsidiaries and related companies. The term "CGS-CIMB" shall denote, where appropriate, the relevant entity distributing or disseminating the report in the particular jurisdiction referenced below, or, in every other case except as otherwise stated herein, CGS-CIMB Securities International Pte. Ltd. and its affiliates, subsidiaries and related corporations This report is not directed to, or intended for distribution to or use by, any person or entity who is a citizen or resident of or located in any locality, state, country or other jurisdiction where such distribution, publication, availability or use would be contrary to law or regulation and remains subject to the "Restrictions on Distribution" set out below. If your status has changed or the distribution restrictions set out below impact your ability to receive this report please contact your usual CGS-CIMB representative.

By accepting this report, the recipient hereof represents and warrants that he is entitled to receive such report in accordance with the restrictions set forth below and agrees to be bound by the limitations contained herein (including the "Restrictions on Distributions" set out below). Any failure to comply with these limitations may constitute a violation of law and limit our ability to provide reports to you.

This report is being supplied to you strictly on the basis that it will remain confidential. No part of this report may be (i) copied, photocopied, duplicated, stored or reproduced in any form by any means; or (ii) redistributed or passed on, directly or indirectly, to any other person in whole or in part, for any purpose without the prior written consent of IRSPL or CGS-CIMB.

The information contained in this report is prepared from data believed to be correct and reliable at the time of issue of this report.

Under the terms of the agreement between IRSPL and CGS-CIMB, IRSPL is not required to issue regular reports on the subject matter of this report at any frequency and it may cease to do so or change the periodicity of reports at any time. Neither IRSPL nor CGS-CIMB is under any obligation to update this report in the event of a material change to the information contained in this report. Neither IRSPL nor CGS-CIMB has any and will accept any, obligation to (i) check or ensure that the contents of this report remain current, reliable or relevant; (ii) ensure that the content of this report constitutes all the information a prospective investor may require; (iii) ensure the adequacy, accuracy, completeness, reliability or fairness of any views, opinions and information, and accordingly, IRSPL and its affiliates/group companies and/or CGS-CIMB, its affiliates and related persons including China Galaxy International Financial Holdings Limited ("CGIFHL") and CIMB Group Sdn. Bhd. ("CIMBG") and their respective related corporations (and their respective directors, associates, connected persons and/or employees) shall not be liable in any manner whatsoever for any consequences (including but not limited to any direct, indirect or consequential losses, loss of profits and damages) of any reliance thereon or usage thereof. In particular, CGS-CIMB disclaims all responsibility and liability for the views and opinions set out in this report.

Unless otherwise specified, this report is based upon reasonable sources. Such sources will, unless otherwise specified, for market data, be market data and prices available from the main stock exchange or market where the relevant security is listed, or, where appropriate, any other market. Information on the accounts and business of company(ies) will generally be based on published statements of the company(ies), information disseminated by regulatory information services, other publicly available information and information resulting from our research. Whilst every effort is made to ensure that statements of facts made in this report are accurate, all estimates, projections, forecasts, expressions of opinion and other subjective judgments contained in this report are based on assumptions considered to be reasonable as of the date of the document in which they are contained and must not be construed as a representation that the matters referred to therein will occur. Past performance is not a reliable indicator of future performance. The value of investments may go down as well as up and those investing may, depending on the investments in question, lose more than the initial investment. No report shall constitute an offer or an invitation by or on behalf of IRSPL and its affiliates/group companies and/or CGS-CIMB or their respective affiliates (including CGIFHL, CIMBG and their respective related corporations) or IRSPL and its affiliates/group companies, to any person to buy or sell any investments.

By IRSPL producing this report for CGS-CIMB, IRSPL has confirmed to CGS-CIMB that the opinions expressed are based on information it believes to be accurate and complete and obtained through reliable public or other non-confidential sources at the time made. (Information barriers and other arrangements may be established where necessary to prevent conflicts of interests arising. However, the analyst(s) may receive compensation that is based on his/their coverage of company(ies) in the performance of his/their duties or the performance of his/their recommendations. In reviewing this report, an investor should be aware that any or all of the foregoing, among other things, may give rise to real or potential conflicts of interest. Additional information is, subject to the duties of confidentiality, available on request.

The report is not a "prospectus" as defined under Indian Law, including the Companies Act, 2013, and is not, and shall not be, approved by, or filed or registered with, any Indian regulator, including any Registrar of Companies in India, SEBI, any Indian stock exchange, or the Reserve Bank of India. No offer, or invitation to offer, or solicitation of subscription with respect to any such securities listed or proposed to be listed in India is being made, or intended to be made, to the public, or to any member or section of the public in India, through or pursuant to this report

The research analysts, strategists or economists principally responsible for the preparation of this research report are segregated from the other activities of IRSPL. Information barriers and other arrangements have been established, as required, to prevent any conflicts of interests.

IRSPL may have issued other reports (based on technical analysis, event specific, short term views etc.) that are inconsistent with and reach different conclusion from the information presented in this report.

Holding of Analysts/Relatives of Analysts, IRSPL and Associates of IRSPL in the covered securities, as on the date of publishing of this report



Federal Bank | May 18, 2021



	Analyst/ Relative	Entity/ Associates
any financial interests in the company covered in this report (subject company) and nature of such financial interest	NO	NO
actual/beneficial ownership of 1% or more in securities of the subject company at the end of the month immediately preceding the date of publication of the research report or date of the public appearance;	NO	NO
any other material conflict of interest at the time of publication of the research report or at the time of public appearance	NO	NO
received any compensation from the subject company in the past twelve months for investment banking or merchant banking or brokerage services or investment advisory or depository or distribution from the subject company in the last twelve months for products/services other than investment banking or merchant banking or broker- age services or investment advisory or depository or distribution from the subject company in the last twelve months	NO	NO
managed or co-managed public offering of securities for the subject company in the last twelve months	NO	NO
received any compensation or other benefits from the subject company or third party in connection with the research report	NO	NO
served as an officer, director or employee of the subject company	NO	NO
been engaged in market making activity for the subject company	NO	NO

Analyst declaration

- The analyst responsible for the production of this report hereby certifies that the views expressed herein accurately and exclusively reflect his or her personal views and opinions about any and all of the issuers or securities analysed in this report and were prepared independently and autonomously in an unbiased manner.
- No part of the compensation of the analyst(s) was, is, or will be directly or indirectly related to the inclusion of specific recommendations(s) or view(s) in this report or based any specific investment banking transaction.
- The analyst(s) has(have) not had any serious disciplinary action taken against him/her(them).
- The analyst, strategist, or economist does not have any material conflict of interest at the time of publication of this report.
- The analyst(s) has(have) received compensation based upon various factors, including quality, accuracy and value of research, overall firm performance, client feedback and competitive factors.

CGS-CIMB DISCLOSURES

Country	CGS-CIMB Entity	Regulated by
Hong Kong	CGS-CIMB Securities (Hong Kong) Limited	Securities and Futures Commission Hong Kong
India	CGS-CIMB Securities (India) Private Limited	Securities and Exchange Board of India (SEBI)
Indonesia	PT CGS-CIMB Sekuritas Indonesia	Financial Services Authority of Indonesia
Malaysia	CGS-CIMB Securities Sdn. Bhd.	Securities Commission Malaysia
Singapore	CGS-CIMB Research Pte. Ltd.	Monetary Authority of Singapore
South Korea	CGS-CIMB Securities (Hong Kong) Limited, Korea Branch	Financial Services Commission and Financial Supervisory Service
Thailand	CGS-CIMB Securities (Thailand) Co. Ltd.	Securities and Exchange Commission Thailand

Other Significant Financial Interests:

As at the end of 30th April 2021 immediately preceding the date of this report CGS-CIMB does not:

- (i) have a proprietary position in the securities (which may include but not be limited to shares, warrants, call warrants and/or any other derivatives) in the company(ies) covered in this report except for the following:
 - (a) Nil
- (ii) act as market maker or have assumed an underwriting commitment in securities of the company(ies) covered in this report except for the following:

 (a) Nil
- (iii) perform or seek to perform significant investment banking, advisory, underwriting or placement services for or relating to the company(ies) covered in this report and/or solicit such investment, advisory or other services from the company(ies) covered in this report except for the following:
- (a) Nil



Federal Bank | May 18, 2021



CGS-CIMB, its affiliates, related corporations (including CGIFHL, CIMBG and their respective related corporations) and/or their respective directors, associates, connected parties and/or employees and/or IRSPL and/or its affiliates and/or its Directors/employees may own or have positions in securities of the company(ies) covered in this report or any securities related thereto and may from time to time add to or dispose of, or may be materially interested in, any such securities.

CGS-CIMB, its affiliates and related corporations (including CGIFHL, CIMBG and their respective related corporations) and/or IRSPL and/or its affiliates and/or its Directors/employees may do and seek to do business with the company(ies) covered in this research report and may from time to time (a) buy/sell the securities covered in this report, from time to time and/or (b) act as market maker or have assumed an underwriting commitment in securities of such company(ies), and/or (c) may sell them to or buy them from customers on a principal basis and/or (d) may also perform or seek to perform significant investment banking, advisory, underwriting or placement services for or relating to such company(ies) and/or (e) solicit such investment, advisory or other services from any entity mentioned in this report and/or (f) act as a lender/borrower to such company and may earn brokerage or other compensation. However, Analysts are forbidden to acquire, on their own account or hold securities (physical or uncertificated, including derivatives) of companies in respect of which they are compiling and producing financial recommendations or in the result of which they play a key part

This report does not purport to contain all the information that a prospective investor may require. Neither CGS-CIMB nor any of its affiliates (including CGIFHL, CIMBG and their related corporations) make any guarantee, representation or warranty, express or implied, as to the adequacy, accuracy, completeness, reliability or fairness of any such information and opinion contained in this report. Neither CGS-CIMB nor any of its affiliates nor their related persons (including CGIFHL, CIMBG and their related corporations) shall be liable in any manner whatsoever for any consequences (including but not limited to any direct, indirect or consequential losses, loss of profits and damages) of any reliance thereon or usage thereof.

This report is general in nature and has been prepared for information purposes only. It is intended for circulation amongst CGS-CIMB's and its affiliates' (including CGIFHL's, CIMBG's and their respective related corporations') clients generally and does not have regard to the specific investment objectives, financial situation and the particular needs of any specific person who may receive this report. The information and opinions in this report are not and should not be construed or considered as an offer, recommendation or solicitation to buy or sell the subject securities, related investments or other financial instruments or any derivative instrument, or any rights pertaining thereto.

Investors are advised to make their own independent evaluation of the information contained in this report, consider their own individual investment objectives, financial situation and particular needs and consult their own professional and financial advisers as to the legal, business, financial, tax and other aspects before participating in any transaction in respect of the securities of company(ies) covered in this report. The securities of such company(ies) may not be eligible for sale in all jurisdictions or to all categories of investors.

The report is not a "prospectus" as defined under Indian Law, including the Companies Act, 2013, and is not, and shall not be, approved by, or filed or registered with, any Indian regulator, including any Registrar of Companies in India, SEBI, any Indian stock exchange, or the Reserve Bank of India. No offer, or invitation to offer, or solicitation of subscription with respect to any such securities listed or proposed to be listed in India is being made, or intended to be made, to the public, or to any member or section of the public in India, through or pursuant to this report

Restrictions on Distributions

Australia: Despite anything in this report to the contrary, this research is prepared for and provided in Australia by CGS-CIMB Securities (Singapore) Pte. Ltd. and CGS-CIMB Securities (Hong Kong) Limited. This research is only available in Australia to persons who are "wholesale clients" (within the meaning of the Corporations Act 2001 (Cth) and is supplied solely for the use of such wholesale clients and shall not be distributed or passed on to any other person. You represent and warrant that if you are in Australia, you are a "wholesale client". This research is of a general nature only and has been prepared without taking into account the objectives, financial situation or needs of the individual recipient. CGS-CIMB Securities (Singapore) Pte. Ltd. and CGS-CIMB Securities (Hong Kong) Limited do not hold, and are not required to hold an Australian financial services license. CGS-CIMB Securities (Singapore) Pte. Ltd. and CGS-CIMB Securities (Hong Kong) Limited rely on "passporting" exemptions for entities appropriately licensed by the Monetary Authority of Singapore (under ASIC Class Order 03/1102) and the Securities and Futures Commission in Hong Kong (under ASIC Class Order 03/1103).

Canada: This report has not been prepared in accordance with the disclosure requirements of Dealer Member Rule 3400 – Research Restrictions and Disclosure Requirements of the Investment Industry Regulatory Organization of Canada. For any research report distributed by CIBC, further disclosures related to CIBC conflicts of interest can be found at https://researchcentral.cibcwm.com.

China: For the purpose of this report, the People's Republic of China ("PRC") does not include the Hong Kong Special Administrative Region, the Macau Special Administrative Region or Taiwan. The distributor of this report has not been approved or licensed by the China Securities Regulatory Commission or any other relevant regulatory authority or governmental agency in the PRC. This report contains only marketing information. The distribution of this report is not an offer to buy or sell to any person within or outside PRC or a solicitation to any person within or outside of PRC to buy or sell any instruments described herein. This report is being issued outside the PRC to a limited number of institutional investors and may not be provided to any person other than the original recipient and may not be reproduced or used for any other purpose.

France: Only qualified investors within the meaning of French law shall have access to this report. This report shall not be considered as an offer to subscribe to, or used in connection with, any offer for subscription or sale or marketing or direct or indirect distribution of financial instruments and it is not intended as a solicitation for the purchase of any financial instrument.

Germany: This report is only directed at persons who are professional investors as defined in sec 31a(2) of the German Securities Trading Act (WpHG). This publication constitutes research of a non-binding nature on the market situation and the investment instruments cited here at the time of the publication of the information.

The current prices/yields in this issue are based upon closing prices from Bloomberg as of the day preceding publication. Please note that neither the German Federal Financial Supervisory Agency (BaFin), nor any other supervisory authority exercises any control over the content of this report.

Hong Kong: This report is prepared for and distributed in Hong Kong by CGS-CIMB Securities (Hong Kong) Limited ("CHK") which is licensed in Hong Kong by the Securities and Futures Commission for Type 1 (dealing in securities) and Type 4 (advising on securities) activities. Any investors wishing to purchase or otherwise deal in the securities covered in this report should contact the Head of Sales at CHK. The views and opinions in this report are our own as of the date hereof and are subject to change. If the Financial Services and Markets Act of the United Kingdom or the rules of the Financial Conduct Authority apply to a recipient, our obligations owed to such recipient therein are unaffected. CHK has no obligation to update its



Federal Bank | May 18, 2021



opinion or the information in this report.

This publication is strictly confidential and is for private circulation only to clients of CHK.

India: This report is prepared by IRSPL for and distributed in India by IRSPL or CGS-CIMB Securities (India) Private Limited ("CGS-CIMB India"), as the case may be. CGS-CIMB India is a subsidiary of CGS-CIMB Securities International Pte. Ltd. which is in turn is a 50:50 joint venture company of CGIFHL and CIMBG. The details of the members of the group of companies of CGS-CIMB can be found at www.cgs-cimb.com, CGIFHL at www.chinastock.com.hk/en/ACG/ContactUs/index.aspx and CIMBG at www.cimb.com/en/who-we-are.html. CGS-CIMB India is registered with the National Stock Exchange of India Limited and BSE Limited as a trading and clearing member (under the Securities and Exchange Board of India (Stock Brokers and Sub-Brokers) Regulations, 1992. . CGS-CIMB India is registered with SEBI (SEBI Registration Number: INZ000209135) as a Research Analyst (INH000000669) pursuant to the SEBI (Research Analysts) Regulations, 2014 ("Regulations").

By IRSPL producing this report for CGS-CIMB, IRSPL has confirmed to CGS-CIMB that the research analysts, strategists or economists principally responsible for the preparation of this report are segregated from the other activities of IRSPL and they have received compensation based upon various factors, including quality, accuracy and value of research, firm profitability or revenues, client feedback and competitive factors. Research analysts', strategists' or economists' compensation is not linked to investment banking or capital markets transactions performed or proposed to be performed by IRSPL, CGS-CIMB India or its affiliates.

This report does not take into account the particular investment objectives, financial situations, or needs of the recipients. It is not intended for and does not deal with prohibitions on investment due to law/jurisdiction issues etc. which may exist for certain persons/entities. Recipients should rely on their own investigations and take their own professional advice before investment.

CGS-CIMB India does not have actual / beneficial ownership of 1% or more securities of the subject company in this report, at the end of the month immediately preceding the date of publication of this report. However, since affiliates of CGS-CIMB India are engaged in the financial services business, they might have in their normal course of business financial interests or actual / beneficial ownership of one per cent or more in various companies including the subject company in this report.

CGS-CIMB India or its associates, may: (a) from time to time, have long or short position in, and buy or sell the securities of the subject company in this report; or (b) be engaged in any other transaction involving such securities and earn brokerage or other compensation or act as a market maker in the financial instruments of the subject company in this report or act as an advisor or lender/borrower to such company or may have any other potential conflict of interests with respect to any recommendation and other related information and opinions.

CGS-CIMB India, and their respective associates have not received any compensation for investment banking, merchant banking or brokerage services from the subject company mentioned in the report in the past 12 months.

CGS-CIMB India, and their respective associates have not managed or co-managed public offering of securities for the subject company mentioned in the report in the past 12 months.

Indonesia: This report is prepared for and distributed in Indonesia by PT CGS-CIMB Sekuritas Indonesia ("CGS-CIMB Indonesia"). The views and opinions in this report is prepared from data believed to be correct and reliable at the time of issue of this report and are subject to change. CGS-CIMB Indonesia has no obligation to update the opinion or the information in this report. This report is for private circulation only to clients of CGS-CIMB Indonesia. Neither this report nor any copy hereof may be distributed in Indonesia or to any Indonesian citizens wherever they are domiciled or to Indonesian residents except in compliance with applicable Indonesian capital market laws and regulations.

This report is not an offer of securities in Indonesia. The securities referred to in this report have not been registered with the Financial Services Authority (Otoritas Jasa Keuangan) pursuant to relevant capital market laws and regulations, and may not be offered or sold within the territory of the Republic of Indonesia or to Indonesian citizens through a public offering or in circumstances which constitute an offer within the meaning of the Indonesian capital market law and regulations.

Ireland: CGS-CIMB is not an investment firm authorised in the Republic of Ireland and no part of this document should be construed as CGS-CIMB acting as, or otherwise claiming or representing to be, an investment firm authorised in the Republic of Ireland.

Malaysia: This report is prepared for and distributed in Malaysia by CGS-CIMB Securities Sdn. Bhd. ("CGS-CIMB Malaysia") solely for the benefit of and for the exclusive use of our clients. Recipients of this report are to contact CGS-CIMB Malaysia, at 29th Floor Menara CIMB No. 1 Jalan Stesen Sentral 2, Kuala Lumpur Sentral 50470 Kuala Lumpur, Malaysia, in respect of any matters arising from or in connection with this report. CGS-CIMB Malaysia has no obligation to update, revise or reaffirm the opinion or the information in this report after the date of this report.

New Zealand: In New Zealand, this report is for distribution only to persons who are wholesale clients pursuant to section 5C of the Financial Advisers Act 2008.

Singapore: This report is prepared for and distributed in Singapore by CGS-CIMB Research Pte Ltd ("CGS-CIMBR"). CGS-CIMBR is a financial adviser licensed under the Financial Advisers Act, Cap 110 ("FAA") for advising on investment products, by issuing or promulgating research analyses or reports, whether in electronic, print or other form. Accordingly, CGS-CIMBR is subject to the applicable rules under the FAA unless it is able to avail itself to any prescribed exemptions.

Recipients of this report are to contact CGS-CIMB Research Pte Ltd, 50 Raffles Place, #16-02 Singapore Land Tower, Singapore in respect of any matters arising from, or in connection with this report. CGS-CIMBR has no obligation to update the opinion or the information in this report. This publication is strictly confidential and is for private circulation only. If you have not been sent this report by CGS-CIMBR directly, you may not rely, use or disclose to anyone else this report or its contents.

If the recipient of this report is not an accredited investor, expert investor or institutional investor, CGS-CIMBR accepts legal responsibility for the contents of the report without any disclaimer limiting or otherwise curtailing such legal responsibility. If the recipient is an accredited investor, expert investor or institutional investor, the recipient is deemed to acknowledge that CGS-CIMBR is exempt from certain requirements under the FAA and its attendant regulations, and as such, is exempt from complying with the following:

- (a) Section 25 of the FAA (obligation to disclose product information);
- (b) Section 27 of the FAA (duty not to make recommendation with respect to any investment product without having a reasonable basis where you may be reasonably expected to rely on the recommendation);
- (c) MAS Notice on Information to Clients and Product Information Disclosure [Notice No. FAA-N03];



Federal Bank | May 18, 2021



- (d) MAS Notice on Recommendation on Investment Products [Notice No. FAA-N16];
- (e) Section 36 of the FAA (obligation on disclosure of interest in specified products); and
- (f) any other laws, regulations, notices, directive, guidelines, circulars and practice notes which relates to the above, to the extent permitted by applicable laws, as may be amended from time to time, and any other laws, regulations, notices, directive, guidelines, circulars, and practice notes as we may notify you from time to time. In addition, the recipient who is an accredited investor, expert investor or institutional investor acknowledges that as CGS-CIMBR is exempt from Section 27 of the FAA, the recipient will also not be able to file a civil claim against CGS-CIMBR for any loss or damage arising from the recipient's reliance on any recommendation made by CGS-CIMBR which would otherwise be a right that is available to the recipient under Section 27 of the FAA.

CGS-CIMBR, its affiliates and related corporations, their directors, associates, connected parties and/or employees may own or have positions in specified products of the company(ies) covered in this report or any specified products related thereto and may from time to time add to or dispose of, or may be materially interested in, any such specified products. Further, CGS-CIMBR, its affiliates and its related corporations do and seek to do business with the company(ies) covered in this report and may from time to time act as market maker or have assumed an underwriting commitment in specified products of such company(ies), may sell them to or buy them from customers on a principal basis and may also perform or seek to perform significant investment banking, advisory, underwriting or placement services for or relating to such company(ies) as well as solicit such investment, advisory or other services from any entity mentioned in this report.

As of CGS-CIMBR does not have a proprietary position in the recommended specified products in this report.

CGS-CIMBR makes a market on the specified products.

CGS-CIMBR does not make a market on other specified products mentioned in the report.

South Korea: This report is prepared for and distributed in South Korea by CGS-CIMB Securities (Hong Kong) Limited, Korea Branch ("CGS-CIMB Korea") which is licensed as a cash equity broker, and regulated by the Financial Services Commission and Financial Supervisory Service of Korea. In South Korea, this report is for distribution only to professional investors under Article 9(5) of the Financial Investment Services and Capital Market Act of Korea ("FSCMA").

Spain: This document is a research report and it is addressed to institutional investors only. The research report is of a general nature and not personalised and does not constitute investment advice so, as the case may be, the recipient must seek proper advice before adopting any investment decision. This document does not constitute a public offering of securities.

CGS-CIMB is not registered with the Spanish Comision Nacional del Mercado de Valores to provide investment services.

Sweden: This report contains only marketing information and has not been approved by the Swedish Financial Supervisory Authority. The distribution of this report is not an offer to sell to any person in Sweden or a solicitation to any person in Sweden to buy any instruments described herein and may not be forwarded to the public in Sweden.

Switzerland: This report has not been prepared in accordance with the recognized self-regulatory minimal standards for research reports of banks issued by the Swiss Bankers' Association (Directives on the Independence of Financial Research).

Thailand: This report is prepared for and distributed in Thailand by CGS-CIMB Securities (Thailand) Co. Ltd. ("CGS-CIMB Thailand") based upon sources believed to be reliable (but their accuracy, completeness or correctness is not guaranteed). The statements or expressions of opinion herein were arrived at after due and careful consideration for use as information for investment. Such opinions are subject to change without notice and CGS-CIMB Thailand has no obligation to update its opinion or the information in this report.

CGS-CIMB Thailand may act or acts as Market Maker, and issuer and offerer of Derivative Warrants and Structured Note which may have the following securities as its underlying securities. Investors should carefully read and study the details of the derivative warrants in the prospectus before making investment decisions.

ACE, ADVANC, AEONTS, AMATA, AOT, AP, AWC, BAM, BANPU, BBL, BCH, BCP, BCPG, BDMS, BEC, BEM, BGRIM, BH, BJC, BPP, BTS, CBG, CENTEL, CHG, CK, CKP, COM7, CPALL, CPF, CPN, CRC, DELTA, DOHOME, DTAC, EA, EGCO, EPG, ESSO, GFPT, GLOBAL, GPSC, GULF, GUNKUL, HANA, HMPRO, INTUCH, IRPC, IVL, JAS, JAMART, JMT, KBANK, KCE, KKP, KTB, KTC, LH, MAJOR, MBK, MEGA, MINT, MTC, OR, ORI, OSP, PLANB, PRM, PTG, PTT, PTTEP, PTTGC, QH, RATCH, RBF, RS, SAWAD, SCB, SCC, SCGP, SPALI, SPRC, STA, STEC, SUPER, TASCO, TCAP, THANI, TISCO, TMB, TOA, TOP, TPIPP, TQM, TRUE, TTW, TU, TVO, VGI, WHA, WHAUP, AAV, ERW, MC, PSL, SIRI, TKN.

Corporate Governance Report:

The disclosure of the survey result of the Thai Institute of Directors Association ("IOD") regarding corporate governance is made pursuant to the policy of the Office of the Securities and Exchange Commission. The survey of the IOD is based on the information of a company listed on the Stock Exchange of Thailand and the Market for Alternative Investment disclosed to the public and able to be accessed by a general public investor. The result, therefore, is from the perspective of a third party. It is not an evaluation of operation and is not based on inside information.

The survey result is as of the date appearing in the Corporate Governance Report of Thai Listed Companies. As a result, the survey result may be changed after that date. CGS-CIMB Thailand does not confirm nor certify the accuracy of such survey result.

Score Range:	90 - 100	80 – 89	70 - 79	Below 70 or	No Survey Result
Description:	Excellent	Very Good	Good	N/A	N/A



Federal Bank | May 18, 2021



United Arab Emirates: The distributor of this report has not been approved or licensed by the UAE Central Bank or any other relevant licensing authorities or governmental agencies in the United Arab Emirates. This report is strictly private and confidential and has not been reviewed by, deposited or registered with UAE Central Bank or any other licensing authority or governmental agencies in the United Arab Emirates. This report is being issued outside the United Arab Emirates to a limited number of institutional investors and must not be provided to any person other than the original recipient and may not be reproduced or used for any other purpose. Further, the information contained in this report is not intended to lead to the sale of investments under any subscription agreement or the conclusion of any other contract of whatsoever nature within the territory of the United Arab Emirates.

United Kingdom and European Economic Area (EEA): In the United Kingdom and European Economic Area, this material is prepared for and being distributed by CGS-CIMB Securities (UK) Limited ("CGS-CIMB UK"). CGS-CIMB UK is authorized and regulated by the Financial Conduct Authority and its registered office is at 27 Knightsbridge, London, SW1X7YB. The material distributed by CGS-CIMB UK has been prepared in accordance with CGS-CIMB's policies for managing conflicts of interest arising as a result of publication and distribution of this material. This material is for distribution only to, and is solely directed at, selected persons on the basis that those persons: (a) are eligible counterparties and professional clients of CGS-CIMB UK; (b) have professional experience in matters relating to investments falling within Article 19(5) of the Financial Services and Markets Act 2000 (Financial Promotion) Order 2005 (as amended, the "Order"), (c) fall within Article 49(2)(a) to (d) ("high net worth companies, unincorporated associations etc") of the Order; (d) are outside the United Kingdom subject to relevant regulation in each jurisdiction, material(all such persons together being referred to as "relevant persons"). This material is directed only at relevant persons and must not be acted on or relied on by persons who are not relevant persons. Any investment or investment activity to which this material relates is available only to relevant persons and will be engaged in only with relevant persons.

This material is categorised as non-independent for the purposes of CGS-CIMB UK and therefore does not provide an impartial or objective assessment of the subject matter and does not constitute independent research. Consequently, this material has not been prepared in accordance with legal requirements designed to promote the independence of research and will not be subject to any prohibition on dealing ahead of the dissemination of research. Therefore, this material is considered a marketing communication.

United States: This report is prepared for and distributed in the United States of America by CGS-CIMB Securities (USA) Inc, a U.S. registered broker-dealer and an affiliate of CGS-CIMB Securities Sdn. Bhd., CGS-CIMB Research Pte Ltd, PT CGS-CIMB Sekuritas Indonesia, CGS-CIMB Securities (Thailand) Co. Ltd, CGS-CIMB Securities (Hong Kong) Limited and CGS-CIMB Securities (India) Private Limited, and is distributed solely to persons who qualify as "U.S. Institutional Investors" as defined in Rule 15a-6 under the Securities and Exchange Act of 1934. This communication is only for Institutional Investors whose ordinary business activities involve investing in shares, bonds, and associated securities and/or derivative securities and who have professional experience in such investments. Any person who is not a U.S. Institutional Investor or Major Institutional Investor must not rely on this communication. The delivery of this report to any person in the United States of America is not a recommendation to effect any transactions in the securities discussed herein, or an endorsement of any opinion expressed herein. CGS-CIMB Securities (USA) Inc, is a FINRA/SIPC member and takes responsibility for the content of this report. For further information or to place an order in any of the above-mentioned securities please contact a registered representative of CGS-CIMB Securities (USA) Inc.

CGS-CIMB Securities (USA) Inc. has managed or co-managed a public offering of securities in the past 12 months.

CGS-CIMB Securities (USA) Inc. has not managed or co-managed a public offering of any of the securities mentioned in the past 12 months.

CGS-CIMB Securities (USA) Inc. has received compensation for investment banking services in the past 12 months.

CGS-CIMB Securities (USA) Inc. has not received compensation for investment banking services from any of the company mentioned in the past 12 months.

CGS-CIMB Securities (USA) Inc. expects to receive or intend to seek compensation for investment banking services within the next 3 months.

CGS-CIMB Securities (USA) Inc. neither expects to receive nor intends to seek compensation for investment banking services from any of the company mentioned within the next 3 months.

As of the end of the month immediately preceding the date of publication of this report, CGS-CIMB Securities (USA) Inc. beneficially owns 1% or more of any class of common equity securities.

United States Third-Party Disclaimer: If this report is distributed in the United States of America by Raymond James & Associates, Inc ("RJA"), this report is third-party research prepared for and distributed in the United States of America by RJA pursuant to an arrangement between RJA and CGS-CIMB Securities International Pte. Ltd. ("CGS-CIMB"). CGS-CIMB is not an affiliate of RJA. This report is distributed solely to persons who qualify as "U.S. Institutional Investors" or as "Major U.S. Institutional Investors" as defined in Rule 15a-6 under the Securities and Exchange Act of 1934, as amended. This communication is only for U.S. Institutional Investors or Major U.S. Institutional Investor whose ordinary business activities involve investing in shares, bonds, and associated securities and/or derivative securities and who have professional experience in such investments. Any person who is not a U.S. Institutional Investor or Major U.S. Institutional Investor must not rely on this communication. The delivery of this report to any person in the U.S. is not a recommendation to effect any transactions in the securities discussed herein, or an endorsement of any opinion expressed herein. If you are receiving this report in the U.S from RJA, a FINRA/SIPC member, it takes responsibility for the content of this report. For further information or to place an order in any of the above-mentioned securities please contact a registered representative of CGS-CIMB Securities (USA) Inc. or RJA.

Other jurisdictions: In any other jurisdictions, except if otherwise restricted by laws or regulations, this report is only for distribution to professional, institutional, or sophisticated investors as defined in the laws and regulations of such jurisdictions.



Federal Bank | May 18, 2021



Corporate Governance Report of Thai Listed Companies (CGR). CG Rating by the Thai Institute of Directors Association (Thai IOD) in 2020, Anti-Corruption 2020

ADVANC - Excellent, Certified, AMATA - Excellent, Certified, ANAN - Excellent, n/a, AOT - Excellent, n/a, AP - Excellent, Certified, ASP - Excellent, n/a, AOT - Excellent, n/a, n/a, AU - Good, n/a, BAM - Very Good, Certified, BAY - Excellent, Certified, BBL - Very Good, Certified, BCH - Good, Certified, BCP - Excellent, Certified, BCPG - Excellent, Certified, BDMS - Excellent, n/a, BEAUTY - Good, n/a, BH - Good, n/a, BJC - Very Good, n/a, BLA - Excellent, Certified, BTS - Excellent, Certified, CBG - Very Good, n/a, CCET - n/a, n/a, CENTEL - Excellent, Certified, CHAYO - Very Good, n/a, CHG - Very Good, n/a, CK - Excellent, n/a, COM7 - Very Good, Certified, CPALL - Excellent, Certified, CPF - Excellent, Certified, CPN - Excellent, Certified, CPNREIT - n/a, n/a, CRC - Very Good, n/a, DELTA - Excellent, Certified, DDD - Very Good, n/a, DIF - n/a, n/a, DOHOME - Very Good, n/a, DREIT - n/a, n/a, DTAC - Excellent, Certified, ECL - Excellent, Certified, EGCO - Excellent, Certified, EPG - Excellent, Certified, ERW - Very Good, Certified, GFPT - Excellent, Certified, GGC - Excellent, Certified, GLOBAL - Very Good, n/a, HANA - Excellent, Certified, HMPRO - Excellent, Certified, HUMAN - Good, n/a, ICHI - Excellent, Certified, III - Excellent, n/a, INTUCH - Excellent, Certified, IRPC - Excellent, Certified, ITD - Very Good, n/a, IVL - Excellent, Certified, JASIF - n/a, n/a, JKN - Excellent, Declared, JMT - Very Good, Declared, KBANK - Excellent, Certified, KCE - Excellent, Certified, KEX - n/a, n/a, KKP - Excellent, Certified, KSL - Excellent, Certified, KTB - Excellent, Certified, KTC - Excellent, Certified, LH - Excellent, n/a, LPN - Excellent, Certified, M - Very Good, Certified, MAKRO - Excellent, Certified, MC - Excellent, Certified, MEGA - Very Good, n/a, MINT -Excellent, Certified, MTC - Excellent, Certified, NETBAY - Very Good, n/a, NRF - n/a, n/a, OR - n/a, n/a, ORI - Excellent, Certified, OSP - Very Good, n/a, PLANB - Excellent, Certified, PRINC - Very Good, Certified, PR9 - Excellent, n/a, PSH - Excellent, Certified, PTT - Excellent, Certified, PTTEP - Excellent, Certified, PTTGC - Excellent, Certified, QH - Excellent, Certified, RBF - Good, n/a, RS - Excellent, n/a, RSP - Good, n/a, S -Excellent, n/a, SAK - n/a, n/a, SAPPE - Very Good, Certified, SAWAD - Very Good, n/a, SCB - Excellent, Certified, SCC - Excellent, Certified, SCGP - n/a, n/a, SHR - Very Good, n/a, SIRI - Excellent, Certified, SPA - Very Good, n/a, SPALI - Excellent, Declared, SPRC - Excellent, Certified, SSP -Good, Declared, STEC - n/a, n/a, SVI - Excellent, Certified, SYNEX - Very Good, n/a, TCAP - Excellent, Certified, THANI - Excellent, Certified, TISCO - Excellent, Certified, TKN - Very Good, n/a, TMB - Excellent, Certified, TOP - Excellent, Certified, TRUE - Excellent, Certified, TU - Excellent, Certified, TVO - Excellent, Certified, VGI - Excellent, Certified, WHA - Excellent, Certified, WHART - n/a, n/a, WICE - Excellent, Certified, WORK -Good, n/a.

- CG Score 2020 from Thai Institute of Directors Association (IOD)

⁻ Companies participating in Thailand's Private Sector Collective Áction Coalition Against Corruption programme (Thai CAC) under Thai Institute of Directors (as of January 30, 2021) are categorised into: companies that have declared their intention to join CAC, and companies certified by CAC.

Recommendation F	ramework
Stock Ratings	Definition:
Add	The stock's total return is expected to exceed 10% over the next 12 months.
Hold	The stock's total return is expected to be between 0% and positive 10% over the next 12 months.
Reduce	The stock's total return is expected to fall below 0% or more over the next 12 months.
	turn of a stock is defined as the sum of the: (i) percentage difference between the target price and the current price and (ii) the forward net stock. Stock price targets have an investment horizon of 12 months.
Sector Ratings	Definition:
Overweight	An Overweight rating means stocks in the sector have, on a market cap-weighted basis, a positive absolute recommendation.
Neutral	A Neutral rating means stocks in the sector have, on a market cap-weighted basis, a neutral absolute recommendation.
Underweight	An Underweight rating means stocks in the sector have, on a market cap-weighted basis, a negative absolute recommendation.
Country Ratings	Definition:
Overweight	An Overweight rating means investors should be positioned with an above-market weight in this country relative to benchmark.
and the second s	A Neutral rating means investors should be positioned with a neutral weight in this country relative to benchmark.
Neutral	