

Pharmaceuticals | India | May 05, 2021

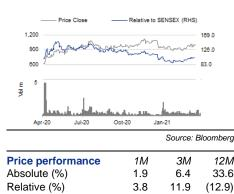
### India

HOLD (no change)

Consensus ratings*: Buy 12	Hold 5 Sell 3
Current price:	Rs1,006
Target price:	Rs1,067
Previous target:	Rs1,106
Up/downside:	6.1%
EIP Research / Consensus:	-6.8%
Reuters:	ALEM.NS
Bloomberg:	ALPM IN
Market cap:	US\$2,678m
	Rs1,97,762m
Average daily turnover:	US\$5.0m
	Rs369.1m
Current shares o/s:	197.0m
Free float: *Source: Bloomberg	30.5%

#### Key changes in this note

- Cut FY22F/23F revenue by 7.6%/7.7%
- > Cut FY22F/23F EBITDA by 4.5%/6.5%
- Cut FY22F/23F EPS by 0.3%/3.5%



Major shareholders	% held
Promoters	69.5
Life Insurance Corporation of India	3.0
HDFC Life Insurance Co. Ltd	2.3

# **Alembic Pharmaceuticals Ltd**

## Earnings to remain under pressure

- 4QFY21 earnings were in line with our estimates; India business grew by 5% yoy while US business revenue fell by 18% yoy.
- Management expects the US business to generate base revenues of US\$55m-60m per quarter in FY22F.
- We reiterate our Hold rating with a lower TP of Rs1,067 at 18x FY23F P/E.

#### 4QFY21 earnings in line

Revenue grew by 6.1% yoy in 4Q to Rs12.8bn (our estimate: Rs12.5bn). EBITDA grew by 4% yoy to Rs3.4bn (our estimate: Rs3.4bn), EBITDA margins contracted by 45bp yoy/110bp qoq, mainly driven by a 270bp yoy/230bp qoq contraction in gross margins offset by lower operating costs. R&D in 4Q at 15% of sales picked up sequentially. PAT of Rs2.5bn (+6.5% yoy) was in line with our estimates.

#### Specialty segment on track, while acute segment muted in India

India revenues grew by a mere 5% yoy in 4QFY21, due to 25% degrowth in the acute segment, which was mainly impacted by the cough & cold therapy segment. However, the specialty segment grew by 21% yoy driven by the cardio, diabeto, gynaec and gastro segments. We expect 12% domestic business revenue CAGR in FY21-23F led by an increase in medical representative (MR) productivity, with the portfolio mix shifting towards the chronic segment and ramp-up of new launches in the specialty segment.

#### Price erosion in sartan portfolio impacted US revenues

US business revenue fell by 17.7% yoy and 7.2% gog in 4QFY21, impacted by price erosion and loss of market share due to incremental competition in sartan products which had low competition opportunities in the last eight guarters. The company launched three products in 4Q and 16 in FY21, taking its total commercialised products to 86 through the front end and six through partner labels. Management guided for 15 launches in FY22. We expect a mere 5% US revenue CAGR over FY21-23F mainly impacted by the price erosion across sartan products offset by new product launches to some extent.

#### Downgrade EPS; reiterate Hold with lower TP of Rs1,067

We downgrade our revenue estimates by 8% each in FY22F/FY23F assuming lower-thanexpected US sales assumption. However, we have reduced our operating cost and depreciation assumptions in FY22F/FY23F as we believe full operating cost related to new facilities might see some delay in getting expended. Thus, we reduce our EPS estimates by 0.3%/3.5% in FY22F/FY23F. We believe net earnings will remain under pressure on the back of lower US business and lower operating performance over FY21-FY23F. We reiterate our Hold rating with lower TP of Rs1,067 (from Rs1,106) at 18x FY23F P/E. Upside risks: Higher-than-expected price rises in the US generics portfolio. Downside risks: Price erosion in the US market, regulatory issues related to its facilities and adverse pricing regulations by NPPA in India, and supply disruptions due to the COVID-19 pandemic.

Financial Summary	Mar-19A	Mar-20A	Mar-21A	Mar-22F	Mar-23F
Revenue (Rsm)	39,347	46,058	53,931	57,323	65,255
Operating EBITDA (Rsm)	8,736	12,230	15,576	13,967	16,653
Net Profit (Rsm)	5,844	8,288	11,781	9,805	11,651
Core EPS (Rs)	31.0	45.8	61.2	49.9	59.3
Core EPS Growth	41.6%	47.8%	33.5%	(18.5%)	18.8%
FD Core P/E (x)	32.45	22.88	16.44	20.17	16.97
DPS (Rs)	5.5	10.0	14.0	10.0	13.0
Dividend Yield	0.55%	0.99%	1.39%	0.99%	1.29%
EV/EBITDA (x)	23.46	17.53	12.72	14.08	11.58
P/FCFE (x)	87.32	108.68	(27.41)	64.55	39.27
Net Gearing	26.6%	52.2%	1.9%	(0.8%)	(6.3%)
P/BV (x)	6.98	5.89	3.86	3.34	2.90
ROE	23.7%	29.1%	28.2%	17.8%	18.3%
% Change In Core EPS Estimates				(0.28%)	(3.47%)
EIP Research/Consensus EPS (x)				0.99	1.07

#### SOURCES: EIP RESEARCH ESTIMATES, COMPANY REPORTS. PRICED AS AT 04 MAY 2021

Rashmi SANCHETI T (91) 22 4161 1549

E rashmi.sancheti@incredcapital.com Suraj UNADKAT T (91) 22 4161 1552 E suraj.unadkat@incredcapital.com

Analyst(s)



## Earnings to remain under pressure

## Key takeaways from the results conference call

#### On the India business >

- Management highlighted that it is seeing good ramp up in the specialty segment and expects it to grow faster than other segments.
- Anti-infectives grew by 5% compared to -10% in the market. Cough & Cold and the pediatric portfolio degrew during the quarter.
- Management expects growth to pick up in the acute portfolio going ahead.
- The company does not have a COVID-19 product portfolio. Azithromycin, used in early FY21, started to pick up in the last two weeks due to the surge in COVID-19 cases.

#### On the US generics business >

- Management highlighted that the US generics business was affected mainly by price erosion in the sartan portfolio due to incremental competition. Going forward, management expects quarterly sales of US\$55m-60m as the new base, from US\$70m earlier.
- Management expects de-growth or a muted performance in US generics in the next two to three quarters in FY22.
- The company received 13 ANDA approvals in FY21, of which it received four in 4QFY21. Going ahead, the ANDA filing rate is expected to remain at 25-30.
- The company launched 16 new products in FY21, of which three were launched in 4QFY21. Management guided for 15 launches in FY22, predominantly in oral solids, derma and ophthalmic therapies.
- Management stated that the US business had been more competitive than anticipated, especially in therapies such as derma.
- Management remains bullish on the US market in the medium to long term.
- Rhizen Pharma received USFDA approval for a novel drug Ukoniq (Umbralisib) and is expecting approval for additional indication.

#### On ex-US business >

- Growth in this business was mainly driven by volume growth on a low base. The company operates through partners in these regions.
- Management guided for 10-15% growth ex US business in FY22.

#### On API business >

- Management highlighted that 1HFY21 saw a lot of opportunities in API due to China supply disruptions, which have now tapered as Chinese suppliers are back in the market.
- High growth in 4Q was due to a large contract manufacturing deal executed for a product.
- 95% of the total API revenue came from exports. 35% of Alembic's total capacity was used for captive consumption and 65% for external sales.

#### On manufacturing facilities >

- The F3 facility at Karkhadi (General Injectables) was audited by the USFDA in Feb 2021 and there were five observations, most of them procedural in nature.
- Management highlighted that the company would file products in oncology injectables in the next six months, but the timeline of the USFDA inspection was uncertain.



#### On capex >

- Management guided for capex of around Rs6bn-6.5bn for FY22 which would be incurred towards maintenance and expansion of existing facilities.
- Capex in 4QFY21 was Rs1.78bn and in FY21 Rs6.87bn.

#### Other takeaways >

- So far, the company has incurred capex of Rs2.5bn and R&D spend of Rs3bn under its Aleor JV.
- Management stated that the current levels of gross margins at 75-76% should be sustainable.
- Out of Rs19bn reflected as Capital Work-in-Progress (CWIP) in the balance sheet, Rs18bn pertains to manufacturing facilities F2, F3 and F4 which cater to the US market. Cumulatively, Rs7.7bn of this Rs19bn relates to preoperative expenses that have not been expensed out. Total preoperative expenses stood at Rs2.5bn in FY21.
- The company maintained its EPS guidance of Rs50/share in FY22.
- Management stated that receivable days in FY21 declined to 50 and net debt to equity ratio is 0.04.

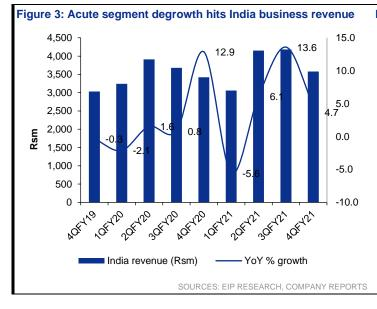
Figure 1: Quarterly consolidated summary								
Rsm	4QFY20	4QFY21	% yoy	3QFY21	% qoq	FY20	FY21	% yoy
Sales (Rsm)	12,068	12,804	6.1	13,143	(2.6)	46,058	53,931	17.1
Gross Profit (Rsm)	9,429	9,658	2.4	10,214	(5.4)	35,664	41,358	16.0
Gross Margin (%)	78.1	75.4	-271bp	77.7	-228bp	77.4	76.7	-75bp
R&D exp (Rsm)	1,850	1,949	5.3	1,480	31.7	6,447	6,700	3.9
EBITDA (Rsm)	3,275	3,417	4.3	3,651	(6.4)	12,230	15,576	27.4
EBITDA margin (%)	27.1	26.7	-45bp	27.8	-109bp	26.6	28.9	233bp
Finance expenses (Rsm)	78	26	(67.0)	23	10.8	272	160	(41.0)
Depreciation (Rsm)	441	512	16.0	470	9.0	1,573	1,835	16.6
Other income (Rsm)	9	40	343.8	25	56.1	49	100	102.8
PBT before extraordinary items	2,765	2,919	5.6	3,183	(8.3)	10,435	13,681	31.1
Extraordinary income	354	-	NM	-	-	354	-	NM
Extraordinary expenses	463	-	NM	-	-	791	-	NM
PBT (Rsm)	2,657	2,919	9.9	3,183	(8.3)	9,998	13,681	36.8
Tax (Rsm)	621	545	(12.4)	591	(7.9)	1,992	2,533	27.2
Effective tax rate (%)	23.4	18.7	NM	18.6	NM	19.9	18.5	NM
Reported PAT (Rsm)	2,246	2,507	11.6	2,926	(14.3)	8,288	11,781	42.1
Adjusted PAT (Rsm)	2,355	2,507	6.5	2,926	(14.3)	8,725	11,781	35.0
				SOURCE	S: EIP RES	EARCH, C	ompany f	REPORTS

Figure 2: Alembic Pharma's quarterly sales breakdown								
Rsm	4QFY20	4QFY21	% yoy	3QFY21	% qoq	FY20	FY21	% yoy
Formulations	10,520	10,660	1.3	11,010	(3.2)	38,980	44,380	13.9
Domestic	3,420	3,580	4.7	4,180	(14.4)	14,250	14,970	5.1
% of sales	28.3	28.0		31.8		30.9	27.8	
International Generics	7,100	7,080	(0.3)	6,830	3.7	24,730	29,410	18.9
% of sales	58.8	55.3		51.9		53.7	54.5	
API	1,550	2,140	38.1	2,140	-	7,080	9,550	34.9
% of sales	12.8	16.7		16.3		15.4	17.7	
TOTAL	12,070	12,800	6.0	13,150	(2.7)	46,060	53,930	17.1
				SOURCE	S: EIP RES	SEARCH, C	OMPANY F	REPORTS



## InCred

Pharmaceuticals | India Alembic Pharmaceuticals Ltd | May 05, 2021



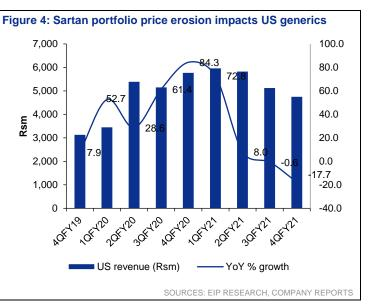


Figure 5: Revision in earnings estimates								
Destinutes (Dess)	Old estim	ates	New estin	nates	Change	Change (%)		
Particulars (Rsm)	FY22F	FY23F	FY22F	FY23F	FY22F	FY23F		
Revenue	62,067	70,666	57,323	65,255	(7.6)	(7.7)		
EBITDA	14,625	17,808	13,967	16,653	(4.5)	(6.5)		
EBITDA Margin (%)	23.6	25.2	24.4	25.5	80bp	32bp		
PAT	9,832	12,070	9,805	11,651	(0.3)	(3.5)		
EPS (Rs)	50.0	61.4	49.9	59.3	(0.3)	(3.5)		
		SOURCES: I	EIP RESEARCI	H ESTIMATES	, COMPANY	REPORTS		

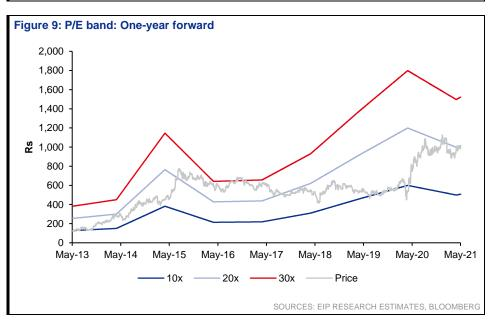
		4QFY21			4QFY20			
Therapy	Therapy growth %	Market share %	Alembic growth %	Therapy growth %	Market share %	Alembic growth %		
Cardiology	10.0	1.9	13.0	15.0	1.9	12.0		
Gynaecology	15.0	2.8	33.0	6.0	2.4	-6.0		
Gastrology	18.0	1.4	23.0	7.0	1.3	-3.0		
Anti-Diabetic	7.0	1	16.0	13.0	1	9.0		
Orthopaedic	9.0	0.8	15.0	7.0	0.7	19.0		
Nephro/Uro	11.0	1.9	7.0	8.0	1.9	10.0		
Ophthalmology	17.0	1.5	36.0	7.0	1.3	-9.0		
Dermatological	13.0	0.2	15.0	7.0	0.2	-14.0		
Anti-Infective	-6.0	2.1	-22.0	10.0	2.4	19.0		
Cold & Cough	-30.0	4.4	-36.0	23.0	4.7	22.0		
Overall	9.0	1.4	1.0	10.0	1.5	7.0		

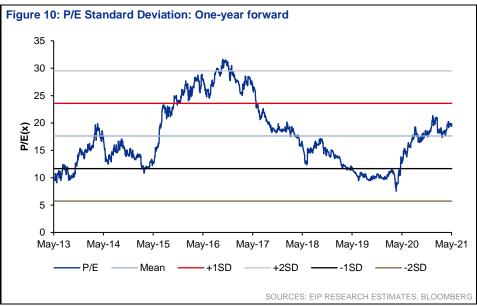
Location	Dosage form	Audit/ Filing status
International Generics		
F1-Panelav	General Oral Solids	Mar 2020*
F2-Panelav	Oncology Oral Solids	Jun 2019*
	Oncology Injectables	Feb 2021#
F3-Karkhadi	General Injectables	Feb 2021*
F3-Karkhau	Ophthalmic	red 2021
F4- Jarod	General Oral Solids	Jun 2020#
Aleor (JV) – Karkhadi	Various derma forms	Jan 2020*
API		
API I&II – Panelav		Dec 2018*
API III – Karkhadi		Jan 2020*
		SOURCES: EIP RESEARCH, COMPANY REPOR
		* LAST USFDA INSPECTIO
		# FILI



44,390	FY22F	FY23F
44,390	46,341	52,625
82.3	80.8	80.6
13.9	4.4	13.6
14,970	16,847	18,869
27.8	29.4	28.9
5.1	12.5	12.0
29,420	29,494	33,757
54.5	51.5	51.7
19.0	0.2	14.5
21,630	20,535	23,454
40.1	35.8	35.9
9.5	(5.1)	14.2
7,790	8,959	10,302
14.4	15.6	15.8
56.7	15.0	15.0
9,550	10,983	12,630
17.7	19.2	19.4
34.9	15.0	15.0
53,940	57,323	65,255
17.1	6.3	13.8
50 .1	.1 17.1	

**InCred** 







#### **BY THE NUMBERS**



### Profit & Loss

(Rs mn)	Mar-19A	Mar-20A	Mar-21A	Mar-22F	Mar-23F
Total Net Revenues	39,347	46,058	53,931	57,323	65,255
Gross Profit	29,420	35,664	41,358	42,992	49,594
Operating EBITDA	8,736	12,230	15,576	13,967	16,653
Depreciation And Amortisation	(1,152)	(1,573)	(1,835)	(2,413)	(2,888)
Operating EBIT	7,584	10,657	13,741	11,554	13,765
Financial Income/(Expense)	(184)	(272)	(160)	(80)	(50)
Pretax Income/(Loss) from Assoc.					
Non-Operating Income/(Expense)	94	49	100	105	116
Profit Before Tax (pre-El)	7,493	10,435	13,681	11,579	13,830
Exceptional Items		(436)			
Pre-tax Profit	7,493	9,999	13,681	11,579	13,830
Taxation	(1,568)	(1,992)	(2,533)	(2,084)	(2,489)
Exceptional Income - post-tax					
Profit After Tax	5,926	8,007	11,148	9,495	11,341
Minority Interests	(82)	282	634	310	310
Preferred Dividends					
FX Gain/(Loss) - post tax					
Other Adjustments - post-tax					
Net Profit	5,844	8,288	11,781	9,805	11,651
Recurring Net Profit	5,844	8,638	11,781	9,805	11,651
Fully Diluted Recurring Net Profit	5,844	8,638	11,781	9,805	11,651

Cash Flow					
(Rs mn)	Mar-19A	Mar-20A	Mar-21A	Mar-22F	Mar-23F
EBITDA	8,736	12,230	15,576	13,967	16,653
Cash Flow from Invt. & Assoc.					
Change In Working Capital	(726)	(5,526)	87	774	(1,569)
(Incr)/Decr in Total Provisions					
Other Non-Cash (Income)/Expense					
Other Operating Cashflow	(1,740)	(2,471)	(2,629)	(2,084)	(2,489)
Net Interest (Paid)/Received	(184)	(272)	(160)	(80)	(50)
Tax Paid					
Cashflow From Operations	6,086	3,962	12,874	12,576	12,544
Сарех	(8,214)	(8,457)	(7,564)	(6,619)	(6,625)
Disposals Of FAs/subsidiaries					
Acq. Of Subsidiaries/investments					
Other Investing Cashflow	94	49	100	105	116
Cash Flow From Investing	(8,120)	(8,407)	(7,464)	(6,513)	(6,509)
Debt Raised/(repaid)	4,207	6,191	(12,476)	(3,000)	(1,000)
Proceeds From Issue Of Shares			16		
Shares Repurchased					
Dividends Paid	(1,248)	(1,885)	(2,751)	(1,965)	(2,555)
Preferred Dividends					
Other Financing Cashflow	233	(1,109)	10,052	295	295
Cash Flow From Financing	3,192	3,197	(5,159)	(4,670)	(3,260)
Total Cash Generated	1,157	(1,249)	250	1,393	2,775
Free Cashflow To Equity	2,172	1,745	(7,066)	3,063	5,035
Free Cashflow To Firm	(1,850)	(4,174)	5,570	6,143	6,085

SOURCES: EIP RESEARCH, COMPANY REPORTS

**InCred** 



#### BY THE NUMBERS...cont'd

Balance Sheet					
(Rs mn)	Mar-19A	Mar-20A	Mar-21A	Mar-22F	Mar-23F
Total Cash And Equivalents	2,056	808	1,058	2,451	5,226
Total Debtors	4,889	8,648	3,486	7,852	8,939
Inventories	9,673	11,875	14,862	14,134	16,090
Total Other Current Assets	2,960	3,297	6,374	6,756	7,176
Total Current Assets	19,577	24,627	25,779	31,194	37,432
Fixed Assets	24,398	30,990	36,480	40,568	44,179
Total Investments	488	176	493	508	523
Intangible Assets	2,699	2,990	3,229	3,348	3,473
Total Other Non-Current Assets	616	1,107	1,108	1,164	1,222
Total Non-current Assets	28,200	35,263	41,311	45,587	49,397
Short-term Debt	4,291	8,605			
Current Portion of Long-Term Debt					
Total Creditors	7,023	6,259	6,688	8,077	9,055
Other Current Liabilities	3,582	2,652	6,121	6,494	7,318
Total Current Liabilities	14,896	17,516	12,808	14,572	16,373
Total Long-term Debt	4,993	8,870	1,999	1,999	999
Hybrid Debt - Debt Component	· · · · · · · · · · · · · · · · · · ·				
Total Other Non-Current Liabilities		733	715	760	866
Total Non-current Liabilities	4,993	9,603	2,714	2,759	1,865
Total Provisions	708	867	897	940	985
Total Liabilities	20,597	27,986	16,420	18,271	19,223
Shareholders Equity	27,188	32,194	51,276	59,116	68,212
Minority Interests	(8)	(290)	(606)	(606)	(606)
Total Equity	27,180	31,905	50,670	58,510	67,606
Key Ratios					
	Mar-19A	Mar-20A	Mar-21A	Mar-22F	Mar-23F
Revenue Growth	25.7%	17.1%	17.1%	6.3%	13.8%
Operating EBITDA Growth	35.8%	40.0%	27.4%	(10.3%)	19.2%
Operating EBITDA Margin	22.2%	26.6%	28.9%	24.4%	25.5%
Net Cash Per Share (Rs)	(38.35)	(88.42)	(4.79)	2.30	21.51
BVPS (Rs)	144.23	170.79	260.91	300.80	347.09
Gross Interest Cover	41.19	39.24	85.77	144.49	275.54
Effective Tax Rate	20.9%	19.9%	18.5%	18.0%	18.0%
Net Dividend Payout Ratio	14.0%	17.6%	19.2%	16.5%	18.1%
Accounts Receivables Days	47.09	53.64	41.06	36.10	46.96
Inventory Days	312.75	378.35	388.08	369.26	352.21
Accounts Payables Days	268.71	233.22	187.92	188.03	199.64
ROIC (%)	21.9%	21.3%	26.1%	19.5%	21.3%
ROCE (%)	22.9%	24.7%	26.9%	20.4%	21.3%
Return On Average Assets	17.6%	19.9%	21.8%	16.2%	17.0%
Key Drivers					
-	Mar-19A	Mar-20A	Mar-21A	Mar-22F	Mar-23F
Unit sales grth (%, main prod./serv.)	25.7%	17.1%	17.1%	6.3%	13.8%
R&D Cost/sales (%)	12.8%	14.0%	12.4%	12.0%	11.0%

SOURCES: EIP RESEARCH, COMPANY REPORTS

**InCred** 



#### DISCLAIMER

This report (including the views and opinions expressed therein, and the information comprised therein) has been prepared for and is distributed by CGS-CIMB, by InCred Research Services Private Limited pursuant to an arrangement between EIP and CGS-CIMB. EIP is not an affiliate of CGS-CIMB. EIP is held 100% by Siri Shubhan Investment Advisory and Management Private Ltd. As on the date of this report, EIP does not have any group companies or associates. EIP is registered with SEBI as a Research Analyst vide Registration No. INH000007793. Pursuant to a trademark agreement, EIP has adopted "INCRED" as its trademark for use in this report.

The term "EIP" shall, unless the context otherwise requires, mean EIP and its affiliates, subsidiaries and related companies. The term "CGS-CIMB" shall denote, where appropriate, the relevant entity distributing or disseminating the report in the particular jurisdiction referenced below, or, in every other case except as otherwise stated herein, CGS-CIMB Securities International Pte. Ltd. and its affiliates, subsidiaries and related corporations This report is not directed to, or intended for distribution to or use by, any person or entity who is a citizen or resident of or located in any locality, state, country or other jurisdiction where such distribution, publication, availability or use would be contrary to law or regulation and remains subject to the "Restrictions on Distribution" set out below. If your status has changed or the distribution restrictions set out below impact your ability to receive this report please contact your usual CGS-CIMB representative.

By accepting this report, the recipient hereof represents and warrants that he is entitled to receive such report in accordance with the restrictions set forth below and agrees to be bound by the limitations contained herein (including the "Restrictions on Distributions" set out below). Any failure to comply with these limitations may constitute a violation of law and limit our ability to provide reports to you.

This report is being supplied to you strictly on the basis that it will remain confidential. No part of this report may be (i) copied, photocopied, duplicated, stored or reproduced in any form by any means; or (ii) redistributed or passed on, directly or indirectly, to any other person in whole or in part, for any purpose without the prior written consent of EIP or CGS-CIMB.

The information contained in this report is prepared from data believed to be correct and reliable at the time of issue of this report.

Under the terms of the agreement between EIP and CGS-CIMB, EIP is not required to issue regular reports on the subject matter of this report at any frequency and it may cease to do so or change the periodicity of reports at any time. Neither EIP nor CGS-CIMB is under any obligation to update this report in the event of a material change to the information contained in this report. Neither EIP nor CGS-CIMB has any and will accept any, obligation to (i) check or ensure that the contents of this report remain current, reliable or relevant; (ii) ensure that the content of this report constitutes all the information, and accordingly, EIP and its affiliates/group companies and/or CGS-CIMB, its affiliates and related persons including China Galaxy International Financial Holdings Limited ("CGIFHL") and CIMB Group Sdn. Bhd. ("CIMBG") and their respective related corporations (and their respective directors, associates, connected persons and/or employees) shall not be liable in any manner whatsoever for any consequences (including but not limited to any direct, indirect or consequential losses, loss of profits and damages) of any reliance thereon or usage thereof. In particular, CGS-CIMB disclaims all responsibility and liability for the views and opinions set out in this report.

Unless otherwise specified, this report is based upon reasonable sources. Such sources will, unless otherwise specified, for market data, be market data and prices available from the main stock exchange or market where the relevant security is listed, or, where appropriate, any other market. Information on the accounts and business of company(ies) will generally be based on published statements of the company(ies), information disseminated by regulatory information services, other publicly available information and information resulting from our research. Whilst every effort is made to ensure that statements of facts made in this report are accurate, all estimates, projections, forecasts, expressions of opinion and other subjective judgments contained in this report are based on assumptions considered to be reasonable as of the date of the document in which they are contained and must not be construed as a representation that the matters referred to therein will occur. Past performance is not a reliable indicator of future performance. The value of investments may go down as well as up and those investing may, depending on the investments in question, lose more than the initial investment. No report shall constitute an offer or an invitation by or on behalf of EIP and its affiliates/group companies, to any person to buy or sell any investments.

By EIP producing this report for CGS-CIMB, EIP has confirmed to CGS-CIMB that the opinions expressed are based on information it believes to be accurate and complete and obtained through reliable public or other non-confidential sources at the time made. (Information barriers and other arrangements may be established where necessary to prevent conflicts of interests arising. However, the analyst(s) may receive compensation that is based on his/their coverage of company(ies) in the performance of his/their duties or the performance of his/their recommendations. In reviewing this report, an investor should be aware that any or all of the foregoing, among other things, may give rise to real or potential conflicts of interest. Additional information is, subject to the duties of confidentiality, available on request.

The report is not a "prospectus" as defined under Indian Law, including the Companies Act, 2013, and is not, and shall not be, approved by, or filed or registered with, any Indian regulator, including any Registrar of Companies in India, SEBI, any Indian stock exchange, or the Reserve Bank of India. No offer, or invitation to offer, or solicitation of subscription with respect to any such securities listed or proposed to be listed in India is being made, or intended to be made, to the public, or to any member or section of the public in India, through or pursuant to this report

The research analysts, strategists or economists principally responsible for the preparation of this research report are segregated from the other activities of EIP. Information barriers and other arrangements have been established, as required, to prevent any conflicts of interests.

EIP may have issued other reports (based on technical analysis, event specific, short term views etc.) that are inconsistent with and reach different conclusion from the information presented in this report.

Holding of Analysts/Relatives of Analysts, EIP and Associates of EIP in the covered securities, as on the date of publishing of this report



InCrec

	Analyst/ Relative	Entity/ Associates
any financial interests in the company covered in this report (subject company) and nature of such financial interest	NO	NO
actual/beneficial ownership of 1% or more in securities of the subject company at the end of the month immediately preceding the date of publication of the research report or date of the public appearance;	NO	NO
any other material conflict of interest at the time of publication of the research report or at the time of public appearance	NO	NO
received any compensation from the subject company in the past twelve months for investment banking or merchant banking or brokerage services or investment advisory or depository or distribution from the subject company in the last twelve months for products/services other than investment banking or merchant banking or broker- age services or investment advisory or depository or distribution from the subject company in the last twelve months	NO	NO
managed or co-managed public offering of securities for the subject company in the last twelve months	NO	NO
received any compensation or other benefits from the subject company or third party in connection with the research report	NO	NO
served as an officer, director or employee of the subject company	NO	NO
been engaged in market making activity for the subject company	NO	NO

#### Analyst declaration

- The analyst responsible for the production of this report hereby certifies that the views expressed herein accurately and exclusively reflect his
  or her personal views and opinions about any and all of the issuers or securities analysed in this report and were prepared independently and
  autonomously in an unbiased manner.
- No part of the compensation of the analyst(s) was, is, or will be directly or indirectly related to the inclusion of specific recommendations(s) or view(s) in this report or based any specific investment banking transaction.
- The analyst(s) has(have) not had any serious disciplinary action taken against him/her(them).
- The analyst, strategist, or economist does not have any material conflict of interest at the time of publication of this report.
- The analyst(s) has(have) received compensation based upon various factors, including quality, accuracy and value of research, overall firm performance, client feedback and competitive factors.

#### **CGS-CIMB DISCLOSURES**

Country	CGS-CIMB Entity	Regulated by
Hong Kong	CGS-CIMB Securities (Hong Kong) Limited	Securities and Futures Commission Hong Kong
India	CGS-CIMB Securities (India) Private Limited	Securities and Exchange Board of India (SEBI)
Indonesia	PT CGS-CIMB Sekuritas Indonesia	Financial Services Authority of Indonesia
Malaysia	CGS-CIMB Securities Sdn. Bhd.	Securities Commission Malaysia
Singapore	CGS-CIMB Research Pte. Ltd.	Monetary Authority of Singapore
South Korea	CGS-CIMB Securities (Hong Kong) Limited, Korea Branch	Financial Services Commission and Financial Supervisory Service
Thailand	CGS-CIMB Securities (Thailand) Co. Ltd.	Securities and Exchange Commission Thailand

#### Other Significant Financial Interests:

As of 30th April 2021 CGS-CIMB does not:

- (i) have a proprietary position in the securities (which may include but not be limited to shares, warrants, call warrants and/or any other derivatives) in the company(ies) covered in this report except for the following:
  - (a) Nil
- (ii) act as market maker or have assumed an underwriting commitment in securities of the company(ies) covered in this report except for the following:
   (a) Nil
- (iii) perform or seek to perform significant investment banking, advisory, underwriting or placement services for or relating to the company(ies) covered in this report and/or solicit such investment, advisory or other services from the company(ies) covered in this report except for the following:

(a) Nil



CGS-CIMB, its affiliates, related corporations (including CGIFHL, CIMBG and their respective related corporations) and/or their respective directors, associates, connected parties and/or employees and/or EIP and/or its affiliates and/or its Directors/employees may own or have positions in securities of the company(ies) covered in this report or any securities related thereto and may from time to time add to or dispose of, or may be materially interested in, any such securities.

CGS-CIMB, its affiliates and related corporations (including CGIFHL, CIMBG and their respective related corporations) and/or EIP and/or its affiliates and/or its Directors/employees may do and seek to do business with the company(ies) covered in this research report and may from time to time (a) buy/sell the securities covered in this report, from time to time and/or (b) act as market maker or have assumed an underwriting commitment in securities of such company(ies), and/or (c) may sell them to or buy them from customers on a principal basis and/or (d) may also perform or seek to perform significant investment banking, advisory, underwriting or placement services for or relating to such company(ies) and/or (e) solicit such investment, advisory or other services from any entity mentioned in this report and/or (f) act as a lender/borrower to such company and may earn brokerage or other compensation. However, Analysts are forbidden to acquire, on their own account or hold securities (physical or uncertificated, including derivatives) of companies in respect of which they are compiling and producing financial recommendations or in the result of which they play a key part

This report does not purport to contain all the information that a prospective investor may require. Neither CGS-CIMB nor any of its affiliates (including CGIFHL, CIMBG and their related corporations) make any guarantee, representation or warranty, express or implied, as to the adequacy, accuracy, completeness, reliability or fairness of any such information and opinion contained in this report. Neither CGS-CIMB nor any of its affiliates nor their related persons (including CGIFHL, CIMBG and their related corporations) shall be liable in any manner whatsoever for any consequences (including but not limited to any direct, indirect or consequential losses, loss of profits and damages) of any reliance thereon or usage thereof.

This report is general in nature and has been prepared for information purposes only. It is intended for circulation amongst CGS-CIMB's and its affiliates' (including CGIFHL's, CIMBG's and their respective related corporations') clients generally and does not have regard to the specific investment objectives, financial situation and the particular needs of any specific person who may receive this report. The information and opinions in this report are not and should not be construed or considered as an offer, recommendation or solicitation to buy or sell the subject securities, related investments or other financial instruments or any derivative instrument, or any rights pertaining thereto.

Investors are advised to make their own independent evaluation of the information contained in this report, consider their own individual investment objectives, financial situation and particular needs and consult their own professional and financial advisers as to the legal, business, financial, tax and other aspects before participating in any transaction in respect of the securities of company(ies) covered in this report. The securities of such company(ies) may not be eligible for sale in all jurisdictions or to all categories of investors.

The report is not a "prospectus" as defined under Indian Law, including the Companies Act, 2013, and is not, and shall not be, approved by, or filed or registered with, any Indian regulator, including any Registrar of Companies in India, SEBI, any Indian stock exchange, or the Reserve Bank of India. No offer, or invitation to offer, or solicitation of subscription with respect to any such securities listed or proposed to be listed in India is being made, or intended to be made, to the public, or to any member or section of the public in India, through or pursuant to this report

#### Restrictions on Distributions

Australia: Despite anything in this report to the contrary, this research is prepared for and provided in Australia by CGS-CIMB Securities (Singapore) Pte. Ltd. and CGS-CIMB Securities (Hong Kong) Limited. This research is only available in Australia to persons who are "wholesale clients" (within the meaning of the Corporations Act 2001 (Cth) and is supplied solely for the use of such wholesale clients and shall not be distributed or passed on to any other person. You represent and warrant that if you are in Australia, you are a "wholesale client". This research is of a general nature only and has been prepared without taking into account the objectives, financial situation or needs of the individual recipient. CGS-CIMB Securities (Singapore) Pte. Ltd. and CGS-CIMB Securities (Hong Kong) Limited do not hold, and are not required to hold an Australian financial services license. CGS-CIMB Securities (Singapore) Pte. Ltd. and CGS-CIMB Securities (Hong Kong) Limited rely on "passporting" exemptions for entities appropriately licensed by the Monetary Authority of Singapore (under ASIC Class Order 03/1102) and the Securities and Futures Commission in Hong Kong (under ASIC Class Order 03/1103).

**Canada**: This report has not been prepared in accordance with the disclosure requirements of Dealer Member Rule 3400 – Research Restrictions and Disclosure Requirements of the Investment Industry Regulatory Organization of Canada. For any research report distributed by CIBC, further disclosures related to CIBC conflicts of interest can be found at https://researchcentral.cibcwm.com.

**China**: For the purpose of this report, the People's Republic of China ("PRC") does not include the Hong Kong Special Administrative Region, the Macau Special Administrative Region or Taiwan. The distributor of this report has not been approved or licensed by the China Securities Regulatory Commission or any other relevant regulatory authority or governmental agency in the PRC. This report contains only marketing information. The distribution of this report is not an offer to buy or sell to any person within or outside PRC or a solicitation to any person within or outside of PRC to buy or sell any instruments described herein. This report is being issued outside the PRC to a limited number of institutional investors and may not be provided to any person other than the original recipient and may not be reproduced or used for any other purpose.

**France**: Only qualified investors within the meaning of French law shall have access to this report. This report shall not be considered as an offer to subscribe to, or used in connection with, any offer for subscription or sale or marketing or direct or indirect distribution of financial instruments and it is not intended as a solicitation for the purchase of any financial instrument.

**Germany**: This report is only directed at persons who are professional investors as defined in sec 31a(2) of the German Securities Trading Act (WpHG). This publication constitutes research of a non-binding nature on the market situation and the investment instruments cited here at the time of the publication of the information.

The current prices/yields in this issue are based upon closing prices from Bloomberg as of the day preceding publication. Please note that neither the German Federal Financial Supervisory Agency (BaFin), nor any other supervisory authority exercises any control over the content of this report.

Hong Kong: This report is prepared for and distributed in Hong Kong by CGS-CIMB Securities (Hong Kong) Limited ("CHK") which is licensed in Hong Kong by the Securities and Futures Commission for Type 1 (dealing in securities) and Type 4 (advising on securities) activities. Any investors wishing to purchase or otherwise deal in the securities covered in this report should contact the Head of Sales at CHK. The views and opinions in this report are our own as of the date hereof and are subject to change. If the Financial Services and Markets Act of the United Kingdom or the rules of the Financial Conduct Authority apply to a recipient, our obligations owed to such recipient therein are unaffected. CHK has no obligation to update its



opinion or the information in this report.

This publication is strictly confidential and is for private circulation only to clients of CHK.

India: This report is prepared by EIPfor and distributed in India by EIP or CGS-CIMB Securities (India) Private Limited ("CGS-CIMB India"), as the case may be. CGS-CIMB India is a subsidiary of CGS-CIMB Securities International Pte. Ltd. which is in turn is a 50:50 joint venture company of CGIFHL and CIMBG. The details of the members of the group of companies of CGS-CIMB can be found at www.cgs-cimb.com, CGIFHL at www.chinastock.com.hk/en/ACG/ContactUs/index.aspx and CIMBG at www.cimb.com/en/who-we-are.html. CGS-CIMB India is registered with the National Stock Exchange of India Limited and BSE Limited as a trading and clearing member ( under the Securities and Exchange Board of India (Stock Brokers and Sub-Brokers) Regulations, 1992. . CGS-CIMB India is registered with SEBI (SEBI Registration Number: INZ000209135) as a Research Analyst (INH000000669) pursuant to the SEBI (Research Analysts) Regulations, 2014 ("Regulations").

By EIP producing this report for CGS-CIMB, EIP has confirmed to CGS-CIMB that the research analysts, strategists or economists principally responsible for the preparation of this report are segregated from the other activities of EIP and they have received compensation based upon various factors, including quality, accuracy and value of research, firm profitability or revenues, client feedback and competitive factors. Research analysts', strategists' or economists' compensation is not linked to investment banking or capital markets transactions performed or proposed to be performed by EIP, CGS-CIMB India or its affiliates.

This report does not take into account the particular investment objectives, financial situations, or needs of the recipients. It is not intended for and does not deal with prohibitions on investment due to law/jurisdiction issues etc. which may exist for certain persons/entities. Recipients should rely on their own investigations and take their own professional advice before investment.

CGS-CIMB India does not have actual / beneficial ownership of 1% or more securities of the subject company in this report, at the end of the month immediately preceding the date of publication of this report. However, since affiliates of CGS-CIMB India are engaged in the financial services business, they might have in their normal course of business financial interests or actual / beneficial ownership of one per cent or more in various companies including the subject company in this report.

CGS-CIMB India or its associates, may: (a) from time to time, have long or short position in, and buy or sell the securities of the subject company in this report; or (b) be engaged in any other transaction involving such securities and earn brokerage or other compensation or act as a market maker in the financial instruments of the subject company in this report or act as an advisor or lender/borrower to such company or may have any other potential conflict of interests with respect to any recommendation and other related information and opinions.

CGS-CIMB India, and their respective associates have not received any compensation for investment banking, merchant banking or brokerage services from the subject company mentioned in the report in the past 12 months.

CGS-CIMB India, and their respective associates have not managed or co-managed public offering of securities for the subject company mentioned in the report in the past 12 months.

Indonesia: This report is prepared for and distributed in Indonesia by PT CGS-CIMB Sekuritas Indonesia ("CGS-CIMB Indonesia"). The views and opinions in this report is prepared from data believed to be correct and reliable at the time of issue of this report and are subject to change. CGS-CIMB Indonesia has no obligation to update the opinion or the information in this report. This report is for private circulation only to clients of CGS-CIMB Indonesia. Neither this report nor any copy hereof may be distributed in Indonesia or to any Indonesian citizens wherever they are domiciled or to Indonesian residents except in compliance with applicable Indonesian capital market laws and regulations.

This report is not an offer of securities in Indonesia. The securities referred to in this report have not been registered with the Financial Services Authority (Otoritas Jasa Keuangan) pursuant to relevant capital market laws and regulations, and may not be offered or sold within the territory of the Republic of Indonesia or to Indonesian citizens through a public offering or in circumstances which constitute an offer within the meaning of the Indonesian capital market law and regulations.

Ireland: CGS-CIMB is not an investment firm authorised in the Republic of Ireland and no part of this document should be construed as CGS-CIMB acting as, or otherwise claiming or representing to be, an investment firm authorised in the Republic of Ireland.

**Malaysia:** This report is prepared for and distributed in Malaysia by CGS-CIMB Securities Sdn. Bhd. ("CGS-CIMB Malaysia") solely for the benefit of and for the exclusive use of our clients. Recipients of this report are to contact CGS-CIMB Malaysia, at 29th Floor Menara CIMB No. 1 Jalan Stesen Sentral 2, Kuala Lumpur Sentral 50470 Kuala Lumpur, Malaysia, in respect of any matters arising from or in connection with this report. CGS-CIMB Malaysia has no obligation to update, revise or reaffirm the opinion or the information in this report after the date of this report.

**New Zealand**: In New Zealand, this report is for distribution only to persons who are wholesale clients pursuant to section 5C of the Financial Advisers Act 2008.

**Singapore:** This report is prepared for and distributed in Singapore by CGS-CIMB Research Pte Ltd ("CGS-CIMBR"). CGS-CIMBR is a financial adviser licensed under the Financial Advisers Act, Cap 110 ("FAA") for advising on investment products, by issuing or promulgating research analyses or reports, whether in electronic, print or other form. Accordingly, CGS-CIMBR is subject to the applicable rules under the FAA unless it is able to avail itself to any prescribed exemptions.

Recipients of this report are to contact CGS-CIMB Research Pte Ltd, 50 Raffles Place, #16-02 Singapore Land Tower, Singapore in respect of any matters arising from, or in connection with this report. CGS-CIMBR has no obligation to update the opinion or the information in this report. This publication is strictly confidential and is for private circulation only. If you have not been sent this report by CGS-CIMBR directly, you may not rely, use or disclose to anyone else this report or its contents.

If the recipient of this report is not an accredited investor, expert investor or institutional investor, CGS-CIMBR accepts legal responsibility for the contents of the report without any disclaimer limiting or otherwise curtailing such legal responsibility. If the recipient is an accredited investor, expert investor or institutional investor, the recipient is deemed to acknowledge that CGS-CIMBR is exempt from certain requirements under the FAA and its attendant regulations, and as such, is exempt from complying with the following:

(a) Section 25 of the FAA (obligation to disclose product information);

(b) Section 27 of the FAA (duty not to make recommendation with respect to any investment product without having a reasonable basis where you may be reasonably expected to rely on the recommendation);

(c) MAS Notice on Information to Clients and Product Information Disclosure [Notice No. FAA-N03];



(d) MAS Notice on Recommendation on Investment Products [Notice No. FAA-N16];

(e) Section 36 of the FAA (obligation on disclosure of interest in specified products); and

(f) any other laws, regulations, notices, directive, guidelines, circulars and practice notes which relates to the above, to the extent permitted by applicable laws, as may be amended from time to time, and any other laws, regulations, notices, directive, guidelines, circulars, and practice notes as we may notify you from time to time. In addition, the recipient who is an accredited investor, expert investor or institutional investor acknowledges that as CGS-CIMBR is exempt from Section 27 of the FAA, the recipient will also not be able to file a civil claim against CGS-CIMBR for any loss or damage arising from the recipient's reliance on any recommendation made by CGS-CIMBR which would otherwise be a right that is available to the recipient under Section 27 of the FAA.

CGS-CIMBR, its affiliates and related corporations, their directors, associates, connected parties and/or employees may own or have positions in specified products of the company(ies) covered in this report or any specified products related thereto and may from time to time add to or dispose of, or may be materially interested in, any such specified products. Further, CGS-CIMBR, its affiliates and its related corporations do and seek to do business with the company(ies) covered in this report and may from time to time act as market maker or have assumed an underwriting commitment in specified products of such company(ies), may sell them to or buy them from customers on a principal basis and may also perform or seek to perform significant investment banking, advisory, underwriting or placement services for or relating to such company(ies) as well as solicit such investment, advisory or other services from any entity mentioned in this report.

As of CGS-CIMBR does not have a proprietary position in the recommended specified products in this report.

CGS-CIMBR makes a market on the specified products.

CGS-CIMBR does not make a market on other specified products mentioned in the report.

**South Korea:** This report is prepared for and distributed in South Korea by CGS-CIMB Securities (Hong Kong) Limited, Korea Branch ("CGS-CIMB Korea") which is licensed as a cash equity broker, and regulated by the Financial Services Commission and Financial Supervisory Service of Korea. In South Korea, this report is for distribution only to professional investors under Article 9(5) of the Financial Investment Services and Capital Market Act of Korea ("FSCMA").

**Spain**: This document is a research report and it is addressed to institutional investors only. The research report is of a general nature and not personalised and does not constitute investment advice so, as the case may be, the recipient must seek proper advice before adopting any investment decision. This document does not constitute a public offering of securities.

CGS-CIMB is not registered with the Spanish Comision Nacional del Mercado de Valores to provide investment services.

Sweden: This report contains only marketing information and has not been approved by the Swedish Financial Supervisory Authority. The distribution of this report is not an offer to sell to any person in Sweden or a solicitation to any person in Sweden to buy any instruments described herein and may not be forwarded to the public in Sweden.

**Switzerland**: This report has not been prepared in accordance with the recognized self-regulatory minimal standards for research reports of banks issued by the Swiss Bankers' Association (Directives on the Independence of Financial Research).

Thailand: This report is prepared for and distributed in Thailand by CGS-CIMB Securities (Thailand) Co. Ltd. ("CGS-CIMB Thailand") based upon sources believed to be reliable (but their accuracy, completeness or correctness is not guaranteed). The statements or expressions of opinion herein were arrived at after due and careful consideration for use as information for investment. Such opinions are subject to change without notice and CGS-CIMB Thailand has no obligation to update its opinion or the information in this report.

CGS-CIMB Thailand may act or acts as Market Maker, and issuer and offerer of Derivative Warrants and Structured Note which may have the following securities as its underlying securities. Investors should carefully read and study the details of the derivative warrants in the prospectus before making investment decisions.

AAV, ADVANC, AEONTS, AMATA, AOT, AWC, BANPU, BBL, BCH, BCP, BCPG, BDMS, BEC, BEM, BGC, BGRIM, BH, BJC, BPP, BTS, CBG, CENTEL, CHG, CK, CKP, COM7, CPALL, CPF, CPN, DELTA, DTAC, EA, EGCO, EPG, ERW, ESSO, GFPT, GLOBAL, GPSC, GULF, GUNKUL, HANA, HMPRO, INTUCH, IRPC, IVL, JAS, JMT, KBANK, KCE, KKP, KTB, KTC, LH, MAJOR, MBK, MEGA, MINT, MTC, ORI, OSP, PLANB, PRM, PSH, PSL, PTG, PTT, PTTEP, PTTGC, QH, RATCH, RS, SAWAD, SCB, SCC, SGP, SPALI, SPRC, STA, STEC, STPI, SUPER, TASCO, TCAP, THAI, THANI, THG, TISCO, TKN, TMB, TOA, TOP, TPIPP, TQM, TRUE, TTW, TU, VGI, WHA, BEAUTY, JMART, LPN, SISB, WORK.

#### Corporate Governance Report:

The disclosure of the survey result of the Thai Institute of Directors Association ("IOD") regarding corporate governance is made pursuant to the policy of the Office of the Securities and Exchange Commission. The survey of the IOD is based on the information of a company listed on the Stock Exchange of Thailand and the Market for Alternative Investment disclosed to the public and able to be accessed by a general public investor. The result, therefore, is from the perspective of a third party. It is not an evaluation of operation and is not based on inside information.

The survey result is as of the date appearing in the Corporate Governance Report of Thai Listed Companies. As a result, the survey result may be changed after that date. CGS-CIMB Thailand does not confirm nor certify the accuracy of such survey result.

Score Range:	90 - 100	80 – 89	70 - 79	Below 70 or	No Survey Result
Description:	Excellent	Very Good	Good	N/A	



United Arab Emirates: The distributor of this report has not been approved or licensed by the UAE Central Bank or any other relevant licensing authorities or governmental agencies in the United Arab Emirates. This report is strictly private and confidential and has not been reviewed by, deposited or registered with UAE Central Bank or any other licensing authority or governmental agencies in the United Arab Emirates. This report is being issued outside the United Arab Emirates to a limited number of institutional investors and must not be provided to any person other than the original recipient and may not be reproduced or used for any other purpose. Further, the information contained in this report is not intended to lead to the sale of investments under any subscription agreement or the conclusion of any other contract of whatsoever nature within the territory of the United Arab Emirates.

**United Kingdom and European Economic Area (EEA)**: In the United Kingdom and European Economic Area, this material is prepared for and being distributed by CGS-CIMB Securities (UK) Limited ("CGS-CIMB UK"). CGS-CIMB UK is authorized and regulated by the Financial Conduct Authority and its registered office is at 27 Knightsbridge, London, SW1X7YB. The material distributed by CGS-CIMB UK has been prepared in accordance with CGS-CIMB's policies for managing conflicts of interest arising as a result of publication and distribution of this material. This material is for distribution only to, and is solely directed at, selected persons on the basis that those persons: (a) are eligible counterparties and professional clients of CGS-CIMB UK; (b) have professional experience in matters relating to investments falling within Article 19(5) of the Financial Services and Markets Act 2000 (Financial Promotion) Order 2005 (as amended, the "Order"), (c) fall within Article 49(2)(a) to (d) ("high net worth companies, unincorporated associations etc") of the Order; (d) are outside the United Kingdom subject to relevant regulation in each jurisdiction, material(all such persons together being referred to as "relevant persons"). This material is directed only at relevant persons and must not be acted on or relied on by persons who are not relevant persons. Any investment or investment activity to which this material relates is available only to relevant persons and will be engaged in only with relevant persons.

This material is categorised as non-independent for the purposes of CGS-CIMB UK and therefore does not provide an impartial or objective assessment of the subject matter and does not constitute independent research. Consequently, this material has not been prepared in accordance with legal requirements designed to promote the independence of research and will not be subject to any prohibition on dealing ahead of the dissemination of research. Therefore, this material is considered a marketing communication.

**United States**: This report is prepared for and distributed in the United States of America by CGS-CIMB Securities (USA) Inc, a U.S. registered brokerdealer and an affiliate of CGS-CIMB Securities Sdn. Bhd., CGS-CIMB Research Pte Ltd, PT CGS-CIMB Sekuritas Indonesia, CGS-CIMB Securities (Thailand) Co. Ltd, CGS-CIMB Securities (Hong Kong) Limited and CGS-CIMB Securities (India) Private Limited, and is distributed solely to persons who qualify as "U.S. Institutional Investors" as defined in Rule 15a-6 under the Securities and Exchange Act of 1934. This communication is only for Institutional Investors whose ordinary business activities involve investing in shares, bonds, and associated securities and/or derivative securities and who have professional experience in such investments. Any person who is not a U.S. Institutional Investor or Major Institutional Investor must not rely on this communication. The delivery of this report to any person in the United States of America is not a recommendation to effect any transactions in the securities discussed herein, or an endorsement of any opinion expressed herein. CGS-CIMB Securities (USA) Inc, is a FINRA/SIPC member and takes responsibility for the content of this report. For further information or to place an order in any of the above-mentioned securities please contact a registered representative of CGS-CIMB Securities (USA) Inc.

CGS-CIMB Securities (USA) Inc. has managed or co-managed a public offering of securities in the past 12 months.

CGS-CIMB Securities (USA) Inc. has not managed or co-managed a public offering of any of the securities mentioned in the past 12 months.

CGS-CIMB Securities (USA) Inc. has received compensation for investment banking services in the past 12 months.

CGS-CIMB Securities (USA) Inc. has not received compensation for investment banking services from any of the company mentioned in the past 12 months.

CGS-CIMB Securities (USA) Inc. expects to receive or intend to seek compensation for investment banking services within the next 3 months.

CGS-CIMB Securities (USA) Inc. neither expects to receive nor intends to seek compensation for investment banking services from any of the company mentioned within the next 3 months.

As of the end of the month immediately preceding the date of publication of this report, CGS-CIMB Securities (USA) Inc. beneficially owns 1% or more of any class of common equity securities.

**United States Third-Party Disclaimer**: If this report is distributed in the United States of America by Raymond James & Associates, Inc ("RJA"), this report is third-party research prepared for and distributed in the United States of America by RJA pursuant to an arrangement between RJA and CGS-CIMB Securities International Pte. Ltd. ("CGS-CIMB"). CGS-CIMB is not an affiliate of RJA. This report is distributed solely to persons who qualify as "U.S. Institutional Investors" or as "Major U.S. Institutional Investors" as defined in Rule 15a-6 under the Securities and Exchange Act of 1934, as amended. This communication is only for U.S. Institutional Investors or Major U.S. Institutional Investor whose ordinary business activities involve investing in shares, bonds, and associated securities and/or derivative securities and who have professional experience in such investments. Any person who is not a U.S. Institutional Investor or Major U.S. Institutional Investor must not rely on this communication. The delivery of this report to any person in the U.S. is not a recommendation to effect any transactions in the securities discussed herein, or an endorsement of any opinion expressed herein. If you are receiving this report in the U.S from RJA, a FINRA/SIPC member, it takes responsibility for the content of this report. For further information or to place an order in any of the above-mentioned securities please contact a registered representative of CGS-CIMB Securities (USA) Inc. or RJA.

**Other jurisdictions:** In any other jurisdictions, except if otherwise restricted by laws or regulations, this report is only for distribution to professional, institutional, or sophisticated investors as defined in the laws and regulations of such jurisdictions.



## Corporate Governance Report of Thai Listed Companies (CGR). CG Rating by the Thai Institute of Directors Association (Thai IOD) in 2019, Anti-Corruption 2019

ADVANC - Excellent, Certified, AEONTS - Good, n/a, AH - Very Good, n/a, AMATA - Excellent, Declared, ANAN - Excellent, Declared, AOT -Excellent, n/a, AP - Excellent, Certified, ASP - Very Good, Certified, BAM - not available, n/a, BANPU - Excellent, Certified, BAY - Excellent, Certified, BBL - Very Good, Certified, BCH - Good, Certified, BCP - Excellent, Certified, BCPG - Excellent, Certified, BDMS - Very Good, n/a, BEAUTY - Good, n/a, BEC - Very Good, n/a, BGRIM - Very Good, Declared, BH - Good, n/a, BJC - Very Good, n/a, BJCHI - Very Good, Certified, BLA - Very Good, Certified, BPP - Very Good, Declared, BR - Good, n/a, BTS - Excellent, Certified, CBG - Very Good, n/a, CCET - Good, n/a, CENTEL - Very Good, Certified, CHAYO - Good, n/a, CHG - Very Good, Declared, CK - Excellent, n/a, COL - Excellent, Declared, CPALL -Excellent, Certified, CPF - Excellent, Certified, CPN - Excellent, Certified, CPNREIT - not available, n/a, CRC - not available, n/a, DELTA - Excellent, Declared, DEMCO - Excellent, Certified, DDD - Very Good, n/a, DIF - not available, n/a, DREIT - not available, n/a, DTAC - Excellent, Certified, EA - Excellent, n/a, ECL - Very Good, Certified, EGCO - Excellent, Certified, EPG - Very Good, n/a, ERW - Very Good, n/a, GFPT - Excellent, Certified, GGC - Excellent, Certified, GLOBAL - Very Good, n/a, GLOW - Very Good, Certified, GPSC - Excellent, Certified, GULF - Very Good, n/a, GUNKUL - Excellent, Certified, HANA - Excellent, Certified, HMPRO - Excellent, Certified, HUMAN - Good, n/a, ICHI - Excellent, Declared, III - Excellent, n/a, INTUCH - Excellent, Certified, IRPC - Excellent, Certified, ITD - Very Good, n/a, IVL - Excellent, Certified, JASIF - not available, n/a, BJC - Very Good, n/a, JMT - Very Good, n/a, KBANK - Excellent, Certified, KCE - Excellent, Certified, KKP - Excellent, Certified, KSL - Excellent, Certified, KTB - Excellent, Certified, KTC - Excellent, Certified, LH - Excellent, n/a, LPN - Excellent, Certified, M - Very Good, Certified, MACO - Very Good, n/a, MAJOR - Very Good, n/a, MAKRO - Excellent, Certified, MALEE - Excellent, Certified, MC - Excellent, Certified, MCOT - Excellent, Certified, MEGA - Very Good, n/a, MINT - Excellent, Certified, MK - Very Good, n/a, MTC - Excellent, n/a, NETBAY - Very Good, n/a, OSP - Very Good, n/a, PLANB - Excellent, Certified, PLAT - Very Good, Certified, PR9 - Excellent, n/a, PSH - Excellent, Certified, PSTC - Very Good, Certified, PTT -Excellent, Certified, PTTEP - Excellent, Certified, PTTGC - Excellent, Certified, QH - Excellent, Certified, RATCH - Excellent, Certified, ROBINS -Excellent, Certified, RS - Excellent, n/a, RSP - not available, n/a, S - Excellent, n/a, SAPPE - Very Good, Declared, SAT - Excellent, Certified, SAWAD - Very Good, n/a, SC - Excellent, Certified, SCB - Excellent, Certified, SCC - Excellent, Certified, SCN - Excellent, Certified, SF - Good, n/a, SHR - not available, n/a, SIRI - Very Good, Certified, SPA - Good, n/a, SPALI - Excellent, n/a, SPRC - Excellent, Certified, STA - Very Good, Certified, STEC - Excellent, n/a, SVI - Excellent, Certified, SYNEX - Excellent, Certified, TASCO - Excellent, Certified, TCAP - Excellent, Certified, THANI - Excellent, Certified, TIPCO - Very Good, Certified, TISCO - Excellent, Certified, TKN - Very Good, n/a, TMB - Excellent, Certified, TNR -Very Good, Certified, TOP - Excellent, Certified, TPCH - Good, n/a, TPIPP - Good, n/a, TRUE - Excellent, Certified, TU - Excellent, Certified, TVO -Excellent, Declared, UNIQ - not available, n/a, VGI - Excellent, Certified, WHA - Excellent, Certified, WHART - not available, n/a, WICE - Excellent, Certified, WORK - Good, n/a.

1 CG Score 2019 from Thai Institute of Directors Association (IOD)

2 AGM Level 2018 from Thai Investors Association

Underweight

3 Companies participating in Thailand's Private Sector Collective Action Coalition Against Corruption programme (Thai CAC) under Thai Institute of Directors (as of November 30, 2018) are categorised into:

companies that have declared their intention to join CAC, and companies certified by CAC.

4 The Stock Exchange of Thailand : the record of listed companies with corporate sustainable development "Thai sustainability Investment 2018" included:

SET and mai listed companies passed the assessment conducted by the Stock Exchange of Thailand: THSI (SET) and THSI (mai)

SET listed companies passed the assessment conducted by the Dow Jones Sustainability Indices (DJSI)

•	
<b>Recommendation Fr</b>	ramework
Stock Ratings	Definition:
Add	The stock's total return is expected to exceed 10% over the next 12 months.
Hold	The stock's total return is expected to be between 0% and positive 10% over the next 12 months.
Reduce	The stock's total return is expected to fall below 0% or more over the next 12 months.
	turn of a stock is defined as the sum of the: (i) percentage difference between the target price and the current price and (ii) the forward net stock. Stock price targets have an investment horizon of 12 months.
Sector Ratings	Definition:
Overweight	An Overweight rating means stocks in the sector have, on a market cap-weighted basis, a positive absolute recommendation.
Neutral	A Neutral rating means stocks in the sector have, on a market cap-weighted basis, a neutral absolute recommendation.
Underweight	An Underweight rating means stocks in the sector have, on a market cap-weighted basis, a negative absolute recommendation.
Country Ratings	Definition:
Overweight	An Overweight rating means investors should be positioned with an above-market weight in this country relative to benchmark.
Neutral	A Neutral rating means investors should be positioned with a neutral weight in this country relative to benchmark.

An Underweight rating means investors should be positioned with a below-market weight in this country relative to benchmark.