



India

REDUCE (no change)

Consensus ratings*: Buy 11 Hold 3 Sell 3 Current price: Rs1.802 Rs1.460 Target price: Previous target: Rs1,745 -19.0% Up/downside: InCred Research / Consensus: -31.0% DPNT.NS Reuters: DN IN Bloombera: Market cap: US\$3,385m Rs245,821m Average daily turnover: US\$14.2m Rs1028.1m Current shares o/s: 136.4m Free float: 54.3% *Source: Bloomberg



Price performance	1M	3M	12M
Absolute (%)	(0.5)	(13.7)	(19.1)
Relative (%)	4.7	(8.5)	(19.6)

Major shareholders	% held
Promoter & Promoter Group	45.7
Nippon Life India Ltd	3.3
Franklin India Smaller Companies Fund	3.2

Deepak Nitrite Ltd

Commodity capex doesn't guarantee profits

- Investors have high hopes from the proposed capex of Deepak Nitrite (DNL) as it's normally felt that gross block guarantees EBITDA & profits. We reiterate that as steel capex doesn't guarantee sales/PAT/cash flow, similarly DNL's capex doesn't guarantee cash flow.
- We assume average gross spread for all products (last 7-year average). Post expansions and 100% utilization, DNL's EBITDA ~ Rs29bn & EPS ~Rs135.
- However, we don't know the capex timeline. We feel it may take at least 5-6 years before the entire capex is done and all capacities run at 100% utilization. Currently, DNL trades at 14x in a best-case EPS scenario (timeline & certainty unknown). Retain REDUCE till it reaches single-digit P/E on a best-case EPS.

Street feels DNL's capex to lead to self-sustaining perpetual growth

Street feels there is certainty in Deepak Nitrite or DNL's earnings. It's a widely held belief that DNL's profits are only dependent on its ability to incur capex. As the cash flow from capex is certain, all incremental capex can keep funding further capex, thereby creating a virtuous self-sustaining cycle of growth. The only problem in the hypothesis is the cyclicality in earnings. In this report, we have shown that all the products currently manufactured and those that are going to be manufactured are highly cyclical in nature. Like steel, 2021 witnessed massive supply chain shocks which led to high gross profit for its phenol to IPA, methoxylamine hydrochloride, DASDA as well as other products. As the supply chain bottlenecks have eased, phenol spreads have fallen and the fall in Covid-19 cases led to the collapse of IPA's margins over acetone. If crude oil prices fall further, then IPA prices will collapse more as the alternate route of making IPA (through propylene) will keep becoming cheaper. The near-term earnings are at risk and future products are cyclical as well. We believe that if phenol prices weaken further, then DNL's ability to incur capex will also be impaired. Our analysis assumes Rs50bn capex over the next three-to-four years to achieve an EPS of Rs135 in FY28F but if the near-term cash flow weakens (which is most likely), then FY28F EPS can remain a pipe dream. Sell DNL till it reaches single-digit P/E on the expected best-case EPS.

Our analysis indicates most of its products in future are cyclical

We have proved by our gross spread over raw material analysis that MIBK (methyl isobutyl ketone), MIBC (methyl isobutyl carbinol), IPA, para tertiary butyl phenol (PTBP), iso propyl alcohol (IPA), 2,4 DTBP (2,4 di tertiary butyl phenol), salicylic acid, PF (phenol formaldehyde) resin, polycarbonates, bisphenol-A and S, benzaldehyde, benzyl alcohol, benzo trifluoride and cyclohexanone oxime are all cyclical in nature.

Upside risk is further supply chain disruption

We have retained REDUCE rating on the stock with a lower target price of Rs1,460. Further supply chain disruption because of any reason can lead to extraordinary margins, like in FY22, which will again reinforce street's belief and may lead to an upside in the share price.

Financial Summary	Mar-21A	Mar-22A	Mar-23F	Mar-24F	Mar-25F
Revenue (Rsm)	43,598	68,022	75,595	81,010	92,170
Operating EBITDA (Rsm)	12,470	16,036	12,799	13,796	15,478
Net Profit (Rsm)	7,758	10,666	8,097	8,823	9,946
Core EPS (Rs)	56.9	78.2	59.4	64.7	72.9
Core EPS Growth	27.0%	37.5%	(24.1%)	9.0%	12.7%
FD Core P/E (x)	31.69	23.05	30.36	27.86	24.72
DPS (Rs)	5.5	7.0	4.9	4.9	4.9
Dividend Yield	0.37%	0.47%	0.33%	0.33%	0.33%
EV/EBITDA (x)	19.96	15.22	19.23	17.81	15.82
P/FCFE (x)	302.79	207.24	175.28	279.21	145.93
Net Gearing	13.1%	(5.3%)	0.9%	(0.3%)	(1.5%)
P/BV (x)	10.48	7.36	6.04	5.05	4.25
ROE	39.6%	37.5%	21.9%	19.7%	18.7%
% Change In Core EPS Estimates			(18.78%)	(14.56%)	
InCred Research/Consensus EPS (x)					

SOURCE: INCRED RESEARCH COMPANY REPORTS

Analyst(s)



Satish KUMAR

T (91) 22 4161 1562 E satish.kumar@incredcapital.com

Abbas PUNJANI

T (91) 22 4161 1598

E abbas.punjani@incredcapital.com

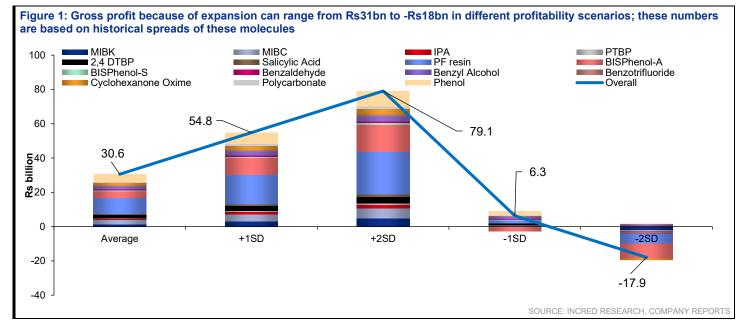


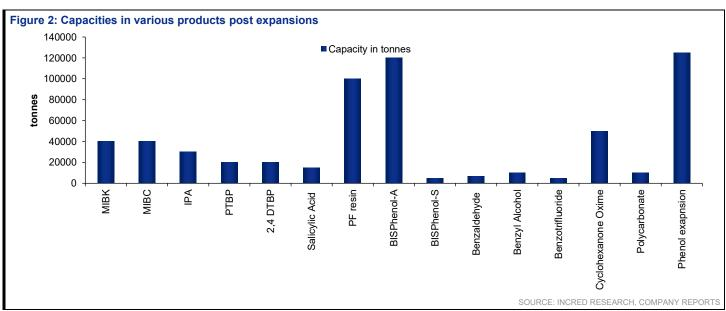
Commodity capex doesn't guarantee profits

It's indeed quite interesting how market perceives chemical capex. More often than not, market participants assume that capex guarantees revenue and profits, as if it's the birthright of Deepak Nitrite (REDUCE), SRF (REDUCE) and Gujarat Fluorochemicals (REDUCE) to make money once they have committed the capex. However, the example of steel shows that nothing can be far from the truth. Deepak Nitrite may incur capex, but its profits are driven by commodity prices and in the commodity world nothing is guaranteed.

Commodity company becoming even more commoditized

Deepak Nitrite or DNL is a commodity business and it's becoming even more commoditized as it spends its cash flow to venture into new products. We have analysed most of the products in which DNL can expand into (based on the environmental clearance or EC document and management commentary) and the summary of gross profits from these new products under different cycles is listed below







Polycarbonate is a new project - it appears that DNL will go through the bisphenol-A and DMC route to manufacture polycarbonate >

The synthesis of polycarbonate using bisphenol-A (BPA) and dimethyl carbonate (DMC) typically involves two main steps: transesterification and polymerization.

The transesterification reaction involves the exchange of ester groups between BPA and DMC molecules in the presence of a catalyst, usually a metal alkoxide or a metal complex. The reaction can be represented as:

BPA + DMC \rightleftharpoons BPAC + methanol where BPAC is bisphenol-A carbonate, and methanol is a by-product of the reaction.

BPAC is then polymerized by heating it in the presence of a catalyst, typically a tertiary amine or a phosphonium salt, to produce polycarbonate. The polymerization reaction can be represented as:

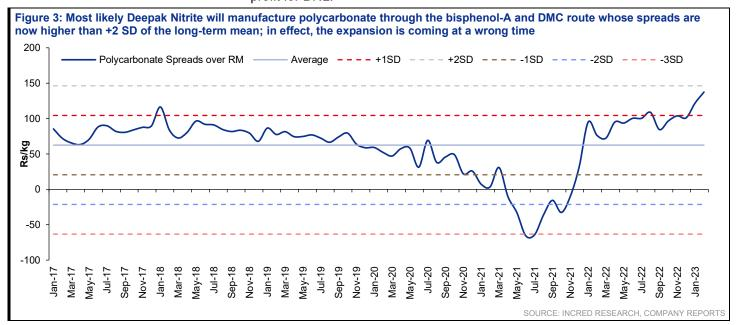
 $nBPAC \rightarrow (OC(C6H4)2) \ n + n \ methanol \ where \ (OC(C6H4)2)n$ is the repeating unit of the polycarbonate chain, and n is the degree of polymerization.

The overall reaction for the synthesis of polycarbonate from BPA and DMC can be summarized as follows:

$BPA + DMC + catalyst \rightarrow BPAC + methanol \rightarrow BPAC + catalyst \rightarrow polycarbonate + methanol$

This non-phosgene route is considered to be a greener and safer alternative to the traditional phosgene-based process for polycarbonate synthesis.

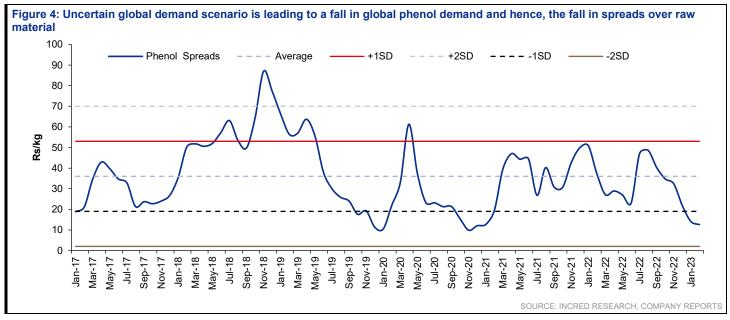
The overall spread analysis indicates the highly volatile nature of polycarbonate business. In an average profitability scenario, it will generate Rs0.6bn in gross profit for DNL.



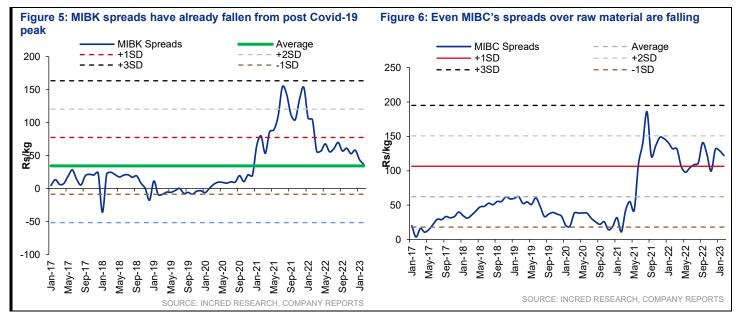
Phenol plant expansion is around 125kt which is needed for downstream products ➤

Barring the highs of 2018 and post Covid-19 pandemic supply chain stress, we haven't seen a sustained high spike in phenol spreads.





MIBK and MIBC are import substitution products but their prices are determined by international prices ➤



Methyl isobutyl ketone (MIBK) is a solvent with a wide range of industrial applications. Here are some of its uses:

Paints and coatings: MIBK is widely used as a solvent in the production of paints, varnishes, lacquers, and other coating products. It is an excellent solvent for resins, cellulose acetate, nitrocellulose, and other polymers used in these products.

Adhesives: MIBK is used as a solvent in the manufacture of adhesives and sealants. It is particularly effective in dissolving and mixing resins used in these products.

Extraction: MIBK is used as a solvent in the extraction of rare earth metals from ores. It is also used in the extraction of certain organic compounds from plants and other natural sources.

Chemical manufacturing: MIBK is used as a starting material in the manufacture of chemicals such as methyl amyl alcohol and isophorone.

Pharmaceuticals: MIBK is used in this industry as a solvent for certain drugs and also as an ingredient in the production of pharmaceuticals.



Cleaning: MIBK is used as a cleaning agent in various industrial applications, such as electronics manufacturing.

Overall, MIBK is a versatile solvent that finds applications in many different industries and processes.

Methyl isobutyl ketone (MIBK) is a solvent with a wide range of industrial applications. Here are some of its uses:

Methyl isobutyl carbinol (MIBC) is a chemical compound that finds use in various industrial applications. Here are some of its uses:

Frother in the flotation process: MIBC is commonly used as a frother in the flotation process, which is a method used to separate minerals from ores. It helps to create a stable froth layer that allows the mineral particles to float to the surface, where they can be collected and separated.

Solvent: MIBC is a solvent that can be used in the production of coatings, paints, and varnishes. It is also used in the extraction of certain metals and as a solvent for some plastics.

Chemical intermediate: MIBC is used as an intermediate in the production of various chemicals, including methyl isobutyl ketone (MIBK) which is used as a solvent in various industries.

Cleaning agent: MIBC is used as a cleaning agent in industrial applications, including in the electronics and semiconductor industries.

Food additive: MIBC is approved as a food additive by the US Food and Drug Administration and is used as a flavouring agent in some food products.

Overall, MIBC is a versatile chemical that finds use in various industries, including mining, chemical manufacturing, electronics, and food processing.

Bisphenol-A spreads are also well past their peak ➤

Bisphenol-A (BPA) is a chemical compound that is commonly used in the production of polycarbonate plastics and epoxy resins. Here are some of its uses:

Polycarbonate plastics: BPA is a key ingredient in the production of polycarbonate plastics which are commonly used in the manufacture of consumer products, including water bottles, food containers and eyeglasses.

Epoxy resins: BPA is used in the production of epoxy resins which have a wide range of industrial applications, including in the production of adhesives, coatings, and electrical equipment.

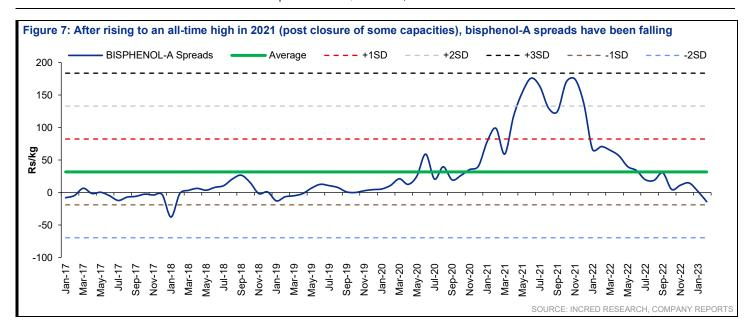
Thermal paper: BPA is used in making thermal paper which is used for printing receipts, tickets, and other documents that require heat-sensitive printing.

Dental sealants: BPA-based materials are used in the production of dental sealants and composite fillings.

Other applications: BPA is used in the production of other products, including flame retardants, water pipes, and medical equipment.

However, BPA has been linked to various health concerns, including endocrine disruption, cancer, and developmental issues, and there is rising concern over its widespread use. As a result, some countries have banned or restricted the use of BPA in certain applications, and there is a growing trend towards the development of BPA-free alternatives in many industries.





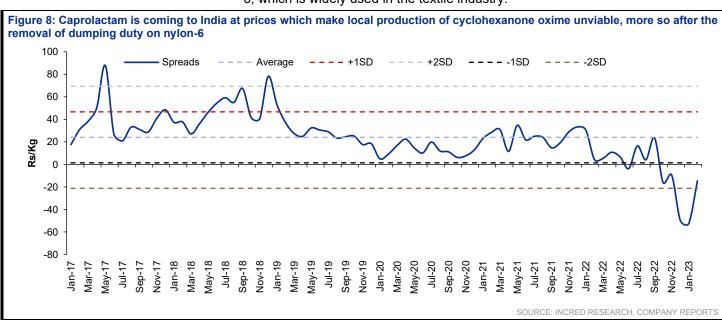
Cyclohexanone oxime is used to make caprolactum but as of now, cylclohexanone oxime production is unviable>

In industry, cyclohexanone oxime is used as a key intermediate in the production of caprolactam which is used to produce nylon 6. Caprolactam is produced from cyclohexanone oxime through a multi-step process which involves the following steps:

- Hydrolysis: Cyclohexanone oxime is hydrolysed with sulfuric acid or hydrochloric acid to form cyclohexanone.
- Oxidation: Cyclohexanone oxime is oxidized with air or oxygen to form adipic acid.
- 3. Amidation: Adipic acid is then reacted with ammonia to form a mixture of adipic acid diamide and caprolactam.
- 4. Cyclization: Adipic acid diamide and excess cyclohexanone are then heated to form caprolactam via a cyclization reaction.

The overall reaction can be represented as follows: Cyclohexanone oxime + H2O + O2 \rightarrow caprolactam

The production of caprolactam from cyclohexanone oxime is an important industrial process as caprolactam is a key raw material for the production of nylon 6, which is widely used in the textile industry.





IPA has stopped making money for Deepak Nitrite as the alternate route to make IPA is more profitable

IPA can be manufactured from two routes – either through acetone or the propylene route.

Propylene route

IPA (isopropyl alcohol), also known as rubbing alcohol, can be manufactured from propylene by a process called indirect hydration. Here are the basic steps:

- 1. Propylene is first obtained from crude oil refining or natural gas processing.
- 2. Propylene is then reacted with sulfuric acid to form isopropyl sulphate: $C_3H_6 + H_2SO_4 -> (CH_3)_2CHOSO_2OH$.
- 3. Isopropyl sulphate is then hydrolysed with steam to produce IPA and sulfuric acid: (CH₃)₂CHOSO₂OH + H₂O -> (CH₃)₂CHOH + H₂SO₄.
- The mixture of IPA and sulfuric acid is then separated, and the sulfuric acid is neutralized with an alkaline substance, such as calcium carbonate, to produce gypsum as a by-product.
- The resulting IPA is then purified through distillation to remove any impurities.
- 6. Energy required to produce one tonne of IPA through the acetone route can range from 3,500 to 4,500 kilowatt-hours (kWh) of thermal energy.

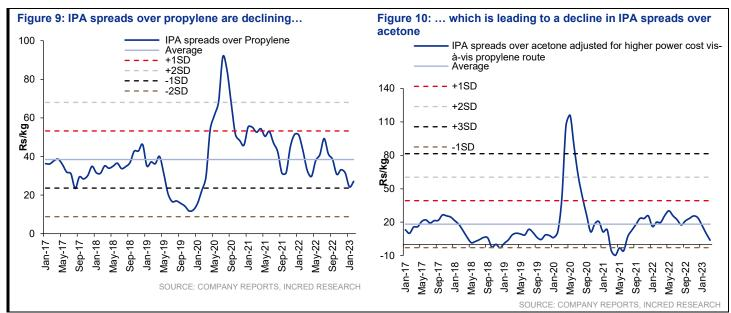
Acetone route

Isopropyl alcohol (IPA) can also be manufactured through the acetone route, which involves the following steps:

- Acetone is first obtained from propylene via the cumene process, which involves the reaction of propylene and benzene in the presence of a catalyst to form cumene. Cumene is then oxidized to produce phenol and acetone.
- 2. Acetone is then hydrogenated in the presence of a catalyst, typically copper, to form isopropyl alcohol and water: (CH₃)₂CO + 2H₂ -> (CH₃)₂CHOH + H₂O
- 3. This process produces a mixture of IPA and water, which can be separated through distillation. The water can be removed from the mixture by azeotropic distillation which involves adding a small amount of a third substance, such as benzene or toluene, to the mixture to form an azeotrope. The azeotrope has a lower boiling point than IPA and water, allowing it to be easily separated from the IPA and water mixture.
- 4. After the distillation process, the resulting IPA is then further purified through drying and filtration to remove any remaining impurities.
- 5. Energy consumption for producing IPA through the propylene route is generally lower, with estimates ranging from 2,500 to 3,500 kWh per tonne of IPA produced.

Hence, on an average, the power consumed in the acetone process is high than through the propylene process. Thus, to obtain comparable spreads, one must reduce excess power consumed to obtain the relevant spreads.





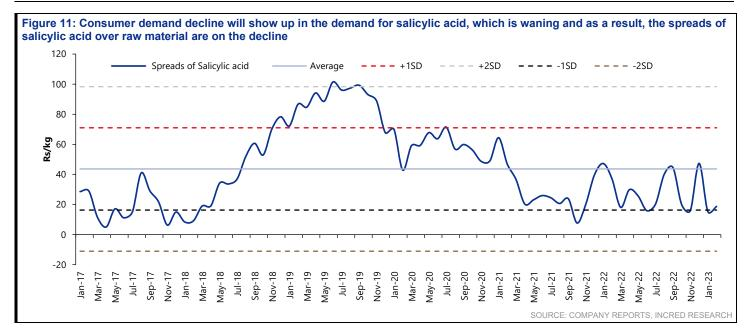
For Deepak Nitrite, it is pertinent to analyse the spreads over acetone as we are already capturing acetone prices in phenol spreads. As is evident in the above charts, IPA's spread over acetone are collapsing as IPA's spreads over propylene are strong.

Salicylic acid spreads are on the decline as demand is on the decline

Salicylic acid is a white crystalline organic acid that is widely used in pharmaceutical, cosmetics, and food industries. It is also used in the production of other chemicals such as acetylsalicylic acid (aspirin) and methyl salicylate.

There are several methods for manufacturing salicylic acid, but the most commonly used process is the Kolbe-Schmitt reaction. This involves the reaction of sodium phenoxide (derived from phenol) with carbon dioxide to form sodium salicylate, which is then acidified with sulfuric acid to produce salicylic acid.

- 1. Phenol is first treated with sodium hydroxide to form sodium phenoxide.
- 2. Carbon dioxide is bubbled through the solution of sodium phenoxide, leading to the formation of sodium salicylate.
- 3. The sodium salicylate solution is then acidified with sulfuric acid, leading to the formation of salicylic acid.
- 4. The resulting salicylic acid solution is then purified through crystallization and filtration.

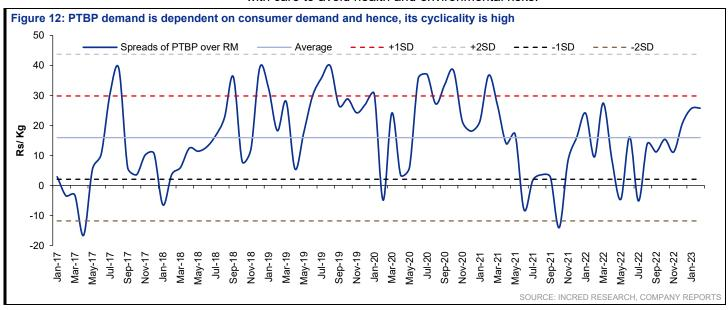


PTBP is mainly used in consumer products; the spreads, which are still strong, will decline in the near future

Para-tert butyl phenol (PTBP) is a chemical compound having various industrial uses, including:

- 1. **Antioxidant**: PTBP is used as an antioxidant in rubber and other polymer-based products to prevent their degradation by oxidation.
- 2. **Fuel and lubricant additive**: PTBP is used as an additive in fuels and lubricants to improve their stability and performance.
- Surfactant: PTBP is used as a surfactant in detergents and cleaning products to reduce surface tension and improve cleaning ability.
- Polymerization inhibitor: PTBP is used as a polymerization inhibitor in the production of polystyrene and other polymers to prevent uncontrolled polymerization reactions.
- 5. **Fragrance ingredient**: PTBP is used as a fragrance ingredient in perfumes, soaps, and other personal care products.

It's important to note that PTBP is a hazardous chemical and should be handled with care to avoid health and environmental risks.



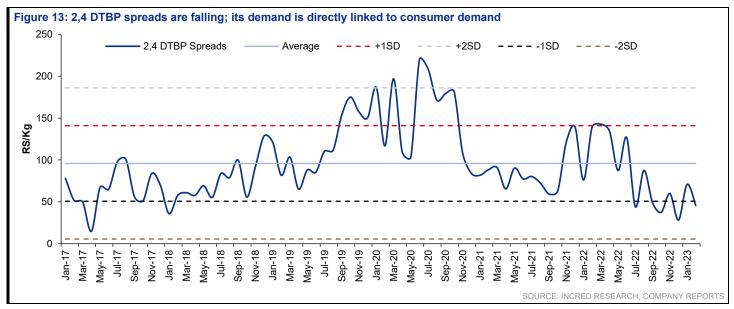


2,4 DTBP is mainly used in consumer items, the spreads of which are declining >

2,4-Di-tert-butylphenol (DTBP) is a chemical compound with various industrial uses, including:

- 1. **Antioxidant**: DTBP is used as an antioxidant in rubber and other polymer-based products to prevent their degradation by oxidation.
- 2. **Stabilizer**: DTBP is used as a stabilizer in fuel and lubricant formulations to improve their shelf life and performance.
- 3. **Inhibitor**: DTBP is used as an inhibitor in the production of various chemicals, such as polyurethane and epoxy resins to prevent uncontrolled polymerization reactions.
- 4. **Chemical intermediate**: DTBP is used as a chemical intermediate in the production of various chemicals such as agrochemicals and pharmaceuticals.
- 5. **Fragrance ingredient**: DTBP is used as a fragrance ingredient in perfumes, soaps, and other personal care products.

It's important to note that DTBP is a hazardous chemical and should be handled with care to avoid health and environmental risks.



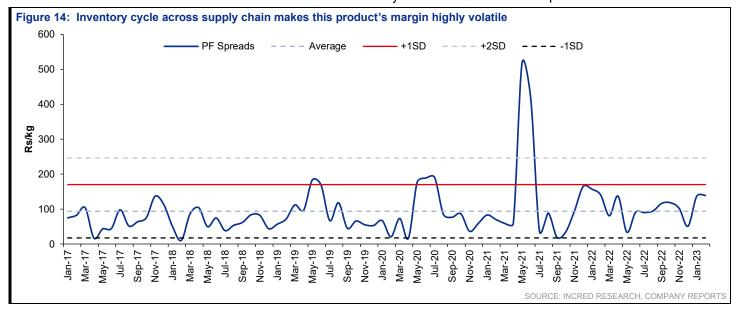
PF resins are another set of products which become input material for B2C companies. PF producers as well as B2C companies lack pricing power ➤

Phenol formaldehyde (PF) resins are synthetic polymers that are formed by the reaction between phenol and formaldehyde under acidic conditions. These resins have several industrial applications, including:

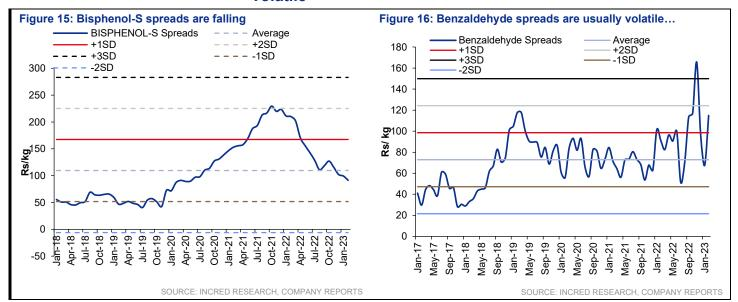
- 1. **Adhesives:** PF resins are used as adhesives in the production of wood-based panels, such as plywood and particleboard. The high strength and durability of PF resins make them ideal for bonding wood fibres and particles.
- Insulation: PF resins are used as a binder in the production of insulation materials such as fiberglass and mineral wool. The resins provide a strong bond between the fibres, which improves the strength and thermal performance of the insulation.
- Electrical components: PF resins are used as an insulating material in the production of electrical components such as circuit boards and transformers. The high thermal stability and insulating properties of PF resins make them ideal for these applications.
- 4. Molding compounds: PF resins are used as molding compounds in the production of various consumer products such as automotive parts, kitchenware, and bathroom fixtures. The resins can be molded into complex shapes and have excellent dimensional stability and mechanical properties.



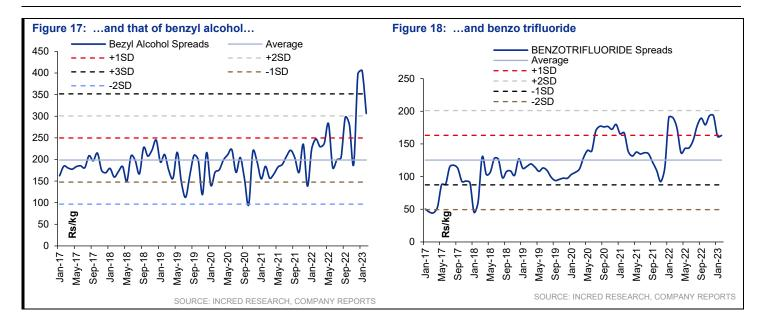
It's important to note that PF resins can release formaldehyde, which is a known carcinogen, during their manufacture and use. Therefore, proper handling and ventilation are necessary to minimize the risk of exposure.



Bisphenol-S, benzaldehyde, benzyl alcohol & benzotrifluoride are small expansion projects but their spreads are usually volatile >







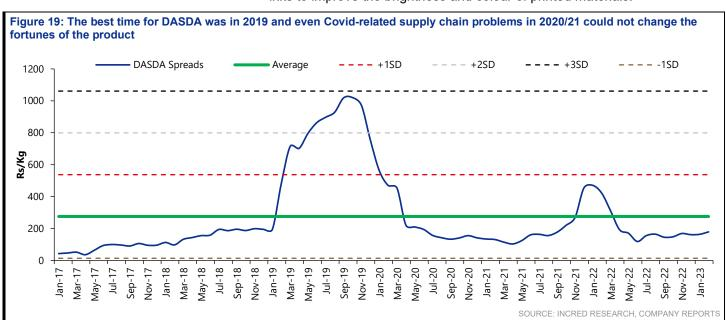
Exisiting products' margins are also declining

While we all know about phenol and the volatile nature of its margins, other products like DASDA (diamino stilbene disulfonic acid), 3-trifluoromethyl aceto phenone, ortho toluidine and methoxylamine hydrochloride are no better.

DASDA is a pure commodity product>

DASDA is a chemical compound which is commonly used as a fluorescent whitening agent in a variety of applications. Some common uses of DASDA include:

- 1. **Textile industry:** DASDA is widely used in the textile industry as a whitening agent for fabrics, especially for polyester and nylon fibres.
- Paper industry: DASDA is used in the paper industry to improve the brightness and whiteness of paper products.
- Detergent industry: DASDA is added to some laundry detergents and soaps to enhance the whiteness and brightness of fabrics.
- 4. **Plastics industry:** DASDA is used as a brightening agent in some types of plastic products including packaging materials, films, and sheets.
- 5. **Printing inks**: DASDA is used as a fluorescent whitening agent in printing inks to improve the brightness and colour of printed materials.

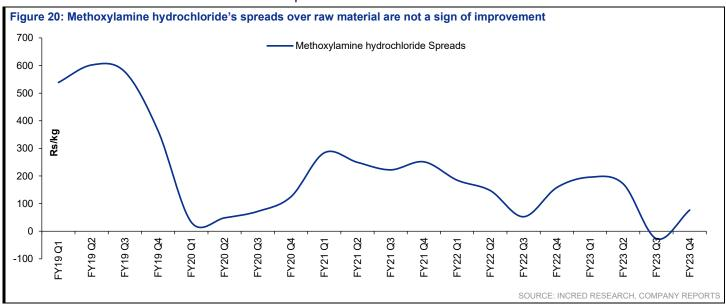




Methoxylamine hydrochloride's fortunes also didn't change▶

Methoxylamine hydrochloride is a chemical compound that is used in a variety of applications including:

- Pharmaceutical industry: Methoxylamine hydrochloride is used in the production of various pharmaceuticals including antibiotics, analgesics, and anti-tumour drugs.
- 2. **Agricultural industry:** Methoxylamine hydrochloride is used as a pesticide and herbicide in agriculture to control pests and weeds.
- Chemical industry: Methoxylamine hydrochloride is used as a building block in the synthesis of various organic compounds including plastics, rubber, and dyes.
- 4. **Research:** Methoxylamine hydrochloride is commonly used in chemical research as a reagent in the preparation and analysis of various organic compounds.

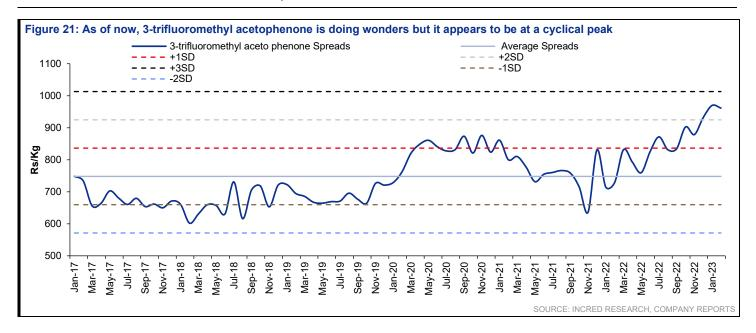


3-trifluoromethyl acetophenone is doing fine as of now but global headwinds are apparent▶

3-trifluoromethyl acetophenone is a chemical compound with a variety of potential uses. Here are some examples:

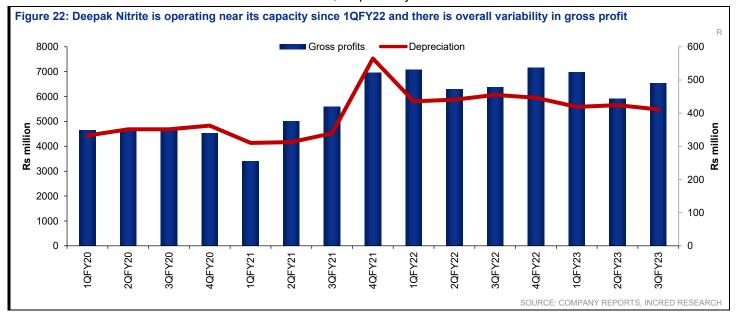
- Pharmaceutical intermediate: 3-trifluoromethyl aceto phenone can be used as an intermediate in the synthesis of various pharmaceuticals including antifungal and antibacterial agents.
- 2. **Flavour and fragrance ingredient:** This compound has a unique aroma and can be used as an ingredient in perfumes and flavourings.
- 3. **Research chemical:** 3-trifluoromethyl aceto phenone can be used as a research chemical in the development of new drugs and other chemicals.
- Building block for organic synthesis: This compound can be used as a building block in the synthesis of other organic compounds such as heterocyclic compounds and amino acids.
- 5. **Starting material for agrochemicals:** 3-trifluoromethyl aceto phenone can be used as a starting material for the synthesis of various agrochemicals, including herbicides and insecticides.





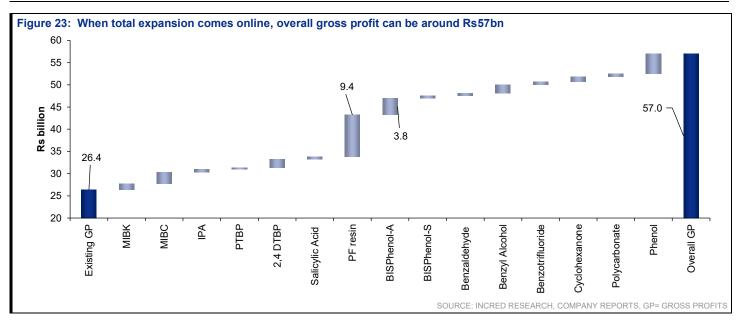
Overall gross profit of DNL when all products come online can be ~Rs57bn and EPS at Rs135

Assuming an average spread scenario, the gross profit after all likely expansion projects, can be Rs34bn. Over the last 10 quarters, Deepak Nitrite has been operating near its capacity and its gross profit per quarter has varied between Rs 7bn to Rs5.9bn. The average and variability in gross profit has been at Rs6.6bn and Rs0.45bn, respectively.

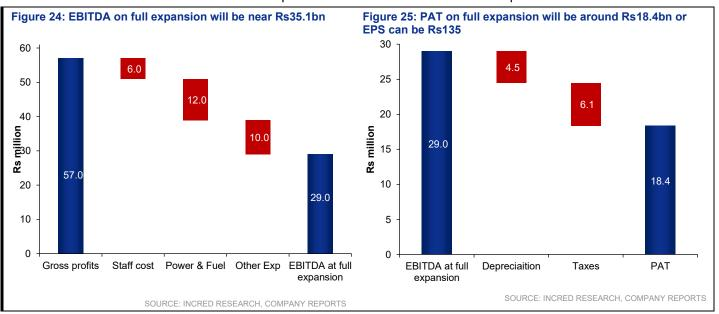


Assuming average gross profits from expansion projects, the overall gross profit from the expansions can be ~Rs57bn, which is approximately 2x current gross profit.



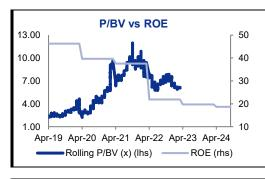


- Current gross block of the company is around Rs27bn.
- 2. However, to expand its capacity, the company needs to incur capex of around Rs40-45bn over the next few years.
- 3. The overall gross block, when full expansion comes online, can be in the range of Rs70bn, which can generate a gross profit of Rs60bn.
- 4. Natural Consumer Price Index or CPI inflation (5%) as well as addition of staff can increase staff cost by 1.7x or 1.7x*3.3= Rs6bn when all expansions come online.
- 5. Given the production volume will increase by 150%, one can expect power and fuel cost to become at least 2x= Rs12bn.
- Other expenses are also a function of volume but there will be operational leverage, which will work in the company's favour. Still, we believe other expenses to be around Rs10bn on full expansion.





BY THE NUMBERS





(Rs mn)	Mar-21A	Mar-22A	Mar-23F	Mar-24F	Mar-25F
Total Net Revenues	43,598	68,022	75,595	81,010	92,170
Gross Profit	20,955	26,878	22,679	24,303	27,651
Operating EBITDA	12,470	16,036	12,799	13,796	15,478
Depreciation And Amortisation	(1,526)	(1,777)	(1,790)	(1,896)	(2,038)
Operating EBIT	10,944	14,259	11,009	11,900	13,440
Financial Income/(Expense)	(742)	(340)	(399)	(319)	(359)
Pretax Income/(Loss) from Assoc.					
Non-Operating Income/(Expense)	215	426	215	215	215
Profit Before Tax (pre-EI)	10,417	14,345	10,825	11,796	13,297
Exceptional Items					
Pre-tax Profit	10,417	14,345	10,825	11,796	13,297
Taxation	(2,659)	(3,678)	(2,728)	(2,973)	(3,351)
Exceptional Income - post-tax					
Profit After Tax	7,758	10,666	8,097	8,823	9,946
Minority Interests					
Preferred Dividends					
FX Gain/(Loss) - post tax					
Other Adjustments - post-tax					
Net Profit	7,758	10,666	8,097	8,823	9,946
Recurring Net Profit	7,758	10,666	8,097	8,823	9,946
Fully Diluted Recurring Net Profit	7,758	10,666	8,097	8,823	9,946

Cash Flow					
(Rs mn)	Mar-21A	Mar-22A	Mar-23F	Mar-24F	Mar-25F
EBITDA	12,470	16,036	12,799	13,796	15,478
Cash Flow from Invt. & Assoc.					
Change In Working Capital	(441)	(11,712)	(1,146)	(943)	(1,943)
(Incr)/Decr in Total Provisions					
Other Non-Cash (Income)/Expense	111	(89)			
Other Operating Cashflow	957	810	399	319	359
Net Interest (Paid)/Received	(742)	(340)	(399)	(319)	(359)
Tax Paid	(2,365)	3,535	(2,728)	(2,973)	(3,351)
Cashflow From Operations	9,990	8,238	8,925	9,880	10,184
Capex	(2,096)	(1,868)	(9,500)	(8,500)	(8,500)
Disposals Of FAs/subsidiaries	10	7			
Acq. Of Subsidiaries/investments	(1,854)	(2,401)			
Other Investing Cashflow	(21)	22			
Cash Flow From Investing	(3,962)	(4,241)	(9,500)	(8,500)	(8,500)
Debt Raised/(repaid)	(5,217)	(2,812)	1,977	(500)	
Proceeds From Issue Of Shares					
Shares Repurchased					
Dividends Paid	(4)	(750)	(800)	(800)	(800)
Preferred Dividends					
Other Financing Cashflow	(741)	(296)			
Cash Flow From Financing	(5,961)	(3,858)	1,177	(1,300)	(800)
Total Cash Generated	68	140	603	80	885
Free Cashflow To Equity	812	1,186	1,403	880	1,685
Free Cashflow To Firm	6,771	4,338	(176)	1,699	2,043

SOURCE: INCRED RESEARCH, COMPANY REPORTS



BY THE NUMBERS...cont'd

Balance Sheet					
(Rs mn)	Mar-21A	Mar-22A	Mar-23F	Mar-24F	Mar-25F
Total Cash And Equivalents	2,202	4,786	4,635	4,611	5,352
Total Debtors	7,563	11,291	12,427	13,317	15,151
Inventories	3,827	5,846	7,249	7,768	8,838
Total Other Current Assets	1,175	1,183	1,183	1,183	1,183
Total Current Assets	14,767	23,105	25,493	26,879	30,524
Fixed Assets	20,596	20,857	28,703	35,307	41,769
Total Investments	25	22	22	22	22
Intangible Assets					
Total Other Non-Current Assets	214	321	321	321	321
Total Non-current Assets	20,836	21,200	29,046	35,650	42,112
Short-term Debt	31	1,132	2,484	2,484	2,484
Current Portion of Long-Term Debt					
Total Creditors	4,367	5,117	6,510	6,977	7,938
Other Current Liabilities	1,136	1,220	1,220	1,220	1,220
Total Current Liabilities	5,535	7,469	10,215	10,681	11,642
Total Long-term Debt	5,240	1,875	2,500	2,000	2,000
Hybrid Debt - Debt Component					
Total Other Non-Current Liabilities	111	129	129	129	129
Total Non-current Liabilities	5,352	2,004	2,629	2,129	2,129
Total Provisions	1,250	1,447	1,015	1,015	1,015
Total Liabilities	12,137	10,920	13,858	13,824	14,785
Shareholders Equity	23,467	33,384	40,681	48,705	57,851
Minority Interests		<u> </u>			
Total Equity	23,467	33,384	40,681	48,705	57,851

Key Ratios					
	Mar-21A	Mar-22A	Mar-23F	Mar-24F	Mar-25F
Revenue Growth	3.1%	56.0%	11.1%	7.2%	13.8%
Operating EBITDA Growth	21.6%	28.6%	(20.2%)	7.8%	12.2%
Operating EBITDA Margin	28.6%	23.6%	16.9%	17.0%	16.8%
Net Cash Per Share (Rs)	(22.50)	13.04	(2.56)	0.93	6.36
BVPS (Rs)	172.04	244.75	298.25	357.07	424.12
Gross Interest Cover	14.75	41.89	27.61	37.33	37.47
Effective Tax Rate	25.5%	25.6%	25.2%	25.2%	25.2%
Net Dividend Payout Ratio	11.6%	10.7%	9.9%	9.1%	8.0%
Accounts Receivables Days	57.31	50.58	57.26	57.99	56.37
Inventory Days	62.64	42.90	45.16	48.33	46.97
Accounts Payables Days	64.56	42.07	40.10	43.40	42.19
ROIC (%)	30.5%	38.0%	24.8%	21.1%	20.2%
ROCE (%)	38.7%	42.3%	26.2%	23.7%	23.0%
Return On Average Assets	24.6%	27.3%	17.0%	15.5%	15.1%

Key Drivers					
	Mar-21A	Mar-22A	Mar-23F	Mar-24F	Mar-25F
Outstanding Orderbook	N/A	N/A	N/A	N/A	N/A
Order Book Depletion	N/A	N/A	N/A	N/A	N/A
(Please link your key drivers and assumptions from EFA Sheet here) - Delete this line once done	N/A	N/A	N/A	N/A	N/A

SOURCE: INCRED RESEARCH, COMPANY REPORTS



Chemicals - Overall | India Deepak Nitrite Ltd | March 23, 2023

DISCLAIMER

This report (including the views and opinions expressed therein, and the information comprised therein) has been prepared by Incred Research Services Private Ltd.(formerly known as Earnest Innovation Partners Private Limited) (hereinafter referred to as "IRSPL"). IRSPL is registered with SEBI as a Research Analyst vide Registration No. INH000011024. Pursuant to a trademark agreement, IRSPL has adopted "Incred Equities" as its trademark for use in this report.

The term "IRSPL" shall, unless the context otherwise requires, mean IRSPL and its affiliates, subsidiaries and related companies. This report is not directed or intended for distribution to or use by any person or entity resident in a state, country or any jurisdiction, where such distribution, publication, availability or use would be contrary to law, regulation or which would subject IRSPL and its affiliates/group companies to registration or licensing requirements within such jurisdictions.

This report is being supplied to you strictly on the basis that it will remain confidential. No part of this report may be (i) copied, photocopied, duplicated, stored or reproduced in any form by any means; or (ii) redistributed or passed on, directly or indirectly, to any other person in whole or in part, for any purpose without the prior written consent of IRSPL.

The information contained in this report is prepared from data believed to be correct and reliable at the time of issue of this report.

IRSPL is not required to issue regular reports on the subject matter of this report at any frequency and it may cease to do so or change the periodicity of reports at any time. IRSPL is not under any obligation to update this report in the event of a material change to the information contained in this report. IRSPL has not any and will not accept any, obligation to (i) check or ensure that the contents of this report remain current, reliable or relevant; (ii) ensure that the content of this report constitutes all the information a prospective investor may require; (iii) ensure the adequacy, accuracy, completeness, reliability or fairness of any views, opinions and information, and accordingly, IRSPL and its affiliates/group companies (and their respective directors, associates, connected persons and/or employees) shall not be liable in any manner whatsoever for any consequences (including but not limited to any direct, indirect or consequential losses, loss of profits and damages) of any reliance thereon or usage thereof.

Unless otherwise specified, this report is based upon reasonable sources. Such sources will, unless otherwise specified, for market data, be market data and prices available from the main stock exchange or market where the relevant security is listed, or, where appropriate, any other market. Information on the accounts and business of company(ies) will generally be based on published statements of the company(ies), information disseminated by regulatory information services, other publicly available information and information resulting from our research. Whilst every effort is made to ensure that statements of facts made in this report are accurate, all estimates, projections, forecasts, expressions of opinion and other subjective judgments contained in this report are based on assumptions considered to be reasonable as of the date of the document in which they are contained and must not be construed as a representation that the matters referred to therein will occur. Past performance is not a reliable indicator of future performance. The value of investments may go down as well as up and those investing may, depending on the investments in question, lose more than the initial investment. No report shall constitute an offer or an invitation by or on behalf of IRSPL and its affiliates/group companies to any person to buy or sell any investments.

The opinions expressed are based on information which are believed to be accurate and complete and obtained through reliable public or other non-confidential sources at the time made. (Information barriers and other arrangements may be established where necessary to prevent conflicts of interests arising. However, the analyst(s) may receive compensation that is based on his/their coverage of company(ies) in the performance of his/their duties or the performance of his/their recommendations. In reviewing this report, an investor should be aware that any or all of the foregoing, among other things, may give rise to real or potential conflicts of interest. Additional information is, subject to the duties of confidentiality, available on request. The report is not a "prospectus" as defined under Indian Law, including the Companies Act, 2013, and is not, and shall not be, approved by, or filed or registered with, any Indian regulator, including any Registrar of Companies in India, SEBI, any Indian stock exchange, or the Reserve Bank of India. No offer, or invitation to offer, or solicitation of subscription with respect to any such securities listed or proposed to be listed in India is being made, or intended to be made, to the public, or to any member or section of the public in India, through or pursuant to this report.

The research analysts, strategists or economists principally responsible for the preparation of this research report are segregated from the other activities of IRSPL. Information barriers and other arrangements have been established, as required, to prevent any conflicts of interests.

The research analysts, strategists or economists principally responsible for the preparation of this research report are segregated from the other activities of IRSPL. Information barriers and other arrangements have been established, as required, to prevent any conflicts of interests.

IRSPL may have issued other reports (based on technical analysis, event specific, short term views etc.) that are inconsistent with and reach different conclusion from the information presented in this report.

Holding of Analysts/Relatives of Analysts, IRSPL and Associates of IRSPL in the covered securities, as on the date of publishing of this report



Chemicals - Overall | India Deepak Nitrite Ltd | March 23, 2023

	Analyst/ Relative	Entity/ Associates
any financial interests in the company covered in this report (subject company) and nature of such financial interest	NO	NO
actual/beneficial ownership of 1% or more in securities of the subject company at the end of the month immediately preceding the date of publication of the research report or date of the public appearance;	NO	NO
any other material conflict of interest at the time of publication of the research report or at the time of public appearance	NO	NO
received any compensation from the subject company in the past twelve months for investment banking or merchant banking or brokerage services or investment advisory or depository or distribution from the subject company in the last twelve months for products/services other than investment banking or merchant banking or broker- age services or investment advisory or depository or distribution from the subject company in the last twelve months	NO	NO
managed or co-managed public offering of securities for the subject company in the last twelve months	NO	NO
received any compensation or other benefits from the subject company or third party in connection with the research report	NO	NO
served as an officer, director or employee of the subject company	NO	NO
been engaged in market making activity for the subject company	NO	NO

Analyst declaration

- The analyst responsible for the production of this report hereby certifies that the views expressed herein accurately and exclusively reflect his
 or her personal views and opinions about any and all of the issuers or securities analysed in this report and were prepared independently and
 autonomously in an unbiased manner.
- No part of the compensation of the analyst(s) was, is, or will be directly or indirectly related to the inclusion of specific recommendations(s) or view(s) in this report or based any specific investment banking transaction.
- The analyst(s) has(have) not had any serious disciplinary action taken against him/her(them).
- The analyst, strategist, or economist does not have any material conflict of interest at the time of publication of this report.
- The analyst(s) has(have) received compensation based upon various factors, including quality, accuracy and value of research, overall firm performance, client feedback and competitive factors.

IRSPL and/or its affiliates and/or its Directors/employees may own or have positions in securities of the company(ies) covered in this report or any securities related thereto and may from time to time add to or dispose of, or may be materially interested in, any such securities.

IRSPL and/or its affiliates and/or its Directors/employees may do and seek to do business with the company(ies) covered in this research report and may from time to time (a) buy/sell the securities covered in this report, from time to time and/or (b) act as market maker or have assumed an underwriting commitment in securities of such company(ies), and/or (c) may sell them to or buy them from customers on a principal basis and/or (d) may also perform or seek to perform significant investment banking, advisory, underwriting or placement services for or relating to such company(ies) and/or (e) solicit such investment, advisory or other services from any entity mentioned in thisreport and/or (f) act as a lender/borrower to such company and may earn brokerage or other compensation. However, Analysts are forbidden to acquire, on their own account or hold securities (physical or uncertificated, including derivatives) of companies in respect of which they are compiling and producing financial recommendations or in the result of which they play a key part.