

Chemicals - Overall | India | January 31, 2022

## InCred Equities

India

#### REDUCE (previously HOLD)

Consensus ratings*: B	uy 26	Hold 3	Sell 1
Current price:			Rs790
Target price:			Rs754
Previous target:			Rs831
Up/downside:			-4.6%
InCred Research / Cons	ensus	:	-18.3%
Reuters:		ι	JPLL.NS
Bloomberg:			UPLL IN
Market cap:		USS	\$8,045m
		Rs60	03,698m
Average daily turnover:		US	S\$27.6m
		Rs	2071.0m
Current shares o/s:			765.0m
Free float: *Source: Bloomberg			72.2%



3.7

Government Pension Fund Global

## **UPL Limited**

### Downgrade to REDUCE

- Most of the self-manufactured agrochemicals of UPL are either facing stagnation or regulatory problems.
- Weather, currency and supply chain risks are part of the business risks of UPL (company has no control over them) which makes its earnings volatile.
- Given the aging product profile and volatile earnings, we value UPL at a 20% discount to 16.2x long-term mean. Downgrade to REDUCE with TP of Rs754.

#### Multiple headwinds on the product side

UPL is facing multiple headwinds on the product side. While gog performance is a matter of near-term hits and misses, over the long term we don't see sustained growth for the company. We have covered country dynamics of UPL in our initiation report and subsequent reports (Link1 Link2) and hence, this report is all about product composition of UPL. Our analysis of the products manufactured by UPL paints a grim picture. In fungicides, UPL's success was driven by dithiocarbamate fungicides (mainly mancozeb) which, given regulatory headwinds, appears to be peaking. Any generic manufacturer of herbicides is at a disadvantage because of the lack of seed that goes along with it, and the same is applicable to UPL. An analysis of the herbicide portfolio (self-manufactured) indicates that there are only two bright sports 2,4-D and glufosinate, although being commodity by nature they also face high pricing volatility. Insecticide portfolio (selfmanufactured) also doesn't paint any good picture - UPL's diamides presence is negligible. It is mainly present in organophosphates and pyrethroids which are facing regulatory pressure as well as stagnancy. The potential biologicals launch by Arysta can be the only bright spot but as of now, the single biological fermentation product (thiocyclam) it makes witnessed sales declining by a 2.6% CAGR over last five years.

#### Near-term earnings can also be volatile

Weather, currency, regulatory and supply chain risks are some of the near-term risks that are ingrained in the business model of UPL. The growth differential between UPL Corp and UPL India can also create increased or decreased minority interest % from overall PAT.

#### We value UPL at 13x FY24F EPS and downgrade it to REDUCE

Given the aging product profile and volatile earnings, we value UPL at a 20% discount to its long-term mean of 16x. We value the stock at 13x FY24F EPS and downgrade our rating on it to REDUCE (from HOLD earlier) with a target price of Rs754.

Analyst(s)



Satish KUMAR T (91) 22 4161 1562 E satish.kumar@incredcapital.com Shaily RUPARELIA T (91) 22 4161 1556 E shaily.ruparelia@incredcapital.com

Financial Summary	Mar-20A	Mar-21A	Mar-22F	Mar-23F	Mar-24F
Revenue (Rsm)	357,600	386,940	429,984	470,729	523,135
Operating EBITDA (Rsm)	70,980	86,390	92,463	98,657	110,149
Net Profit (Rsm)	17,760	29,130	33,011	36,220	42,529
Core EPS (Rs)	32.8	47.9	49.4	53.6	61.9
Core EPS Growth	14.0%	46.1%	3.2%	8.5%	15.4%
FD Core P/E (x)	34.04	20.75	18.31	16.69	14.21
DPS (Rs)	6.0	10.0	11.3	12.4	14.6
Dividend Yield	0.76%	1.27%	1.43%	1.57%	1.85%
EV/EBITDA (x)	12.51	9.96	9.20	8.33	7.17
P/FCFE (x)	18.74	99.11	37.53	10.16	8.96
Net Gearing	97.6%	77.0%	59.8%	40.7%	24.0%
P/BV (x)	3.14	2.89	2.51	2.19	1.90
ROE	16.2%	21.4%	19.4%	17.9%	17.7%
% Change In Core EPS Estimates			3.62%	3.72%	3.63%
InCred Research/Consensus EPS (x)			0.97	0.87	0.86

SOURCES: INCRED RESEARCH, COMPANY REPORTS

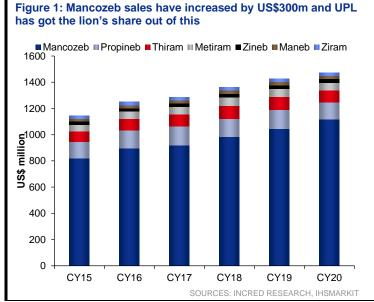


### Downgrade to REDUCE

Mounting headwinds in Mancozeb, soft prices of glufosinate and rising raw material cost pressure makes us believe that consensus earnings are at risk. We downgrade UPL to REDUCE with a year-ending Mar 2023F target price of Rs754/share.

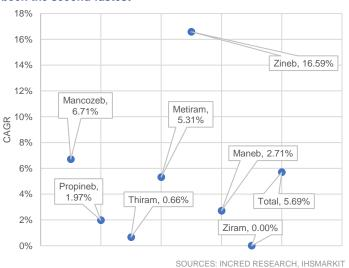
#### UPL- In fungicides, mancozeb has hit its peak

The success of UPL in past few years has been driven by mancozeb technical and formulation sales. The emergence of Asian rust disease on soybean and the need for a multi-site fungicide led to the success of mancozeb in Brazil. Since then, various manufacturers have tried multiple things like mixing strobilurin, SBI – triazole group of fungicides with di thiocarbamates. Bayer has done this, and the same goes with UPL and others. However, the difference is that Bayer manufactures strobilurin, but UPL and others acquire it from Bayer and other manufacturers.



#### Di thiocarbamates led to UPL's success in past few years>

Figure 2: Among all di thiocarbamates, mancozeb's growth has been the second-fastest



## However, now mancozeb is coming under increased regulatory action ➤

We are not medical practitioners who can take a definitive call on the toxicity of mancozeb, but it is sufficient to say that regulatory action on these issues can throttle the growth of this molecule. There are many groups who argue that it is proven to be cancerous, but it is still in use. We are listing research papers below that have arguments on both sides:

- 1. <u>Factcheck (Mostly False: "The pesticide mancozeb is a relatively harmless</u> <u>substance" – eufactcheck.eu</u>)
- 2. <u>Scandinavian Journal of Work, Environment & Health Indicators of</u> mancozeb exposure in relation to thyroid cancer and neural tube... (sjweh.fi)
- 3. <u>Transplacental Carcinogenic Potential of the Carbamate Fungicide Mancozeb</u> (researchgate.net)
- 4. Federal Register :: Mancozeb; Pesticide Tolerances
- 5. Mancozeb OEHHA (ca.gov)
- 6. <u>Occupational Exposure to Pesticides With Occupational Sun Exposure</u> <u>Increases the Risk for Cutaneous Melanoma</u>.
- 7. <u>mancozeb.pdf (ppqs.gov.in)</u>

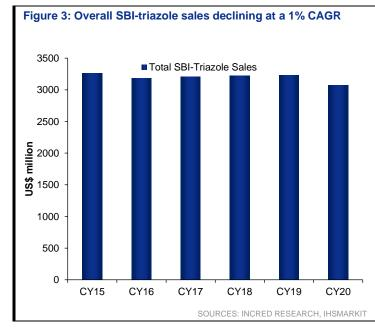


## In future, mancozeb may not banned but at best it will become a mixture partner with strobilurin and SDHI fungicides >

As stated earlier, we cannot take a definitive call on whether mancozeb will be banned, but at least we are sure that it will at best become a mixture partner. This limits its sales growth potential. Even UPL is launching various strobilurins with dithiocarbamate as a mixture partner. UPL has launched azoxystrobin+ trifloxystrobin + mancozeb to be applied on soybean. Other combinations are also being launched by the company.

#### UPL is trying out mancozeb as a mixture partner with SBItriazole as well, although SBI-triazole global sales itself are declining ➤

- Azur Top 325 SC azoxystrobin (strobilurin) / difenoconazole (triazole).
- Fortix- fluoxastrobin (dihydrodioxazine) 167 g/litre / flutriafol (triazole) 218g/litre.



over CY15-20, individual chemical sales performance is much worse 2% Difenoconazole, 1% Myclobutanil, 1% 1% Epoxiconazole, -1% 0% Cyproconazole, -1% Metconazole, -1% Propiconazole, -2% -3% Hexaconazole Tebuconazole, -3% -4% -4% Global growth SOURCES: INCRED RESEARCH, IHSMARKIT

Figure 4: While overall sales have been declining at -1% CAGR

## Summary of all classes of fungicides manufactured by UPL indicates its overdependence on mancozeb ➤

Fungicides	Comments
Benzimidazole	Declining global sales at a 2.2% CAGR.
Multisite - dithiocarbamate	Last nine years' sales have been growing at a 3.5% CAGR, primarily driven by mancozeb.
Multisite - inorganic	Anaemic sales growth at a 1% CAGR. UPL sells age-old fungicides like copper
Multisite - phthalimide	Declining class. UPL makes captan and chlorothalonil. Last five years' sales of captan are declining at the rate of 2% and that of chlorothalonil at a 3% CAGR.
Phenylamide	Sales are stagnant since the last decade or so. UPL makes metalalxyl which is used as a mixture partner with mancozeb. On its own, metalalxyl is also a stagnant chemical with annual global sales increasing only at a 1% CAGR over last fiveyears.
SBI - other azoles	Again, a stagnant chemical class with sales growing only at a 0.4% CAGR over last five years.
SBI - triazole	Declining chemical class with sales declining at 1.2% CAGR over CY15-20. UPL makes almost all chemicals of this class such as hexaconazole, tebuconazole and triadimefon, sales of which are declining at 4%, 3% and growing at 1%, respectively. Ipconazole and myclobutanil are relatively small molecules, but they are growing at 6% and 1% CAGR, respectively.
Strobilurin	One of the fastest-growing fungicide class, but UPL's presence in it is limited to fluoxastrobin.
Succinate dehydrogenase inhibitor	This chemical class appears to be the future of fungicides. It is growing at a 7% CAGR over last five years. UPL's presence is limited to carboxin, which is a relatively small molecule, and its sales are declining at a 10% CAGR. SOURCES: INCRED RESEARCH, IHSMARK



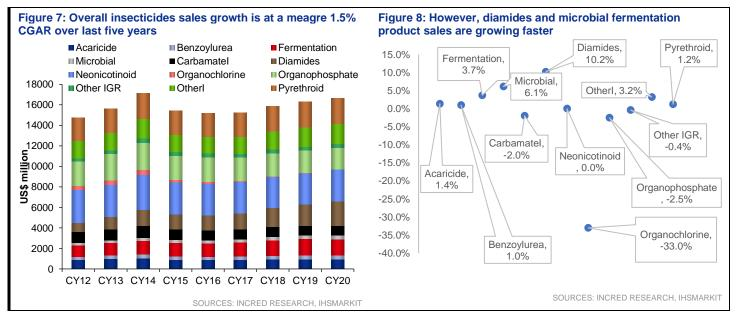
## An analysis of individual fungicides also shows the overdependence on mancozeb ➤

Name	Growth	Class	Comments
Carboxin	-10%	Succinate dehydrogenase inhibitor	This chemical class is one the most successful agrochemicals in the near term . However, the chemical manufactured by UPL is declining in this segment as well
Fluoxastrobin	-3%	Strobilurin	Fluoxastrobin is not used as widely as other strobilurins like azoxystrobin and trifloxystrobin.
Ipconazole	6%	SBI - Triazole	
Tetraconazole	2%	SBI - Triazole	
Myclobutanil	1%	SBI - Triazole	We have written enough on it in the sector segment. This is a declining segment and the best
Triadimefon	1%	SBI - Triazole	case for SBI triazoles could be their use as a mixture partner for strobilurins.
Tebuconazole	-3%	SBI - Triazole	
Hexaconazole	-4%	SBI - Triazole	
Triflumizole	1%	SBI - Other azoles	
Tricyclazole	-2%	SBI - Other azoles	This chemical can also be used as a mixture partner with other strobilurins or even with SDHI.
Etridiazole	-11%	SBI - Other azoles	
Metalaxyl	1%	Phenylamide	Metalalxyl, on its own, is rarely used. It is normally used as a mixture partner with dithiocarbamate.
Cymoxanil	-4%	OtherF	
Captan	-2%	Multisite - Phthalimide	A declining class. UPL makes captan and chlorothalonil. Last five years' sales of captan are
Chlorothalonil	-3%	Multisite - Phthalimide	declining at the rate of 2% CAGR and chlorothalonil at a 3% CAGR.
Copper Fungicides	1%	Multisite - Inorganic	These are age-old fungicides.
Fentin	-9%	Multisite - Inorganic	These are age-old fullylides.
Mancozeb	6%	Multisite - Dithiocarbamate	Dithiocarbamate have witnessed success in the recent past. To counter Asian rust, Brazilian
Maneb	3%	Multisite - Dithiocarbamate	soybean farmers have resorted to multi-site fungicides.
Thiophanate	1%	Benzimidazole	Carbendazim sales decreased by an estimated 6.0% to US\$156m in 2020 partly due to lower
Carbendazim	-7%	Benzimidazole	planted area of around 2% and pricing decline of around 10%.
			SOURCES: INCRED RESEARCH, COMPANY REPORT

## UPL- Insecticides portfolio weak but Arysta biological portfolio can be a saving grace

The insecticides portfolio of UPL is also quite weak and it depends upon acaricides, organophosphates and neonicotinoid. These three groups are also on a declining trend. Arysta gives UPL some foothold in biologicals but as of now, the only biological fermentation product it has is thiocyclam whose sales have not been going anywhere since last five years.

## Global sales of insecticides grew at a 1.5% CAGR over CY15-20 but some classes of chemicals are growing much faster >



## While UPL sells multiple formulations its manufacturing capability is limited to a few insecticides class **>**

UPL manufactures acaricides, benzoylurea, biological - fermentation product, carbamate, neonicotinoid, organophosphate and pyrethroids. Apart from biological fermentation products, all are class of chemicals are either facing stagnancy or witnessing a decline in global sales. The option for growth in this



segment is to wait till the innovator product goes off-patent or to keep buying materials to mix with self-manufactured chemicals and sell them as formulations.

Class of Fungicides	Name of Chemicals manufactured by UPL	Comments
Acaricide	Amitraz, Azocyclotin, Bifenazate, Propargite	
Benzoylurea	Diflubenzuron	As a result of this mode of action, the products are primarily active following ingestion and as such have a minimal effect on predatory insects. This characteristic has promoted their inclusion in IPM programmes. However, their lack of a quick kill has restricted the commercial success of the group, with the products most often used in conjunction with a conventional insecticide for both immediate and longer-term insect control.
Biological - Fermentation Product	Thiocyclam	It's a new class of chemicals which is witnessing growth. Through Arysta, UPL has a presence in this area, although current product in portfolio is declining at a 2.6% CAGR over last five years.
Carbamate	Carbofuran	
Neonicotinoid	Imidacloprid, Clothianidin	This class of chemicals is stagnant for last nine years.
Organophosphate	Acephate, Chlorpyrifos, Dichlorvos, Monocrotophos, Omethoate, Phorate, Prothiofos,Terbufos	The organophosphates act by an inhibition of cholinesterase; as a result, acetylcholine accumulates, causing overexcitation of the nervous system, leading to inhibition of respiration. The toxicity of the agrochemicals is high which leaves the room open for regulatory action.
Pyrethroid	Bifenthrin, Cypermethrin,Lambda- cyhalothrin,Permethrin	A fading class of chemicals. It's a good chemical against fall army worm but these days diamides are doing a much better job.
		SOURCES: INCRED RESEARCH, IHSMARKI

# Organohosphate, one of the important class of insecticides for UPL, is facing regulatory action in the EU, US, Latin America as well as Asia ➤

#### Chlorpyrifos

- 1. In 2019, Canadian Pest Management Regulatory Agency (PMRA) proposed the cancellation of most uses of the ai (agrochemical intermediary).
- 2. In 2019, Australian Pesticides and Veterinary Medicines Authority (APVMA) finalized its decision to cancel the registration of 27 products containing the ai.
- 3. In Jan 2020, EU Commission announced that use of the insecticides, chlorpyrifos and chlorpyrifos-methyl, be phased out in the EU.
- 4. In Feb 2020, Corteva Agriscience announced it will phase out the production of the insecticide, chlorpyrifos, in 2020.
- 5. The company calls it a strategic business decision as demand for the active ingredient has declined significantly" over the last two decades, particularly in the US. Chlorpyrifos is licensed for use on more than 50 crops, including almonds, apples, citrus, and grapes. The EPA estimates that US farmers use some 5m pounds (2.26m kg) per year of the insecticide.
- 6. In May 2020, Thailand announced its ban on the use of the insecticide, chlorpyrifos, effective 1 Jun 2020. The ban is also on the production, use, import and export of the two active ingredients. Farmers were advised to return any stocks lying with them within 90 days from 1 Jun 2020.
- 7. In Aug 2020, Turkey issued phase-out dates for 16 pesticide active ingredients including chlorpyrifos-ethyl.
- 8. The Canadian PMRA decided in 2021 to cancel the use of chlorpyrifos, citing failure by registrants to furnish it with data for updating a human health risk assessment.
- 9. Argentina announced in 2021 that it will phase out the production, import, sale and use of chlorpyrifos.

#### Acephate

- 1. In 2017, agrochemical suppliers in Brazil were to follow new procedures for the commercialization of acephate.
- 2. In Apr 2020, Canadian Pest Management Regulatory Agency (PMRA) finalized its decision to restrict the use of acephate due to concerns over risks to human health and the environment. The agency proposed several restrictions in 2016 and issued an updated environmental risk assessment last year.



- 3. In May 2020, India's Ministry of Agriculture proposed to ban 27 pesticides, including the ai. The government received representations from various pesticide associations and companies asking it to allow their manufacture for export purposes which was subsequently agreed in Jun 2020.
- 4. In Jul 2020, Vietnam announced its ban on the use of 41 insecticidal active ingredients including acephate.

#### Dimethoate

- 1. In 2019, EU Commission voted through a ban with member states to withdraw approvals of dimethoate-based products by 31 Dec 2019. There will be an end for use of existing stocks for use on cherries on 30 Sep. Grace periods for use of existing stocks on other crops have to end by 30 Jun 2020.
- 2. This was followed by the Brazilian integrated citrus production (PIC) list committee issuing a restriction on the use of dimethoate on citrus fruit considering the EU prohibition on the import of goods with the presence of the ai from 30 Jul 2020.
- 3. In May 2020, France extended the ban on the import of fresh cherry treated with dimethoate till Apr 2021. The measure was adopted on 8 Apr.

#### Profenophos

1. In May 2020, India's Ministry of Agriculture proposed to ban 27 pesticides, including the ai. The government received representations from various pesticide associations and companies asking it to allow their manufacture for export purposes which was subsequently agreed in Jun 2020.

## Even pyrethroids are facing certain regulatory action in various part of the world >

Apart from stagnancy, pyrethroids are also facing certain regulatory action in various parts of the world.

#### Alphacypermethrin

The European Commission instructed EU member states in 2021 to withdraw product approval for alphacypermethrin by 7 Dec. Any grace periods granted to use existing stocks have to expire by 7 Dec 2022.

#### **Bifenthrin**

- 1. The European Commission confirmed in 2018 that outdoor agrochemical use must end in 2019, and that use of bifenthrin will then only be permitted in greenhouses with a permanent structure.
- 2. In Aug 2020, Turkey issued a ban on bifenthrin that started at the end of that month. Its production must end on 15 Oct 2020, it said.

#### Cypermethrin

The European Commission proposed in 2021 that cypermethrin be subject to restrictions on outdoor spray applications as a condition of the renewal of its EU approval. The measure is needed to protect non-target organisms, in particular aquatic organisms and bees. The active ingredient would also be designated as a candidate for substitution, which requires EU member states to consider safer alternatives before approving products. Cypermethrin's new EU approval period has a proposed start date of 1 Feb 2022.

#### Deltamethrin

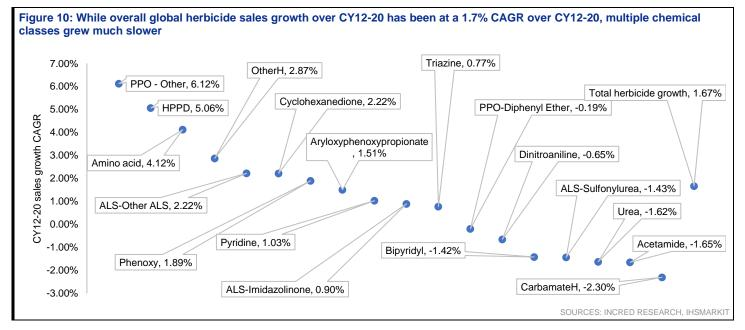
It's on the continuous watch list of European agencies. While it's difficult to take a call on the result of this action, it remains a headwind for the chemical.



#### UPL not present in high-growth herbicide class

Herbicides are sold in conjunction with herbicide-tolerant seeds. If a company doesn't have herbicide-tolerant seed of its own, then it's at the mercy of the innovator of the seed. Structurally, companies like UPL will always remain at the mercy of Bayer, Syngenta, and DuPont for relevant seed development. Companies like UPL don't invest much in herbicide R&D because it's useless unless they develop the capability to make relevant tolerant seed as well. In a nutshell, all the cards in herbicides are held by big agrochemical companies.

#### Overall, herbicides grew at a 1.7% CAGR over CY12-18≫



# UPL's manufacturing presence is limited in herbicides to a few chemical classes and most of them are showing unimpressive performance ➤

Figure 11:		
Chemical Class	Chemicals	Comments
ALS-Other ALS	Flucarbazone	Arysta is the innovator of this chemical. It is used on cereals , maize and soybean. Declining molecule as its sales fell at a 3% CAGR over CY15-20.
ALS-Sulfonylurea	Metsulfuron, Pyrazosulfuron, Sulfosulfuron, Triasulfuron	ALS-sulfonylurea as a chemical class is also stagnant. Sales growth is nil over last five years. Metsulfuron is now banned in China.
Amino acid	Glufosinate	The chemical is facing pricing pressure. Bayer is the innovator and is launching resistant seeds which is sold as a bundled product with glufosinate.
Aryloxyphenoxypropionate	Clodinafop, Quizalofop	Clodinafop approval in the EU will expire on 30 Apr 2022. For quizalofop, the EU approval expiry date is 30 Nov 2022 - quizalofop-P-ethyl and quizalofop-P-tefuryl.
Bipyridyl	Paraquat	Last five years' growth of paraquat is -3.15% CAGR. It is also facing regulatory pressure in many parts of the world including China.
Carbamate Herbicides	Asulam, Desmedipham	Stagnant segment since last five years.
Cyclohexanedione	Clethodim, Tralkoxydim	Marginal growth is witnessed in this segment. Clethodim facility was established by UPL in 2020. This molecule is set for registration expiry in May 2023 in the EU.
Dinitroaniline	Oryzalin, Trifluralin	No growth to speak about. Oryzalin sales declining at a 4.1% CAGR and trifluralin at a1% CAGR over last five years.
Other Herbicides	Amicarbazone, Dichlobenil, Endothal, Ethofumesate, Propanil	Arysta is the innovator of amicarbazone. Its sales are growing at a1.5% CAGR over last five years Propanil sales growing at a 7% CAGR over last five years
Phenoxy	2,4-D	As a segment, phenoxy herbicides are growing impressively at a 5% CAGR over last five years. 2,4 D growth is even more impressive at a 8% CAGR. However, recent phenol price volatility has hit margins.
PPO-Diphenyl Ether	Acifluorfen	Acifluorfen is a dying herbicide. Sales stood at only US\$19m in CY20 - declining at a 8% CAGR over last five years.
Pyridine	Fluroxypyr	Fluroxypyr is a pyridine-based herbicide which is stagnant over last five years.
Triazine	Atrazine, Simazine	Atrazine and simazine are one of the oldest herbicides and still in use, but their growth is negligible.
Urea	Chlorotoluron, Isoproturon	Chlorotoluron is a dying herbicide. Sales in 2020 were at US\$74m, declining at a 5.6% CAGR over last five years. Isoproturon performance is even worse, declining at a10% CAGR over last five years.
		SOURCES: COMPANY REPORTS, INCRED RESEARCH

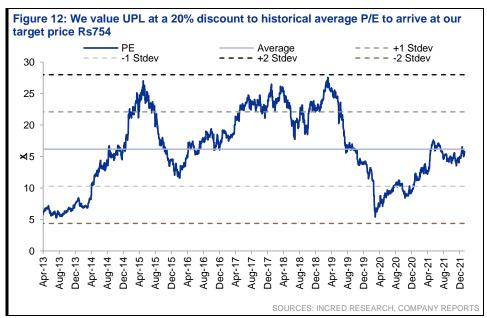


#### Glufosinate can benefit from the predicament of glyphosate, but Indian company UPL lacks the seed to go with glufosinate ➤

The increased regulatory and legal pressure on glyphosate is good news for glufosinate. However, as always, the key for selling any herbicide is the development of resistant seeds. UPL and other generic players have no advantage here. The margins on glufosinate are likely to keep coming down. Glufosinate-tolerant seeds are sold under Liberty ready brand by Bayer.

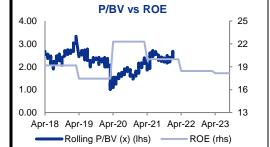
#### Earnings and valuation- P/E to derate

We expect UPL's EPS to grow at a 14% CAGR over FY22F-24F. Please note that apart from headwinds on the chemicals side, UPL also faces weather, country, and macro risks. In this scenario, we don't expect UPL to trade at more than 13-14x one-year forward EPS. We value the stock at 13x FY24F EPS to arrive at our target price of Rs754. We downgrade our rating on it to REDUCE (from HOLD earlier).





#### **BY THE NUMBERS**





#### Profit & Loss

(Rs mn)	Mar-20A	Mar-21A	Mar-22F	Mar-23F	Mar-24F
Total Net Revenues	357,600	386,940	429,984	470,729	523,135
Gross Profit	170,170	195,980	214,992	233,011	258,952
Operating EBITDA	70,980	86,390	92,463	98,657	110,149
Depreciation And Amortisation	(20,120)	(21,730)	(23,715)	(25,969)	(27,757)
Operating EBIT	50,860	64,660	68,748	72,688	82,392
Financial Income/(Expense)	(15,040)	(16,460)	(14,122)	(13,340)	(13,340)
Pretax Income/(Loss) from Assoc.	30	420	35	37	39
Non-Operating Income/(Expense)	1,070	2,580	2,580	2,580	2,580
Profit Before Tax (pre-El)	36,920	51,200	57,241	61,965	71,671
Exceptional Items	(9,280)	(8,970)	(6,000)	(6,000)	(6,000)
Pre-tax Profit	27,640	42,230	51,241	55,965	65,671
Taxation	(5,860)	(6,860)	(10,241)	(11,186)	(13,126)
Exceptional Income - post-tax					
Profit After Tax	21,780	35,370	41,000	44,780	52,545
Minority Interests	(4,020)	(6,240)	(7,989)	(8,560)	(10,015)
Preferred Dividends					
FX Gain/(Loss) - post tax					
Other Adjustments - post-tax					
Net Profit	17,760	29,130	33,011	36,220	42,529
Recurring Net Profit	25,073	36,643	37,812	41,021	47,330
Fully Diluted Recurring Net Profit	25,073	36,643	37,812	41,021	47,330

Cash Flow					
(Rs mn)	Mar-20A	Mar-21A	Mar-22F	Mar-23F	Mar-24F
EBITDA	70,980	86,390	92,463	98,657	110,149
Cash Flow from Invt. & Assoc.					
Change In Working Capital	30,500	(2,140)	(8,326)	(9,474)	(11,199)
(Incr)/Decr in Total Provisions					
Other Non-Cash (Income)/Expense	(3,690)	(2,630)	7,656	8,869	10,015
Other Operating Cashflow	(3,780)	3,850	(9,780)	(12,451)	(16,333)
Net Interest (Paid)/Received	(14,810)	(20,600)	(14,122)	(13,340)	(13,340)
Tax Paid	8,190	7,250	10,241	11,186	13,126
Cashflow From Operations	87,390	72,120	78,132	83,447	92,419
Capex	(19,350)	(20,650)	(37,060)	(24,000)	(25,000)
Disposals Of FAs/subsidiaries					
Acq. Of Subsidiaries/investments					
Other Investing Cashflow	(7,080)	(360)	35	37	39
Cash Flow From Investing	(26,430)	(21,010)	(37,025)	(23,963)	(24,961)
Debt Raised/(repaid)	(28,700)	(45,010)	(25,000)		
Proceeds From Issue Of Shares	29,870				
Shares Repurchased					
Dividends Paid	(4,570)	(4,580)	(8,669)	(9,512)	(11,169)
Preferred Dividends					
Other Financing Cashflow	(18,350)	(17,540)	(14,122)	(13,340)	(13,340)
Cash Flow From Financing	(21,750)	(67,130)	(47,791)	(22,852)	(24,509)
Total Cash Generated	39,210	(16,020)	(6,684)	36,632	42,949
Free Cashflow To Equity	32,260	6,100	16,107	59,484	67,458
Free Cashflow To Firm	75,770	71,710	55,229	72,824	80,799

SOURCES: INCRED RESEARCH, COMPANY REPORTS



#### BY THE NUMBERS...cont'd

(Rs mn)	Mar-20A	Mar-21A	Mar-22F	Mar-23F	Mar-24F
Total Cash And Equivalents	67,520	48,900	42,216	78,847	121,797
Total Debtors	120,570	130,260	144,750	158,467	176,109
Inventories	78,500	94,220	104,701	114,623	127,383
Total Other Current Assets	27,720	31,670	31,850	32,021	32,240
Total Current Assets	294,310	305,050	323,517	383,958	457,528
Fixed Assets	191,530	191,930	205,275	203,306	200,549
Total Investments	5,580	5,810	5,810	5,810	5,810
Intangible Assets	182,410	176,890	176,890	176,890	176,890
Total Other Non-Current Assets	27,000	24,630	24,981	24,692	24,714
Total Non-current Assets	406,520	399,260	412,956	410,698	407,963
Short-term Debt	12,980	14,140	14,140	14,140	14,140
Current Portion of Long-Term Debt	,	,	,	,	,
Total Creditors	102,330	125,250	139,183	152,372	169,335
Other Current Liabilities	50,260	54,240	57,132	58,278	60,737
Total Current Liabilities	165,570	193,630	210,455	224,790	244,213
Total Long-term Debt	275,000	224,100	199,100	199,100	199,100
Hybrid Debt - Debt Component	,	,	,	,	
Total Other Non-Current Liabilities	6,310	13,780	13,780	13,780	13,780
Total Non-current Liabilities	281,310	237,880	212,880	212,880	212,880
Total Provisions	28,010	27,000	27,018	27,038	27,060
Total Liabilities	474,890	458,510	450,353	464,708	484,152
Shareholders Equity	192,820	208,870	241,201	276,469	317,844
Minority Interests	33,120	36,930	44,919	53,479	63,494
Total Equity	225,940	245,800	286,120	329,948	381,339
Key Ratios					
	Mar-20A	Mar-21A	Mar-22F	Mar-23F	Mar-24F
Revenue Growth	63.8%	8.2%	11.1%	9.5%	11.1%
Operating EBITDA Growth	72.7%	21.7%	7.0%	6.7%	11.6%
Operating EBITDA Margin	19.8%	22.3%	21.5%	21.0%	21.1%
Net Cash Per Share (Rs)	(288.18)	(247.50)	(223.56)	(175.68)	(119.53)
BVPS (Rs)	252.05	273.03	315.30	361.40	415.48
Gross Interest Cover	3.38	3.93	4.87	5.45	6.18
Effective Tax Rate	21.2%	16.2%	20.0%	20.0%	20.0%
Net Dividend Payout Ratio	17.0%	20.1%	22.2%	22.5%	23.0%
Accounts Receivables Days	121.16	118.30	116.72	117.56	116.72
Inventory Days	165.36	165.07	168.86	168.38	167.18
Accounts Payables Days	(195.52)	(217.50)	(224.47)	(223.83)	(222.24)
ROIC (%)	10.7%	13.8%	14.0%	14.6%	16.2%
ROCE (%)	9.8%	12.3%	13.3%	13.3%	13.8%
Return On Average Assets	6.9%	8.7%	8.5%	8.4%	8.7%

SOURCES: INCRED RESEARCH, COMPANY REPORTS



#### DISCLAIMER

This report (including the views and opinions expressed therein, and the information comprised therein) has been prepared for and is distributed by CGS-CIMB, Incred Research Services Private Limited (formerly known as by Earnest Innovation Partners Private Limited (hereinafter referred to as "IRSPL") pursuant to an arrangement between IRSPL and CGS-CIMB. IRSPL is not an affiliate of CGS-CIMB. IRSPL is held 76% by InCred Capital Wealth Portfolio Managers Private Limited and 24% by EIP Holdings Private Limited. IRSPL is registered with SEBI as a Research Analyst vide Registration No. INH000007793. Pursuant to a trademark agreement, IRSPL has adopted "InCred Equities" as its trademark for use in this report.

The term "IRSPL" shall, unless the context otherwise requires, mean IRSPL and its affiliates, subsidiaries and related companies. The term "CGS-CIMB" shall denote, where appropriate, the relevant entity distributing or disseminating the report in the particular jurisdiction referenced below, or, in every other case except as otherwise stated herein, CGS-CIMB Securities International Pte. Ltd. and its affiliates, subsidiaries and related corporations This report is not directed to, or intended for distribution to or use by, any person or entity who is a citizen or resident of or located in any locality, state, country or other jurisdiction where such distribution, publication, availability or use would be contrary to law or regulation and remains subject to the "Restrictions on Distribution" set out below. If your status has changed or the distribution restrictions set out below impact your ability to receive this report please contact your usual CGS-CIMB representative.

By accepting this report, the recipient hereof represents and warrants that he is entitled to receive such report in accordance with the restrictions set forth below and agrees to be bound by the limitations contained herein (including the "Restrictions on Distributions" set out below). Any failure to comply with these limitations may constitute a violation of law and limit our ability to provide reports to you.

This report is being supplied to you strictly on the basis that it will remain confidential. No part of this report may be (i) copied, photocopied, duplicated, stored or reproduced in any form by any means; or (ii) redistributed or passed on, directly or indirectly, to any other person in whole or in part, for any purpose without the prior written consent of IRSPL or CGS-CIMB.

The information contained in this report is prepared from data believed to be correct and reliable at the time of issue of this report.

Under the terms of the agreement between IRSPL and CGS-CIMB, IRSPL is not required to issue regular reports on the subject matter of this report at any frequency and it may cease to do so or change the periodicity of reports at any time. Neither IRSPL nor CGS-CIMB is under any obligation to update this report in the event of a material change to the information contained in this report. Neither IRSPL nor CGS-CIMB has any and will accept any, obligation to (i) check or ensure that the contents of this report remain current, reliable or relevant; (ii) ensure that the content of this report constitutes all the information a prospective investor may require; (iii) ensure the adequacy, accuracy, completeness, reliability or fairness of any views, opinions and information, and accordingly, IRSPL and its affiliates/group companies and/or CGS-CIMB, its affiliates and related persons including China Galaxy International Financial Holdings Limited ("CGIFHL") and CIMB Group Sdn. Bhd. ("CIMBG") and their respective related corporations (and their respective directors, associates, connected persons and/or employees) shall not be liable in any manner whatsoever for any consequences (including but not limited to any direct, indirect or consequential losses, loss of profits and damages) of any reliance thereon or usage thereof. In particular, CGS-CIMB disclaims all responsibility and liability for the views and opinions set out in this report.

Unless otherwise specified, this report is based upon reasonable sources. Such sources will, unless otherwise specified, for market data, be market data and prices available from the main stock exchange or market where the relevant security is listed, or, where appropriate, any other market. Information on the accounts and business of company(ies) will generally be based on published statements of the company(ies), information disseminated by regulatory information services, other publicly available information and information resulting from our research. Whilst every effort is made to ensure that statements of facts made in this report are accurate, all estimates, projections, forecasts, expressions of opinion and other subjective judgments contained in this report are based on assumptions considered to be reasonable as of the date of the document in which they are contained and must not be construed as a representation that the matters referred to therein will occur. Past performance is not a reliable indicator of future performance. The value of investments may go down as well as up and those investing may, depending on the investments in question, lose more than the initial investment. No report shall constitute an offer or an invitation by or on behalf of IRSPL and its affiliates/group companies and/or CGS-CIMB or their respective affiliates (including CGIFHL, CIMBG and their respective related corporations) or IRSPL and its affiliates/group companies, to any person to buy or sell any investments.

By IRSPL producing this report for CGS-CIMB, IRSPL has confirmed to CGS-CIMB that the opinions expressed are based on information it believes to be accurate and complete and obtained through reliable public or other non-confidential sources at the time made. (Information barriers and other arrangements may be established where necessary to prevent conflicts of interests arising. However, the analyst(s) may receive compensation that is based on his/their coverage of company(ies) in the performance of his/their duties or the performance of his/their recommendations. In reviewing this report, an investor should be aware that any or all of the foregoing, among other things, may give rise to real or potential conflicts of interest. Additional information is, subject to the duties of confidentiality, available on request.

The report is not a "prospectus" as defined under Indian Law, including the Companies Act, 2013, and is not, and shall not be, approved by, or filed or registered with, any Indian regulator, including any Registrar of Companies in India, SEBI, any Indian stock exchange, or the Reserve Bank of India. No offer, or invitation to offer, or solicitation of subscription with respect to any such securities listed or proposed to be listed in India is being made, or intended to be made, to the public, or to any member or section of the public in India, through or pursuant to this report

The research analysts, strategists or economists principally responsible for the preparation of this research report are segregated from the other activities of IRSPL. Information barriers and other arrangements have been established, as required, to prevent any conflicts of interests. IRSPL may have issued other reports (based on technical analysis, event specific, short term views etc.) that are inconsistent with and reach different conclusion from the information presented in this report.

Holding of Analysts/Relatives of Analysts, IRSPL and Associates of IRSPL in the covered securities, as on the date of publishing of this report



## **InCred** Equities

	Analyst/ Relative	Entity/ Associates
any financial interests in the company covered in this report (subject company) and nature of such financial interest	NO	NO
actual/beneficial ownership of 1% or more in securities of the subject company at the end of the month immediately preceding the date of publication of the research report or date of the public appearance;	NO	NO
any other material conflict of interest at the time of publication of the research report or at the time of public appearance	NO	NO
received any compensation from the subject company in the past twelve months for investment banking or merchant banking or brokerage services or investment advisory or depository or distribution from the subject company in the last twelve months for products/services other than investment banking or merchant banking or broker- age services or investment advisory or depository or distribution from the subject company in the last twelve months	NO	NO
managed or co-managed public offering of securities for the subject company in the last twelve months	NO	NO
received any compensation or other benefits from the subject company or third party in connection with the research report	NO	NO
served as an officer, director or employee of the subject company	NO	NO
been engaged in market making activity for the subject company	NO	NO

#### Analyst declaration

- The analyst responsible for the production of this report hereby certifies that the views expressed herein accurately and exclusively reflect his
  or her personal views and opinions about any and all of the issuers or securities analysed in this report and were prepared independently and
  autonomously in an unbiased manner.
- No part of the compensation of the analyst(s) was, is, or will be directly or indirectly related to the inclusion of specific recommendations(s) or view(s) in this report or based any specific investment banking transaction.
- The analyst(s) has(have) not had any serious disciplinary action taken against him/her(them).
- The analyst, strategist, or economist does not have any material conflict of interest at the time of publication of this report.
- The analyst(s) has(have) received compensation based upon various factors, including quality, accuracy and value of research, overall firm performance, client feedback and competitive factors.

#### **CGS-CIMB DISCLOSURES**

Country	CGS-CIMB Entity	Regulated by
Hong Kong	CGS-CIMB Securities (Hong Kong) Limited	Securities and Futures Commission Hong Kong
India	CGS-CIMB Securities (India) Private Limited	Securities and Exchange Board of India (SEBI)
Indonesia	PT CGS-CIMB Sekuritas Indonesia	Financial Services Authority of Indonesia
Malaysia	CGS-CIMB Securities Sdn. Bhd.	Securities Commission Malaysia
Singapore	CGS-CIMB Securities (Singapore) Pte. Ltd.	Monetary Authority of Singapore
South Korea	CGS-CIMB Securities (Hong Kong) Limited, Korea Branch	Financial Services Commission and Financial Supervisory Service
Thailand	CGS-CIMB Securities (Thailand) Co. Ltd.	Securities and Exchange Commission Thailand

#### Other Significant Financial Interests:

As of the end of 31st December 2021 immediately preceding the date of this report CGS-CIMB does not:

(i) have a proprietary position in the securities (which may include but not be limited to shares, warrants, call warrants and/or any other derivatives) in the company(ies) covered in this report except for the following:

(a) Nil

- (ii) act as market maker or have assumed an underwriting commitment in securities of the company(ies) covered in this report except for the following:
   (a) Nil
- (iii) perform or seek to perform significant investment banking, advisory, underwriting or placement services for or relating to the company(ies) covered in this report and/or solicit such investment, advisory or other services from the company(ies) covered in this report except for the following:

(a) Nil



CGS-CIMB, its affiliates, related corporations (including CGIFHL, CIMBG and their respective related corporations) and/or their respective directors, associates, connected parties and/or employees and/or IRSPL and/or its affiliates and/or its Directors/employees may own or have positions in securities of the company(ies) covered in this report or any securities related thereto and may from time to time add to or dispose of, or may be materially interested in, any such securities.

CGS-CIMB, its affiliates and related corporations (including CGIFHL, CIMBG and their respective related corporations) and/or IRSPL and/or its affiliates and/or its Directors/employees may do and seek to do business with the company(ies) covered in this research report and may from time to time (a) buy/sell the securities covered in this report, from time to time and/or (b) act as market maker or have assumed an underwriting commitment in securities of such company(ies), and/or (c) may sell them to or buy them from customers on a principal basis and/or (d) may also perform or seek to perform significant investment banking, advisory, underwriting or placement services for or relating to such company(ies) and/or (e) solicit such investment, advisory or other services from any entity mentioned in this report and/or (f) act as a lender/borrower to such company and may earn brokerage or other compensation. However, Analysts are forbidden to acquire, on their own account or hold securities (physical or uncertificated, including derivatives) of companies in respect of which they are compiling and producing financial recommendations or in the result of which they play a key part

This report does not purport to contain all the information that a prospective investor may require. Neither CGS-CIMB nor any of its affiliates (including CGIFHL, CIMBG and their related corporations) make any guarantee, representation or warranty, express or implied, as to the adequacy, accuracy, completeness, reliability or fairness of any such information and opinion contained in this report. Neither CGS-CIMB nor any of its affiliates nor their related persons (including CGIFHL, CIMBG and their related corporations) shall be liable in any manner whatsoever for any consequences (including but not limited to any direct, indirect or consequential losses, loss of profits and damages) of any reliance thereon or usage thereof.

This report is general in nature and has been prepared for information purposes only. It is intended for circulation amongst CGS-CIMB's and its affiliates' (including CGIFHL's, CIMBG's and their respective related corporations') clients generally and does not have regard to the specific investment objectives, financial situation and the particular needs of any specific person who may receive this report. The information and opinions in this report are not and should not be construed or considered as an offer, recommendation or solicitation to buy or sell the subject securities, related investments or other financial instruments or any derivative instrument, or any rights pertaining thereto.

Investors are advised to make their own independent evaluation of the information contained in this report, consider their own individual investment objectives, financial situation and particular needs and consult their own professional and financial advisers as to the legal, business, financial, tax and other aspects before participating in any transaction in respect of the securities of company(ies) covered in this report. The securities of such company(ies) may not be eligible for sale in all jurisdictions or to all categories of investors.

The report is not a "prospectus" as defined under Indian Law, including the Companies Act, 2013, and is not, and shall not be, approved by, or filed or registered with, any Indian regulator, including any Registrar of Companies in India, SEBI, any Indian stock exchange, or the Reserve Bank of India. No offer, or invitation to offer, or solicitation of subscription with respect to any such securities listed or proposed to be listed in India is being made, or intended to be made, to the public, or to any member or section of the public in India, through or pursuant to this report

#### Restrictions on Distributions

Australia: Despite anything in this report to the contrary, this research is prepared for and provided in Australia by CGS-CIMB Securities (Singapore) Pte. Ltd. and CGS-CIMB Securities (Hong Kong) Limited. This research is only available in Australia to persons who are "wholesale clients" (within the meaning of the Corporations Act 2001 (Cth) and is supplied solely for the use of such wholesale clients and shall not be distributed or passed on to any other person. You represent and warrant that if you are in Australia, you are a "wholesale client". This research is of a general nature only and has been prepared without taking into account the objectives, financial situation or needs of the individual recipient. CGS-CIMB Securities (Singapore) Pte. Ltd. and CGS-CIMB Securities (Hong Kong) Limited do not hold, and are not required to hold an Australian financial services license. CGS-CIMB Securities (Singapore) Pte. Ltd. and CGS-CIMB Securities (Hong Kong) Limited rely on "passporting" exemptions for entities appropriately licensed by the Monetary Authority of Singapore (under ASIC Class Order 03/1102) and the Securities and Futures Commission in Hong Kong (under ASIC Class Order 03/1103).

Canada: This report has not been prepared in accordance with the disclosure requirements of Dealer Member Rule 3400 – Research Restrictions and Disclosure Requirements of the Investment Industry Regulatory Organization of Canada. For any research report distributed by CIBC, further disclosures related to CIBC conflicts of interest can be found at https://researchcentral.cibcwm.com.

**China**: For the purpose of this report, the People's Republic of China ("PRC") does not include the Hong Kong Special Administrative Region, the Macau Special Administrative Region or Taiwan. The distributor of this report has not been approved or licensed by the China Securities Regulatory Commission or any other relevant regulatory authority or governmental agency in the PRC. This report contains only marketing information. The distribution of this report is not an offer to buy or sell to any person within or outside PRC or a solicitation to any person within or outside of PRC to buy or sell any instruments described herein. This report is being issued outside the PRC to a limited number of institutional investors and may not be provided to any person other than the original recipient and may not be reproduced or used for any other purpose.

**France**: Only qualified investors within the meaning of French law shall have access to this report. This report shall not be considered as an offer to subscribe to, or used in connection with, any offer for subscription or sale or marketing or direct or indirect distribution of financial instruments and it is not intended as a solicitation for the purchase of any financial instrument.

**Germany**: This report is only directed at persons who are professional investors as defined in sec 31a(2) of the German Securities Trading Act (WpHG). This publication constitutes research of a non-binding nature on the market situation and the investment instruments cited here at the time of the publication of the information.

The current prices/yields in this issue are based upon closing prices from Bloomberg as of the day preceding publication. Please note that neither the German Federal Financial Supervisory Agency (BaFin), nor any other supervisory authority exercises any control over the content of this report.

Hong Kong: This report is prepared for and distributed in Hong Kong by CGS-CIMB Securities (Hong Kong) Limited ("CHK") which is licensed in Hong Kong by the Securities and Futures Commission for Type 1 (dealing in securities) and Type 4 (advising on securities) activities. Any investors wishing to purchase or otherwise deal in the securities covered in this report should contact the Head of Sales at CHK. The views and opinions in this report are our own as of the date hereof and are subject to change. If the Financial Services and Markets Act of the United Kingdom or the rules of the Financial Conduct Authority apply to a recipient, our obligations owed to such recipient therein are unaffected. CHK has no obligation to update its



opinion or the information in this report.

This publication is strictly confidential and is for private circulation only to clients of CHK.

India: This report is prepared by IRSPL for and distributed in India by IRSPL or CGS-CIMB Securities (India) Private Limited ("CGS-CIMB India"), as the case may be. CGS-CIMB India is a subsidiary of CGS-CIMB Securities International Pte. Ltd. which is in turn is a 50:50 joint venture company of CGIFHL and CIMBG. The details of the members of the group of companies of CGS-CIMB can be found at www.cgs-cimb.com, CGIFHL at www.chinastock.com.hk/en/ACG/ContactUs/index.aspx and CIMBG at www.cimb.com/en/who-we-are.html. CGS-CIMB India is registered with the National Stock Exchange of India Limited and BSE Limited as a trading and clearing member ( under the Securities and Exchange Board of India (Stock Brokers and Sub-Brokers) Regulations, 1992. CGS-CIMB India is registered with SEBI (SEBI Registration Number: INZ000209135) as a Research Analyst (INH000000669) pursuant to the SEBI (Research Analysts) Regulations, 2014 ("Regulations").

By IRSPL producing this report for CGS-CIMB, IRSPL has confirmed to CGS-CIMB that the research analysts, strategists or economists principally responsible for the preparation of this report are segregated from the other activities of IRSPL and they have received compensation based upon various factors, including quality, accuracy and value of research, firm profitability or revenues, client feedback and competitive factors. Research analysts', strategists' or economists' compensation is not linked to investment banking or capital markets transactions performed or proposed to be performed by IRSPL, CGS-CIMB India or its affiliates.

This report does not take into account the particular investment objectives, financial situations, or needs of the recipients. It is not intended for and does not deal with prohibitions on investment due to law/jurisdiction issues etc. which may exist for certain persons/entities. Recipients should rely on their own investigations and take their own professional advice before investment.

CGS-CIMB India does not have actual / beneficial ownership of 1% or more securities of the subject company in this report, at the end of the month immediately preceding the date of publication of this report. However, since affiliates of CGS-CIMB India are engaged in the financial services business, they might have in their normal course of business financial interests or actual / beneficial ownership of one per cent or more in various companies including the subject company in this report.

CGS-CIMB India or its associates, may: (a) from time to time, have long or short position in, and buy or sell the securities of the subject company in this report; or (b) be engaged in any other transaction involving such securities and earn brokerage or other compensation or act as a market maker in the financial instruments of the subject company in this report or act as an advisor or lender/borrower to such company or may have any other potential conflict of interests with respect to any recommendation and other related information and opinions.

CGS-CIMB India and associates have not received any compensation for investment banking, merchant banking or brokerage services from the subject company mentioned in the report in the past 12 months.

CGS-CIMB India and associates have not managed or co-managed public offering of securities for the subject company mentioned in the report in the past 12 months.

Indonesia: This report is prepared for and distributed in Indonesia by PT CGS-CIMB Sekuritas Indonesia ("CGS-CIMB Indonesia"). The views and opinions in this report is prepared from data believed to be correct and reliable at the time of issue of this report and are subject to change. CGS-CIMB Indonesia has no obligation to update the opinion or the information in this report. This report is for private circulation only to clients of CGS-CIMB Indonesia. Neither this report nor any copy hereof may be distributed in Indonesia or to any Indonesian citizens wherever they are domiciled or to Indonesian residents except in compliance with applicable Indonesian capital market laws and regulations.

This report is not an offer of securities in Indonesia. The securities referred to in this report have not been registered with the Financial Services Authority (Otoritas Jasa Keuangan) pursuant to relevant capital market laws and regulations, and may not be offered or sold within the territory of the Republic of Indonesia or to Indonesian citizens through a public offering or in circumstances which constitute an offer within the meaning of the Indonesian capital market law and regulations.

**Ireland**: CGS-CIMB is not an investment firm authorised in the Republic of Ireland and no part of this document should be construed as CGS-CIMB acting as, or otherwise claiming or representing to be, an investment firm authorised in the Republic of Ireland.

**Malaysia:** This report is prepared for and distributed in Malaysia by CGS-CIMB Securities Sdn. Bhd. ("CGS-CIMB Malaysia") solely for the benefit of and for the exclusive use of our clients. Recipients of this report are to contact CGS-CIMB Malaysia, at Level 29, Menara Bumiputra-Commerce, No. 11, Jalan Raja Laut, 50350 Kuala Lumpur, Malaysia, in respect of any matters arising from or in connection with this report. CGS-CIMB Malaysia has no obligation to update, revise or reaffirm the opinion or the information in this report after the date of this report.

**New Zealand**: In New Zealand, this report is for distribution only to persons who are wholesale clients pursuant to section 5C of the Financial Advisers Act 2008.

**Singapore:** This report is prepared for and distributed in Singapore by CGS-CIMB Securities (Singapore) Pte Ltd ("CGS-CIMB Singapore"). CGS-CIMB Singapore is a capital markets services licensee under the Securities and Futures Act (Chapter 289). Accordingly, it is exempted from the requirement to hold a financial adviser's licence under the Financial Advisers Act, Cap 110 ("FAA") for advising on investment products, by issuing or promulgating research analyses or reports, whether in electronic, print or other form. CGS-CIMB Singapore is subject to the applicable rules under the FAA unless it is able to avail itself to any prescribed exemptions.

Recipients of this report are to contact CGS-CIMB Singapore, 50 Raffles Place, #16-02 Singapore Land Tower, Singapore in respect of any matters arising from, or in connection with this report. CGS-CIMB Singapore has no obligation to update the opinion or the information in this report. This publication is strictly confidential and is for private circulation only. If you have not been sent this report by CGS-CIMB Singapore directly, you may not rely, use or disclose to anyone else this report or its contents.

If the recipient of this report is not an accredited investor, expert investor or institutional investor, CGS-CIMB Singapore accepts legal responsibility for the contents of the report without any disclaimer limiting or otherwise curtailing such legal responsibility. If the recipient is an accredited investor, expert investor or institutional investor, the recipient is deemed to acknowledge that CGS-CIMB Singapore is exempt from certain requirements under the FAA and its attendant regulations, and as such, is exempt from complying with the following:

(a) Section 25 of the FAA (obligation to disclose product information);

(b) Section 27 of the FAA (duty not to make recommendation with respect to any investment product without having a reasonable basis where you may be reasonably expected to rely on the recommendation);



(c) MAS Notice on Information to Clients and Product Information Disclosure [Notice No. FAA-N03];

(d) MAS Notice on Recommendation on Investment Products [Notice No. FAA-N16];

(e) Section 36 of the FAA (obligation on disclosure of interest in specified products); and

(f) any other laws, regulations, notices, directive, guidelines, circulars and practice notes which relates to the above, to the extent permitted by applicable laws, as may be amended from time to time, and any other laws, regulations, notices, directive, guidelines, circulars, and practice notes as we may notify you from time to time. In addition, the recipient who is an accredited investor, expert investor or institutional investor acknowledges that as CGS-CIMB Singapore is exempt from Section 27 of the FAA, the recipient will also not be able to file a civil claim against CGS-CIMB Singapore for any loss or damage arising from the recipient's reliance on any recommendation made by CGS-CIMB Singapore which would otherwise be a right that is available to the recipient under Section 27 of the FAA.

CGS-CIMB Singapore, its affiliates and related corporations, their directors, associates, connected parties and/or employees may own or have positions in specified products of the company(ies) covered in this report or any specified products related thereto and may from time to time add to or dispose of, or may be materially interested in, any such specified products. Further, CGS-CIMB Singapore, its affiliates and its related corporations do and seek to do business with the company(ies) covered in this report and may from time to time act as market maker or have assumed an underwriting commitment in specified products of such company(ies), may sell them to or buy them from customers on a principal basis and may also perform or seek to perform significant investment banking, advisory, underwriting or placement services for or relating to such company(ies) as well as solicit such investment, advisory or other services from any entity mentioned in this report.

As of CGS-CIMB Singapore does not have a proprietary position in the recommended specified products in this report.

CGS-CIMB Singapore makes a market on the specified products.

CGS-CIMB Singapore does not make a market on other specified products mentioned in the report.

**South Korea:** This report is prepared for and distributed in South Korea by CGS-CIMB Securities (Hong Kong) Limited, Korea Branch ("CGS-CIMB Korea") which is licensed as a cash equity broker, and regulated by the Financial Services Commission and Financial Supervisory Service of Korea. In South Korea, this report is for distribution only to professional investors under Article 9(5) of the Financial Investment Services and Capital Market Act of Korea ("FSCMA").

**Spain**: This document is a research report and it is addressed to institutional investors only. The research report is of a general nature and not personalised and does not constitute investment advice so, as the case may be, the recipient must seek proper advice before adopting any investment decision. This document does not constitute a public offering of securities.

CGS-CIMB is not registered with the Spanish Comision Nacional del Mercado de Valores to provide investment services.

Sweden: This report contains only marketing information and has not been approved by the Swedish Financial Supervisory Authority. The distribution of this report is not an offer to sell to any person in Sweden or a solicitation to any person in Sweden to buy any instruments described herein and may not be forwarded to the public in Sweden.

**Switzerland**: This report has not been prepared in accordance with the recognized self-regulatory minimal standards for research reports of banks issued by the Swiss Bankers' Association (Directives on the Independence of Financial Research).

Thailand: This report is prepared for and distributed in Thailand by CGS-CIMB Securities (Thailand) Co. Ltd. ("CGS-CIMB Thailand") based upon sources believed to be reliable (but their accuracy, completeness or correctness is not guaranteed). The statements or expressions of opinion herein were arrived at after due and careful consideration for use as information for investment. Such opinions are subject to change without notice and CGS-CIMB Thailand has no obligation to update its opinion or the information in this report.

CGS-CIMB Thailand may act or acts as Market Maker, and issuer and offerer of Derivative Warrants and Structured Note which may have the following securities as its underlying securities. Investors should carefully read and study the details of the derivative warrants in the prospectus before making investment decisions.

AAV, ACE, ADVANC, AEONTS, AMATA, AOT, AP, BAM, BANPU, BBL, BCH, BCP, BCPG, BDMS, BEC, BEM, BGRIM, BH, BJC, BTS, CBG, CENTEL, CHG, CK, CKP, COM7, CPALL, CPF, CPN, CRC, DELTA, DOHOME, DTAC, EA, EGCO, ESSO, GLOBAL, GPSC, GULF, GUNKUL, HANA, HMPRO, ICHI, INTUCH, IRPC, IVL, JAS, JMART, JMT, KBANK, KCE, KKP, KTB, KTC, LH, MAJOR, MEGA, MINT, MTC, NRF, OR, ORI, OSP, PLANB, PRM, PSL, PTG, PTL, PTT, PTTEP, PTTGC, QH, RATCH, RBF, RS, SAWAD, SCB, SCC, SCGP, SINGER, SPALI, SPRC, STA, STEC, STGT, SUPER, SYNEX, TASCO, TCAP, THANI, TISCO, TKN, TOP, TQM, TRUE, TTB, TU, TVO, VGI, WHA

#### Corporate Governance Report:

The disclosure of the survey result of the Thai Institute of Directors Association ("IOD") regarding corporate governance is made pursuant to the policy of the Office of the Securities and Exchange Commission. The survey of the IOD is based on the information of a company listed on the Stock Exchange of Thailand and the Market for Alternative Investment disclosed to the public and able to be accessed by a general public investor. The result, therefore, is from the perspective of a third party. It is not an evaluation of operation and is not based on inside information.

The survey result is as of the date appearing in the Corporate Governance Report of Thai Listed Companies. As a result, the survey result may be changed after that date. CGS-CIMB Thailand does not confirm nor certify the accuracy of such survey result.

Score Range:	90 - 100	80 – 89	70 - 79	Below 70	No Survey Result
Description:	Excellent	Very Good	Good	N/A	N/A



United Arab Emirates: The distributor of this report has not been approved or licensed by the UAE Central Bank or any other relevant licensing authorities or governmental agencies in the United Arab Emirates. This report is strictly private and confidential and has not been reviewed by, deposited or registered with UAE Central Bank or any other licensing authority or governmental agencies in the United Arab Emirates. This report is being issued outside the United Arab Emirates to a limited number of institutional investors and must not be provided to any person other than the original recipient and may not be reproduced or used for any other purpose. Further, the information contained in this report is not intended to lead to the sale of investments under any subscription agreement or the conclusion of any other contract of whatsoever nature within the territory of the United Arab Emirates.

**United Kingdom and European Economic Area (EEA)**: In the United Kingdom and European Economic Area, this material is prepared for and being distributed by CGS-CIMB Securities (UK) Limited ("CGS-CIMB UK"). CGS-CIMB UK is authorized and regulated by the Financial Conduct Authority and its registered office is at 27 Knightsbridge, London, SW1X7YB. The material distributed by CGS-CIMB UK has been prepared in accordance with CGS-CIMB's policies for managing conflicts of interest arising as a result of publication and distribution of this material. This material is for distribution only to, and is solely directed at, selected persons on the basis that those persons: (a) are eligible counterparties and professional clients of CGS-CIMB UK; (b) have professional experience in matters relating to investments falling within Article 19(5) of the Financial Services and Markets Act 2000 (Financial Promotion) Order 2005 (as amended, the "Order"), (c) fall within Article 49(2)(a) to (d) ("high net worth companies, unincorporated associations etc") of the Order; (d) are outside the United Kingdom subject to relevant regulation in each jurisdiction, material(all such persons together being referred to as "relevant persons"). This material is directed only at relevant persons and must not be acted on or relied on by persons who are not relevant persons. Any investment or investment activity to which this material relates is available only to relevant persons and will be engaged in only with relevant persons.

This material is categorised as non-independent for the purposes of CGS-CIMB UK and therefore does not provide an impartial or objective assessment of the subject matter and does not constitute independent research. Consequently, this material has not been prepared in accordance with legal requirements designed to promote the independence of research and will not be subject to any prohibition on dealing ahead of the dissemination of research. Therefore, this material is considered a marketing communication.

**United States**: This report is prepared for and distributed in the United States of America by CGS-CIMB Securities (USA) Inc, a U.S. registered brokerdealer and an affiliate of CGS-CIMB Securities Sdn. Bhd., CGS-CIMB Securities (Singapore) Pte Ltd, PT CGS-CIMB Sekuritas Indonesia, CGS-CIMB Securities (Thailand) Co. Ltd, CGS-CIMB Securities (Hong Kong) Limited and CGS-CIMB Securities (India) Private Limited, and is distributed solely to persons who qualify as "U.S. Institutional Investors" as defined in Rule 15a-6 under the Securities and Exchange Act of 1934. This communication is only for Institutional Investors whose ordinary business activities involve investing in shares, bonds, and associated securities and/or derivative securities and who have professional experience in such investments. Any person who is not a U.S. Institutional Investor or Major Institutional Investor must not rely on this communication. The delivery of this report to any person in the United States of America is not a recommendation to effect any transactions in the securities discussed herein, or an endorsement of any opinion expressed herein. CGS-CIMB Securities (USA) Inc, is a FINRA/SIPC member and takes responsibility for the content of this report. For further information or to place an order in any of the above-mentioned securities please contact a registered representative of CGS-CIMB Securities (USA) Inc.

CGS-CIMB Securities (USA) Inc. has managed or co-managed a public offering of securities in the past 12 months.

CGS-CIMB Securities (USA) Inc. has not managed or co-managed a public offering of any of the securities mentioned in the past 12 months.

CGS-CIMB Securities (USA) Inc. has received compensation for investment banking services in the past 12 months.

CGS-CIMB Securities (USA) Inc. has not received compensation for investment banking services from any of the company mentioned in the past 12 months.

CGS-CIMB Securities (USA) Inc. expects to receive or intend to seek compensation for investment banking services within the next 3 months.

CGS-CIMB Securities (USA) Inc. neither expects to receive nor intends to seek compensation for investment banking services from any of the company mentioned within the next 3 months.

As of the end of the month immediately preceding the date of publication of this report, CGS-CIMB Securities (USA) Inc. beneficially owns 1% or more of any class of common equity securities.

**United States Third-Party Disclaimer**: If this report is distributed in the United States of America by Raymond James & Associates, Inc ("RJA"), this report is third-party research prepared for and distributed in the United States of America by RJA pursuant to an arrangement between RJA and CGS-CIMB Securities International Pte. Ltd. ("CGS-CIMB"). CGS-CIMB is not an affiliate of RJA. This report is distributed solely to persons who qualify as "U.S. Institutional Investors" or as "Major U.S. Institutional Investors" as defined in Rule 15a-6 under the Securities and Exchange Act of 1934, as amended. This communication is only for U.S. Institutional Investors or Major U.S. Institutional Investors whose ordinary business activities involve investing in shares, bonds, and associated securities and/or derivative securities and who have professional experience in such investments. Any person who is not a U.S. Institutional Investor or Major U.S. Institutional Investor must not rely on this communication. The delivery of this report to any person in the U.S. is not a recommendation to effect any transactions in the securities discussed herein, or an endorsement of any opinion expressed herein. If you are receiving this report in the U.S from RJA, a FINRA/SIPC member, it takes responsibility for the content of this report. For further information or to place an order in any of the above-mentioned securities please contact a registered representative of CGS-CIMB Securities (USA) Inc. or RJA. <a href="https://raymondjames.com/InternationalEquityDisclosures">https://raymondjames.com/InternationalEquityDisclosures</a>

**Other jurisdictions:** In any other jurisdictions, except if otherwise restricted by laws or regulations, this report is only for distribution to professional, institutional, or sophisticated investors as defined in the laws and regulations of such jurisdictions.



Corporate Governance Report of Thai Listed Companies (CGR). CG Rating by the Thai Institute of Directors Association (Thai IOD) in 2021, Anti-Corruption 2021

ADVANC - Excellent, Certified, AMATA - Excellent, Certified, ANAN - Excellent, n/a, AOT - Excellent, n/a, AP - Excellent, Certified, ASP - Excellent, n/a, AWC - Excellent, Declared, AU - Good, n/a, BAM - Very Good, Certified, BAY - Excellent, Certified, BBL - Excellent, Certified, BCH - Very Good, Certified, BCP - Excellent, Certified, BCPG - Excellent, Certified, BDMS - Excellent, n/a, BEAUTY - Good, n/a, BEM - Excellent, n/a BH -Good, n/a, BJC - Very Good, n/a, BLA - Very Good, Certified, BTS - Excellent, Certified, CBG - Very Good, n/a, CCET - n/a, n/a, CENTEL -Excellent, Certified, CHAYO - Very Good, n/a, CHG - Very Good, n/a, CK - Excellent, n/a, COM7 - Excellent, Certified, CPALL - Excellent, Certified, CPF - Excellent, Certified, CPN - Excellent, Certified, CPNREIT - n/a, n/a, CRC - Excellent, Declared, DELTA - Excellent, Certified, DDD - Excellent, n/a, DIF - n/a, n/a, DOHOME - Very Good, Declared, DREIT - n/a, n/a, DTAC - Excellent, Certified, ECL - Excellent, Certified, EGCO - Excellent, Certified, EPG - Excellent, Certified, ERW - Very Good, Certified, GFPT - Excellent, Certified, GGC - Excellent, Certified, GLOBAL - Excellent, n/a, HANA - Excellent, Certified, HMPRO - Excellent, Certified, HUMAN - Good, n/a, ICHI - Excellent, Certified, III - Excellent, Declared, INTUCH -Excellent, Certified, IRPC - Excellent, Certified, ITD - Very Good, n/a, IVL - Excellent, Certified, JASIF - n/a, n/a, JKN - n/a, Certified, JMT - Very Good, n/a, KBANK - Excellent, Certified, KCE - Excellent, Certified, KEX - Very Good, Declared, KKP - Excellent, Certified, KSL - Excellent, Certified, KTB - Excellent, Certified, KTC - Excellent, Certified, LH - Excellent, n/a, LPN - Excellent, Certified, M - Very Good, Certified, MAKRO - Excellent, Certified, MC - Excellent, Certified, MEGA - Very Good, n/a, MINT - Excellent, Certified, MTC - Excellent, Certified, NETBAY - Very Good, n/a, NRF - Very Good, Declared, OR - Excellent, n/a, ORI - Excellent, Certified, OSP - Excellent, n/a, PLANB - Excellent, Certified, PRINC - Very Good, Certified, PR9 - Excellent, Declared, PSH - Excellent, Certified, PTT - Excellent, Certified, PTTEP - Excellent, n/a, PTTGC - Excellent, Certified, QH - Excellent, Certified, RAM - n/a, n/a, RBF - Very Good, n/a, RS - Excellent, Declared, RSP - Good, n/a, S - Excellent, n/a, SAK - Very Good, Declared, SAPPE - Very Good, Certified, SAWAD - Very Good, n/a, SCB - Excellent, Certified, SCC - Excellent, Certified, SCGP - Excellent, Declared, SECURE - n/a, n/a, SHR - Excellent, n/a, SIRI - Excellent, Certified, SPA - Very Good, n/a, SPALI - Excellent, Certified, SPRC - Excellent, Certified, SSP - Good, Certified, STEC - Excellent, n/a, SVI - Excellent, Certified, SYNEX - Very Good, Certified, TCAP - Excellent, Certified, THANI - Excellent, Certified, TIDLOR - n/a, Certified TISCO - Excellent, Certified, TKN - Very Good, n/a, TOP - Excellent, Certified, TRUE - Excellent, Certified, TTB - Excellent, Certified, TU - Excellent, Certified, TVO - Excellent, Certified, VGI - Excellent, Certified, WHA - Excellent, Certified, WHART - n/a, n/a, WICE - Excellent, Certified, WORK - Good, n/a.

- CG Score 2021 from Thai Institute of Directors Association (IOD)

- Companies participating in Thailand's Private Sector Collective Áction Coalition Against Corruption programme (Thai CAC) under Thai Institute of Directors (as of August 5, 2021) are categorised into: companies that have declared their intention to join CAC, and companies certified by CAC.

Recommendation Framework	
Stock Ratings	Definition:
Add	The stock's total return is expected to exceed 10% over the next 12 months.
Hold	The stock's total return is expected to be between 0% and positive 10% over the next 12 months.
Reduce	The stock's total return is expected to fall below 0% or more over the next 12 months.
The total expected return of a stock is defined as the sum of the: (i) percentage difference between the target price and the current price and (ii) the forward net dividend yields of the stock. Stock price targets have an investment horizon of 12 months.	
Sector Ratings	Definition:
Overweight	An Overweight rating means stocks in the sector have, on a market cap-weighted basis, a positive absolute recommendation.
Neutral	A Neutral rating means stocks in the sector have, on a market cap-weighted basis, a neutral absolute recommendation.
Underweight	An Underweight rating means stocks in the sector have, on a market cap-weighted basis, a negative absolute recommendation.
Country Ratings	Definition:
Overweight	An Overweight rating means investors should be positioned with an above-market weight in this country relative to benchmark.
Neutral	A Neutral rating means investors should be positioned with a neutral weight in this country relative to benchmark.
Underweight	An Underweight rating means investors should be positioned with a below-market weight in this country relative to benchmark.